
AS FILED WITH THE COUNTY CLERK ON AUGUST 13, 2021

This budget will raise more revenue from property taxes than last year's budget by \$832,286 which is a 3.959% percent increase from last year's budget. The property tax revenue raised from new property added to the tax roll this year is \$444,815.

Proposed							
Tax Rate Year	2021		2020	2019			
Budget Year	2022		2021	2020			
General Fund Tax Rate	0.5780		0.5535	0.5230			
Debt Tax Rate	0.0321		0.0337	0.0342			
Total Tax Rate	0.6101		0.5872	0.5572			
Effective Tax Rate				0.4799			
NNR Tax Rate	0.5851		0.5483				
NNR M&O Tax Rate	0.5559		0.6284				
Effective M&O Rate				0.5971			
Maximum M&O Rate				0.6448			
VA M&O Rate	0.6961		0.6786				
Maximum VA Tax Rate	0.7282		0.7123				
Sales Tax Adj. Rate							
(1/2%)	0.1140		0.1031	0.1218			
Rollback Tax Rate				0.5572			
Unused Increment Rate	0.0220						
Voter-Approval Tax Rate	0.6362		0.6092				
Total Debt Payable	\$ 2,185,000	\$	3,255,000	\$ 4,290,000			

CALHOUN COUNTY

TEXAS



FIVE YEAR BUDGET PLAN

2022 BUDGET

CALHOUN COUNTY, TEXAS FIVE YEAR BUDGET PLAN

GENERAL FUND

2022

	2022	2023	2024	2023	2020
<u>REVENUES</u>					
PROPERTY TAXES	\$20,974,000	\$22,769,556	\$23,786,536	\$24,994,924	\$26,397,518
SALES TAXES	\$3,500,000	\$3,500,000	\$3,500,000	\$3,500,000	\$3,500,000
OTHER TAXES	\$45,000	\$45,000	\$45,000	\$45,000	\$45,000
LICENSES AND PERMITS	\$11,510	\$11,510	\$11,510	\$11,510	\$11,510
INTERGOVERNMENTAL	\$167,502	\$167,502	\$167,502	\$167,502	\$167,502
FEES FOR SERVICES	\$1,510,534	\$1,510,534	\$1,510,534	\$1,510,534	\$1,510,534
FINES AND FORFEITURES	\$168,600	\$168,600	\$168,600	\$168,600	\$168,600
INTEREST OTHER PEYENNESS	\$300,000	\$300,000	\$300,000	\$300,000	\$300,000
OTHER REVENUES TRANSFERS IN	\$482,222 \$600,002	\$482,222 \$600,000	\$482,222 \$600,000	\$482,222 \$600,000	\$482,222 \$600,000
TOTAL REVENUES	\$27,759,370	\$29,554,924	\$30,571,904	\$31,780,292	\$33,182,886
TOTAL REVENUES	\$27,759,370	\$29,554,924	\$30,571,904	\$31,780,292	\$33,182,886
EXPENDITURES			1		-
SALARIES	\$13,177,655	\$13,836,538	\$14,528,365	\$15,254,783	\$16,017,522
BENEFITS	\$4,967,212	\$5.215.573	\$5,476,351	\$5,750,169	\$6,037,677
SUPPLIES	\$1,983,206	\$2,082,366	\$2,186,485	\$2,295,809	\$2,410,599
SERVICES	\$5,707,567	\$5,992,945	\$6,292,593	\$6,607,222	\$6,937,583
CAPITAL OUTLAY	\$2,353,163	\$2,470,821	\$2,594,362	\$2,724,080	\$2,860,284
TRANSFERS OUT	\$690,003	\$700,000	\$700,000	\$700,000	\$700,000
TOTAL EXPENDITURES	\$28,878,806	\$30,298,243	\$31,778,155	\$33,332,063	\$34,963,666
EXCESS (DEFICIENCY) OF					
REVENUES OVER EXPENDITURES	(\$1,119,436)	(\$743,319)	(\$1,206,251)	(\$1,551,771)	(\$1,780,780)
		*** *** ***			^
ESTIMATED BEGINNING CASH	\$20,000,000	\$18,880,564	\$18,137,245	\$16,930,994	\$15,379,222
ESTIMATED ENDING CASH	\$18,880,564	\$18,137,245	\$16,930,994	\$15,379,222	\$13,598,442
ESTIMATED ENDING CASH	\$10,000,304	\$10,137,243	\$10,930,994	\$10,379,222	\$13,390,442
RECOMMENDED FUND BALANCE=25%	\$7,219,702	\$7,574,561	\$7,944,539	\$8,333,016	\$8,740,917
TAX RATE REQUIRED TO MAINTAIN RECOMMEND FUND BALANCE	\$0.2600	\$0.3391	\$0.4091	\$0.4936	\$0.5895
GENERAL FUND TAX RATE (ACTUAL 2022; ESTIMATED 2023-2026)	\$0.5780	\$0.6250	\$0.6500	\$0.6800	\$0.7150
	\$0.07.00	\$0.0200	Ţ0.0000	\$0.0000	30.1.100
·					

DEBT SERVICE

EXPENDITURES

GENERAL OBLIGATION REFUNDING BONDS-SERIES 2010 (ACTUAL \$4,985,000) GENERAL OBLIGATION REFUNDING BONDS-SERIES 2012 (ACTUAL \$5,480,000) AMOUNT TO BE PAID FROM ESTIMATED BEGINNING CASH BALANCE ANTICIPATED NEW DEBT

TOTAL EXPENDITURES
DEBT SERVICE TAX-CURRENT DEBT
DEBT SERVICE TAX-NEW DEBT
TOTAL DEBT SERVICE TAX

TOTAL TAX RATE

 ${\it ASSUMPTIONS:}$


ASSESSED VALUATION (ACTUAL 2022; ESTIMATED 2023-2026)

L	2022	2023	2024	2025	2026
	\$518,200	\$514,800	\$515,800	\$515,800	\$0
	\$673,650	\$109,150	\$0	\$0	\$0
	(\$52,000)	\$0	\$0	\$0	\$0
	\$0	\$0	\$0	\$0	\$0
I	\$1,139,850	\$623,950	\$515,800	\$515,800	\$0
ı	\$0.0321	\$0.0173	\$0.0143	\$0.0142	\$0.0000
L	\$0.0000	\$0.0000	\$0.0000	\$0.0000	\$0.0000
	\$0.0321	\$0.0173	\$0.0143	\$0.0142	\$0.0000
- 1	¢0 6404	¢0 6422	¢0 6642	¢0 6043	¢0.7450

\$3,582,018,894 \$3,599,928,988 \$3,617,928,633 \$3,636,018,276 \$3,654,198,368

CALHOUN COUNTY

TEXAS



TAX RATE AND BUDGET SUMMARIES

2022 BUDGET

CALHOUN COUNTY, TEXAS

CALCULATION OF NO-NEW-REVENUE AND VOTER-APPROVAL 2021 TAX RATE

LAST YEAR'S TAX RATE:

VOTER-APPROVAL RATE

LAST YEAR'S TOTAL TAXES
LAST YEAR'S TAX BASE
LAST YEAR'S TOTAL TAX RATE

THIS YEAR'S NO-NEW-REVENUE TAX RATE:

LAST YEAR'S ADJUSTED TAXES
THIS YEAR'S ADJUSTED TAX BASE
THIS YEAR'S NO-NEW-REVENUE TAX RATE

THIS YEAR'S VOTER-APPROVAL TAX RATE:

LAST YEAR'S ADJUSTED OPERATING TAXES
THIS YEAR'S ADJUSTED TAX BASE
THIS YEAR'S NO-NEW-REVENUE M&O RATE
THIS YEAR'S VOTER-APPROVAL M&O RATE
THIS YEAR'S DEBT RATE
THIS YEAR'S MAXIMUM VOTER-APPROVAL M&O RATE
SALES TAX ADJUSTEMENT RATE
VOTER-APPROVAL RATE
UNUSED INCREMENT RATE
RATE FOR INDIGENT HEALTH CARE

THIS YEAR LAST YEAR

\$21,022,794	\$18,895,394
\$3,577,441,349	\$3,387,512,511
\$0.5872	\$0.5572
\$20,963,100	\$18,830,146
\$3,582,212,770	\$3,434,015,750
\$0.5851	\$0.5483
\$19,801,137	\$17,716,690
\$3,582,212,770	\$3,434,015,750
\$0.5559	\$0.6284
\$0.6961	\$0.6786
\$0.0321	\$0.0337
\$0.7282	\$0.7123
\$0.1140	\$0.1031
\$0.6142	\$0.6092
\$0.0220	\$0.0000
\$0.0000	\$0.0000
\$0.6362	\$0.6092

CALCULATION OF TAXES TO BE COLLECTED FOR 2022 BUDGET:

TYPE	TOTAL APPRAISED VALUE	TAX RATE	TOTAL TAXES	EST. COLL. %	BUDGETED REVENUE
GENERAL FUND DEBT SERVICE	3,655,121,320	\$0.5780	21,126,531	98.0000%	\$20,704,000
GO-REFUNDING-2010	3,655,121,320	\$0.0140	513,318	96.8600%	\$497,200
GO-REFUNDING-2012	3,655,121,320	\$0.0181	663,483	96.8600%	\$642,650
TOTAL DEBT SERVICE		\$0.0321	1,176,802		\$1,139,850
TOTAL		\$0.6101	22,303,333		\$21,843,850

CALHOUN COUNTY, TEXAS 2022 BUDGET ALL FUNDS SUMMARY

- -	GENERAL FUND	SPECIAL REVENUE FUNDS	DEBT SERVICE FUNDS	CAPITAL PROJECT FUNDS	MEMORIAL MEDICAL CENTER	JUVENILE PROBATION	TOTAL
REVENUES:							
PROPERTY TAXES	\$20,974,000	\$200,000	\$1,139,930	\$0	\$0	\$0	\$22,313,930
SALES TAXES	\$3,500,000	\$0	\$0	\$0	\$0	\$0	\$3,500,000
OTHER TAXES	\$45,000	\$17,640	\$40	\$0	\$0	\$0	\$62,680
LICENSES AND PERMITS	\$11,510	\$265,000	\$0	\$0	, \$0	\$0	\$276,510
INTERGOVERNMENTAL	\$167,502	\$515,001	\$0	\$0	\$0	\$289,539	\$972,042
FEES	\$1,510,534	\$123,745	\$0	\$0	\$0	\$1,000	\$1,635,279
FINES AND FORFEITURES	\$168,600	\$37,602	\$0	\$0	\$0	\$0	\$206,202
INTEREST	\$300,000	\$36,974	\$3,800	\$0	\$0	\$150	\$340,924
OTHER REVENUES	\$482,222	\$19,204	\$0	\$3,000,000	\$105,187,090	\$306,831	\$108,995,347
TOTAL REVENUES	\$27,159,368	\$1,215,166	\$1,143,770	\$3,000,000	\$105,187,090	\$597,520	\$138,302,914
-							
EXPENDITURES:							
SALARIES	\$13,177,655	\$9,715	\$0	\$0	\$12,738,127	\$216,718	\$26,142,215
BENEFITS	\$4,967,212	\$2,760	\$0	\$0	\$4,754,635	\$80,008	\$9,804,615
SUPPLIES	\$1,983,206	\$27,041	\$0	\$0	\$3,374,970	\$7,600	\$5,392,817
SERVICES	\$5,707,567	\$261,799	\$1,191,850	\$370,000	\$80,199,359	\$220,589	\$87,951,164
CAPITAL OUTLAY	\$2,353,163	\$188,084	\$0	\$2,630,000	\$1,253,000	\$1	\$6,424,248
TOTAL EXPENDITURES	\$28,188,803	\$489,399	\$1,191,850	\$3,000,000	\$102,320,091	\$524,916	\$135,715,059
EXCESS (DEFICIENCY) OF REVENUES OVER (UNDER) EXPENDITURES	(\$1,029,435)	\$725,767	(\$48,080)	\$0	\$2,866,999	\$72,604	\$2,587,855
OTHER FINANCING SOURCES							
(USES):							
TRANSERS IN	\$600,002	\$40,001	\$0	\$0	\$0	\$0	\$640,003
TRANSFERS OUT	(\$690,003)	(\$600,001)	\$0	\$0	\$0	\$0	(\$1,290,004)
TOTAL OTHER FINANCING SOURCES (USES)	(\$90,001)	(\$560,000)	\$0	\$0	\$0	\$0	(\$650,001)
_	(+//	(+//	**	7.5	7.7	7.	(+//
ESTIMATED CHANGE IN CASH BALANCE	(\$1,119,436)	\$165,767	(\$48,080)	\$0	\$2,866,999	\$72,604	\$1,937,854
ESTIMATED BEGINNING CASH BALANCE	\$20,000,000	\$4,996,820	\$52,000	\$0	\$736,250	\$130,000	\$25,915,070
ESTIMATED ENDING CASH BALANCE	\$18,880,564	\$5,162,587	\$3,920	\$0	\$3,603,249	\$202,604	\$27,852,924

BUDGET SUMMARY-GENERAL FUND

DEPARTMENT NAME AND NUMBER		2020 ACTUAL	2021 ACTUAL	2021 BUDGET	2022 BUDGET	DIFFERENCE
REVENUE	1	(\$25,727,237.03)	(\$21,916,375.43)	(\$44,081,934.00)	(\$47,158,368.00)	(\$3,076,434.00)
ADULT PROBATION	730	\$6,770.73	\$4,000.00	\$7,100.00	\$7,100.00	\$0.00
AID TO AGING	770	\$35,000.00	\$35,000.00	\$50,000.00	\$50,000.00	\$0.00
AMBULANCE OPERATIONS-GENERAL	290	\$26,866.36	\$7,414.86	\$40,328.00	\$40,328.00	\$0.00
AMBULANCE OPERATIONS-MAGNOLIA BEACH	300	\$2,288.10	\$810.67	\$14,500.00	\$14,500.00	\$0.00
AMBULANCE OPERATIONS-PORT O'CONNOR	330	\$0.00	\$363.95	\$2,500.00	\$2,500.00	\$0.00
AMBULANCE OPERATIONS-SEADRIFT	340	\$1,075.41	\$251.99	\$2,500.00	\$2,500.00	\$0.00
BUILDING MAINTENANCE	170	\$1,060,170.27	\$308,175.22	\$1,124,442.00	\$1,998,297.00	\$873,855.00
COMMISSIONERS COURT	230	\$435,728.02	\$235,409.90	\$559,487.00	\$739,825.00	\$180,338.00
CONSTABLE-PRECINCT #1	580	\$28,691.19	\$11,650.71	\$34,782.00	\$35,612.00	\$830.00
CONSTABLE-PRECINCT #2	590	\$29,406.19	\$12,027.86	\$32,738.00	\$35,612.00	\$2,874.00
CONSTABLE-PRECINCT #3	600	\$35,266.90	\$11,334.02	\$31,511.00	\$35,612.00	\$4,101.00
CONSTABLE-PRECINCT #4	610	\$28,691.19	\$14,934.75	\$36,731.00	\$35,612.00	(\$1,119.00)
CONSTABLE-PRECINCT #5	620	\$31,412.00	\$11,334.02	\$33,431.00	\$35,612.00	\$2,181.00
CONTINGENCIES	240	\$601.56	(\$2.19)	\$241,774.00	\$258,001.00	\$16,227.00
COUNTY AUDITOR	190	\$447,515.63	\$164,477.03	\$454,902.00	\$472,635.00	\$17,733.00
COUNTY CLERK	250	\$399,370.22	\$149,387.19	\$433,466.00	\$447,341.00	\$13,875.00
COUNTY COURT	400	\$1,389.00	\$0.00	\$15,750.00	\$15,750.00	\$0.00
COUNTY COURT-AT-LAW	410	\$391,897.91	\$155,092.39	\$471,586.00	\$480,291.00	\$8,705.00
COUNTY JUDGE	260	\$170,171.38	\$65,278.22	\$203,127.00	\$209,432.00	\$6,305.00
COUNTY TAX COLLECTOR	200	\$338,985.39	\$118,077.52	\$338,279.00	\$348,188.00	\$9,909.00
COUNTY TREASURER	210	\$279,998.33	\$109,060.54	\$290,458.00	\$301,978.00	\$11,520.00
DEBT SERVICE	160	\$174,314.74	\$0.00	\$78,017.00	\$78,116.00	\$99.00
DISTRICT ATTORNEY	510	\$875,752.02	\$318,469.76	\$942,788.00	\$972,924.00	\$30,136.00
DISTRICT CLERK	420	\$406,711.49	\$145,881.13	\$423,725.00	\$435,255.00	\$11,530.00
DISTRICT COURT	430	\$194,016.84	\$123,907.19	\$249,967.00	\$250,343.00	\$376.00
ELECTIONS	270	\$261,461.20	\$78,900.10	\$308,372.00	\$316,872.00	\$8,500.00
EMERGENCY MANAGEMENT	630	\$143,092.78	\$54,508.67	\$163,418.00	\$168,091.00	\$4,673.00
EMERGENCY MEDICAL SERVICES	345	\$3,508,135.63	\$1,332,403.12	\$3,713,300.00	\$3,882,507.00	\$169,207.00
EXTENSION SERVICE	110	\$213,538.51	\$70,218.82	\$235,332.00	\$242,151.00	\$6,819.00
FIRE PROTECTION-MAGNOLIA BEACH	640	\$17,506.17	\$2,695.12	\$10,000.00	\$10,000.00	\$0.00
FIRE PROTECTION-OLIVIA/PORT ALTO	650	\$7,177.92	\$892.57	\$10,000.00	\$10,000.00	\$0.00
FIRE PROTECTION-POINT COMFORT	660	\$9,590.76	\$29.00	\$10,000.00	\$10,000.00	\$0.00

Tuesday, August 10, 2021 Page 1 of 3

BUDGET SUMMARY-GENERAL FUND

DEPARTMENT NAME AND NUM	MBER	2020 ACTUAL	2021 ACTUAL	2021 BUDGET	2022 BUDGET	DIFFERENCE
FIRE PROTECTION-PORT LAVACA	670	\$200,671.51	\$214,091.77	\$221,452.00	\$206,714.00	(\$14,738.00)
FIRE PROTECTION-PORT O'CONNOR	680	\$9,797.38	\$642.00	\$10,000.00	\$10,000.00	\$0.00
FIRE PROTECTION-SEADRIFT	690	\$7,077.07	\$3,541.94	\$10,000.00	\$10,000.00	\$0.00
FIRE PROTECTION-SIX MILE	695	\$9,899.47	\$1,491.03	\$10,000.00	\$10,000.00	\$0.00
FLOOD PLAIN ADMINISTRATION	710	\$1,960.38	\$109.47	\$6,246.00	\$6,246.00	\$0.00
HEALTH DEPARTMENT	350	\$80,499.96	\$33,541.65	\$80,500.00	\$80,500.00	\$0.00
HIGHWAY PATROL	720	\$19,533.03	\$647.46	\$25,928.00	\$20,000.00	(\$5,928.00)
HISTORICAL COMMISSION	130	\$5,900.00	\$0.00	\$5,902.00	\$5,902.00	\$0.00
HUMAN RESOURCES	265	\$14,349.48	\$4,394.90	\$34,041.00	\$109,870.00	\$75,829.00
INDIGENT HEALTH CARE	360	\$54,087.04	\$34,815.71	\$73,032.00	\$73,032.00	\$0.00
INFORMATION TECHNOLOGY	275	\$291,486.34	\$91,647.23	\$308,177.00	\$316,274.00	\$8,097.00
JAIL OPERATIONS	180	\$2,512,256.98	\$982,527.34	\$2,719,698.00	\$2,875,818.00	\$156,120.00
JUSTICE OF PEACE-GENERAL	440	\$88.00	\$0.00	\$2,951.00	\$2,951.00	\$0.00
JUSTICE OF PEACE-PRECINCT #1	450	\$142,391.83	\$49,351.32	\$155,970.00	\$160,227.00	\$4,257.00
JUSTICE OF PEACE-PRECINCT #2	460	\$154,388.37	\$62,364.81	\$161,891.00	\$166,147.00	\$4,256.00
JUSTICE OF PEACE-PRECINCT #3	470	\$154,270.86	\$57,450.16	\$153,813.00	\$157,902.00	\$4,089.00
JUSTICE OF PEACE-PRECINCT #4	480	\$89,900.17	\$41,118.52	\$108,617.00	\$114,741.00	\$6,124.00
JUSTICE OF PEACE-PRECINCT #5	490	\$88,165.56	\$44,681.17	\$114,169.00	\$116,772.00	\$2,603.00
JUVENILE COURT	500	\$125,304.97	\$35,101.48	\$152,575.00	\$167,740.00	\$15,165.00
JUVENILE PROBATION	740	\$306,831.00	\$306,831.00	\$306,831.00	\$306,831.00	\$0.00
LIBRARY	140	\$573,894.78	\$194,154.75	\$641,170.00	\$1,056,203.00	\$415,033.00
MISCELLANEOUS	280	\$778,443.10	\$202,781.96	\$939,510.00	\$939,510.00	\$0.00
MUSEUM	150	\$84,273.22	\$31,175.00	\$103,827.00	\$105,908.00	\$2,081.00
NUISANCE ORDINANCE ENFORCEMENT	725	\$93,895.94	\$32,927.04	\$90,954.00	\$93,856.00	\$2,902.00
OTHER FINANCING	520	(\$538,390.28)	(\$61,500.00)	(\$62,501.00)	(\$1,001.00)	\$61,500.00
PARKS AND RECREATION	530	\$0.00	\$0.00	\$5,004.00	\$5,004.00	\$0.00
ROAD AND BRIDGE-PRECINCT #1	540	\$1,309,395.16	\$286,599.79	\$1,075,607.00	\$1,097,742.00	\$22,135.00
ROAD AND BRIDGE-PRECINCT #2	550	\$956,947.85	\$294,274.40	\$966,134.00	\$987,800.00	\$21,666.00
ROAD AND BRIDGE-PRECINCT #3	560	\$895,626.85	\$221,138.13	\$847,477.00	\$916,874.00	\$69,397.00
ROAD AND BRIDGE-PRECINCT #4	570	\$2,221,186.62	\$550,378.25	\$2,165,790.00	\$2,197,380.00	\$31,590.00
SHERIFF	760	\$3,235,501.98	\$1,115,481.99	\$3,309,438.00	\$3,435,775.00	\$126,337.00
SOIL AND WATER CONSERVATION	120	\$7,750.00	\$7,750.00	\$7,750.00	\$7,750.00	\$0.00
TAX APPRAISAL DISTRICT	220	\$319,993.76	\$185,662.98	\$371,327.00	\$371,327.00	\$0.00

Tuesday, August 10, 2021 Page 2 of 3

BUDGET SUMMARY-GENERAL FUND

DEPARTMENT NAME AND	NUMBER	2020 ACTUAL	2021 ACTUAL	2021 BUDGET	2022 BUDGET	DIFFERENCE
TRANSFERS	800	\$2,648,997.15	(\$509,285.16)	\$112,181.00	\$90,002.00	(\$22,179.00)
VETERANS SERVICES	790	\$18,104.02	\$7,004.81	\$21,754.00	\$23,218.00	\$1,464.00
WASTE MANAGEMENT	380	\$71,895.00	\$24,149.56	\$138,376.00	\$89,804.00	(\$48,572.00)
Grand Total		\$781,731.36	(\$13,827,348.84)	(\$18,122,032.00)	(\$18,880,564.00)	(\$758,532.00)

Tuesday, August 10, 2021 Page 3 of 3

DEPARTMENT OR FUND NAME	DEPT OR FUND NO	PAGE NO
REVENUE	1	1-4
6MILE PIER/BOAT RAMP INSUR/MAINT (ALCOA)	2870	177-179
ADULT PROBATION	730	5
AID TO AGING	770	6
AIRPORT FUND	2610	85-87
AMBULANCE OPERATIONS-GENERAL	290	7
AMBULANCE OPERATIONS-MAGNOLIA BEACH	300	8
AMBULANCE OPERATIONS-PORT O'CONNOR	330	9
AMBULANCE OPERATIONS-SEADRIFT	340	10
APPELLATE JUDICIAL SYSTEM FUND	2620	88-90
BUILDING MAINTENANCE	170	11-12
CAP PROJ-HURRICANE HARVEY DR-4332 FEMA	5255	210-211
CAP.PROJAIRPORT RUNWAY IMPROVEMENTS	5172	202-203
CAP.PROJCDBG-DR INFRASTRUCTURE	5111	189-191
CAPITAL IMPROVEMENT PROJECTS	5260	212-213
CAPITAL PROJECT-ELECTION MACHINES	5118	194-195
CAPITAL PROJECT-GREEN LAKE PARK	5225	207-209
CAPITAL PROJECT-HOSPITAL IMPROVEMENTS	5280	214-215
CAPITAL PROJECT-ROAD BRIDGE INFRASTRUCTURE	5150	196-198
CAPITAL PROJECTS COUNTY ENERGY TRZ#1	5152	199-201
COASTAL PROTECTION FUND	2660	91-93
COMMISSIONERS COURT	230	13-14
CONSTABLE-PRECINCT #1	580	15
CONSTABLE-PRECINCT #2	590	16
CONSTABLE-PRECINCT #3	600	17

DEPARTMENT OR FUND NAME	DEPT OR FUND NO	PAGE NO
CONSTABLE-PRECINCT #4	610	18
CONSTABLE-PRECINCT #5	620	19
CONTINGENCIES	240	20
COUNTY AND DISTRICT COURT TECHNOLOGY FUND	2663	94-95
COUNTY AUDITOR	190	21
COUNTY CHILD ABUSE PREVENTION FUND	2667	96-97
COUNTY CHILD WELFARE BOARD FUND	2668	98-100
COUNTY CLERK	250	22
COUNTY CLERK RECORDS ARCHIVE FUND	2675	112-114
COUNTY COURT	400	23
COUNTY COURT-AT-LAW	410	24
COUNTY JUDGE	260	25
COUNTY JURY FUND	2669	101-102
COUNTY SPECIALTY COURT FUND	2676	115-116
COUNTY TAX COLLECTOR	200	26
COUNTY TREASURER	210	27
COURT RECORD PRESERVATION FUND	2673	108-109
COURT REPORTER SERVICE FUND	2674	110-111
COURTHOUSE SECURITY FUND	2670	103-105
COURT-INITIATED GUARDIANSHIP FUND	2672	106-107
CPRJ-MAGNOLIA BEACH EROSION CONTROL/RESTORATION	5178	204-206
CPROJ-BOGGY BAYOU NATURE PARK	5101	186-188
CPROJ-CHOCOLATE BAYOU BOAT RAMP	5117	192-193
CPROJ-MMC LOANS	5285	216-217
D A FORFEITED PROPERTY FUND	2690	117-119

DEPARTMENT OR FUND NAME	DEPT OR FUND NO	PAGE NO
DEBT SERVICE	160	28
DEBT SERVICE FUND REFUNDING 2010	4165	180-182
DEBT SERVICE FUND REFUNDING 2012	4170	183-185
DISTRICT ATTORNEY	510	29-30
DISTRICT CLERK	420	31
DISTRICT COURT	430	32
DRUG/DWI COURT PROGRAMS FUND	2698	120-122
ELECTIONS	270	33
EMERGENCY MANAGEMENT	630	34
EMERGENCY MEDICAL SERVICES	345	35-36
EXTENSION SERVICE	110	37
FAMILY PROTECTION FUND	2706	126-127
FIRE PROTECTION-MAGNOLIA BEACH	640	38
FIRE PROTECTION-OLIVIA/PORT ALTO	650	39
FIRE PROTECTION-POINT COMFORT	660	40
FIRE PROTECTION-PORT LAVACA	670	41
FIRE PROTECTION-PORT O'CONNOR	680	42
FIRE PROTECTION-SEADRIFT	690	43
FIRE PROTECTION-SIX MILE	695	44
FLOOD PLAIN ADMINISTRATION	710	45
HEALTH DEPARTMENT	350	46
HIGHWAY PATROL	720	47
HISTORICAL COMMISSION	130	48
HUMAN RESOURCES	265	49
INDIGENT HEALTH CARE	360	50

INFORMATION TECHNOLOGY 275 51 JAIL OPERATIONS 180 52-53 JUROR DONATIONS COUNTY HUMANE SOCIETY 2726 148-150 JUSTICE COURT BUILDING SECURITY FUND 2720 133-135 JUSTICE COURT TECHNOLOGY FUND 2719 130-132 JUSTICE OF PEACE-GENERAL 440 54 JUSTICE OF PEACE-PRECINCT #1 450 55 JUSTICE OF PEACE-PRECINCT #2 460 56 JUSTICE OF PEACE-PRECINCT #3 470 57 JUSTICE OF PEACE-PRECINCT #4 480 58 JUSTICE OF PEACE-PRECINCT #4 480 58 JUVENILE CASE MANAGER FUND 2699 123-125 JUVENILE COURT 500 60 JUVENILE PROBATION 740 61 JUVENILE PROBATION FUND 2715 128-129 JUVENILE PROBATION FUND PRECINCT #1 2721 136-138 LATERAL ROAD FUND PRECINCT #2 2722 139-141 LATERAL ROAD FUND PRECINCT #3 2723 142-144 LATERAL ROAD FUND PRECINCT #3 2731 156-158	DEPARTMENT OR FUND NAME	DEPT OR FUND NO	PAGE NO
JUROR DONATIONS COUNTY HUMANE SOCIETY 2726 148-150 JUSTICE COURT BUILDING SECURITY FUND 2720 133-135 JUSTICE COURT TECHNOLOGY FUND 2719 130-132 JUSTICE OF PEACE-GENERAL 440 54 JUSTICE OF PEACE-PRECINCT #1 450 55 JUSTICE OF PEACE-PRECINCT #2 460 56 JUSTICE OF PEACE-PRECINCT #3 470 57 JUSTICE OF PEACE-PRECINCT #4 480 58 JUSTICE OF PEACE-PRECINCT #5 490 59 JUVENILE CASE MANAGER FUND 2699 123-125 JUVENILE COURT 500 60 JUVENILE PROBATION 740 61 JUVENILE PROBATION FUND 2715 128-129 JUVENILE PROBATION FUND 9200 221-224 LATERAL ROAD FUND PRECINCT #1 2721 136-138 LATERAL ROAD FUND PRECINCT #2 2722 139-141 LATERAL ROAD FUND PRECINCT #4 2724 145-147 LAW LIBRARY FUND 2731 156-158 LIBRARY 140 62-63 <t< td=""><td>INFORMATION TECHNOLOGY</td><td>275</td><td>51</td></t<>	INFORMATION TECHNOLOGY	275	51
JUSTICE COURT BUILDING SECURITY FUND 2720 133-135 JUSTICE COURT TECHNOLOGY FUND 2719 130-132 JUSTICE OF PEACE-GENERAL 440 54 JUSTICE OF PEACE-PRECINCT #1 450 55 JUSTICE OF PEACE-PRECINCT #2 460 56 JUSTICE OF PEACE-PRECINCT #3 470 57 JUSTICE OF PEACE-PRECINCT #4 480 58 JUSTICE OF PEACE-PRECINCT #5 490 59 JUVENILE CASE MANAGER FUND 2699 123-125 JUVENILE COURT 500 60 JUVENILE PROBATION 740 61 JUVENILE PROBATION FUND 2715 128-129 JUVENILE PROBATION FUND 9200 221-224 LATERAL ROAD FUND PRECINCT #1 2721 136-138 LATERAL ROAD FUND PRECINCT #2 2722 139-141 LATERAL ROAD FUND PRECINCT #4 2724 145-147 LAW LIBRARY FUND 2731 156-158 LIBRARY 140 62-63 LOCAL TRUANCY PREVENTION/DIVERSION FUND 2730 153-155	JAIL OPERATIONS	180	52-53
JUSTICE COURT TECHNOLOGY FUND 2719 130-132 JUSTICE OF PEACE-GENERAL 440 54 JUSTICE OF PEACE-PRECINCT #1 450 55 JUSTICE OF PEACE-PRECINCT #2 460 56 JUSTICE OF PEACE-PRECINCT #3 470 57 JUSTICE OF PEACE-PRECINCT #4 480 58 JUSTICE OF PEACE-PRECINCT #5 490 59 JUVENILE CASE MANAGER FUND 2699 123-125 JUVENILE COURT 500 60 JUVENILE PROBATION 740 61 JUVENILE PROBATION FUND 2715 128-129 JUVENILE PROBATION FUND 9200 221-224 LATERAL ROAD FUND PRECINCT #1 2721 136-138 LATERAL ROAD FUND PRECINCT #2 2722 139-141 LATERAL ROAD FUND PRECINCT #3 2723 142-144 LAW LIBRARY FUND 2731 156-158 LIBRARY 140 62-63 LOCAL TRUANCY PREVENTION/DIVERSION FUND 2730 153-155 MEMORIAL MEDICAL CENTER OPERATING 6010 218-220	JUROR DONATIONS COUNTY HUMANE SOCIETY	2726	148-150
JUSTICE OF PEACE-GENERAL 440 54 JUSTICE OF PEACE-PRECINCT #1 450 55 JUSTICE OF PEACE-PRECINCT #2 460 56 JUSTICE OF PEACE-PRECINCT #3 470 57 JUSTICE OF PEACE-PRECINCT #4 480 58 JUSTICE OF PEACE-PRECINCT #5 490 59 JUVENILE CASE MANAGER FUND 2699 123-125 JUVENILE COURT 500 60 JUVENILE PROBATION 740 61 JUVENILE PROBATION FUND 2715 128-129 JUVENILE PROBATION FUND 9200 221-224 LATERAL ROAD FUND PRECINCT #1 2721 136-138 LATERAL ROAD FUND PRECINCT #2 2722 139-141 LATERAL ROAD FUND PRECINCT #3 2723 142-144 LAW LIBRARY FUND 2731 156-158 LIBRARY 140 62-63 LOCAL TRUANCY PREVENTION/DIVERSION FUND 2730 153-155 MEMORIAL MEDICAL CENTER OPERATING 6010 218-220	JUSTICE COURT BUILDING SECURITY FUND	2720	133-135
JUSTICE OF PEACE-PRECINCT #1 450 55 JUSTICE OF PEACE-PRECINCT #2 460 56 JUSTICE OF PEACE-PRECINCT #3 470 57 JUSTICE OF PEACE-PRECINCT #4 480 58 JUSTICE OF PEACE-PRECINCT #5 490 59 JUVENILE CASE MANAGER FUND 2699 123-125 JUVENILE COURT 500 60 JUVENILE DELINQUENCY PREVENTION FUND 2715 128-129 JUVENILE PROBATION 740 61 JUVENILE PROBATION FUND 9200 221-224 LATERAL ROAD FUND PRECINCT #1 2721 136-138 LATERAL ROAD FUND PRECINCT #2 2722 139-141 LATERAL ROAD FUND PRECINCT #3 2723 142-144 LATERAL ROAD FUND PRECINCT #4 2724 145-147 LAW LIBRARY FUND 2731 156-158 LIBRARY 140 62-63 LOCAL TRUANCY PREVENTION/DIVERSION FUND 2730 153-155 MEMORIAL MEDICAL CENTER OPERATING 6010 218-220	JUSTICE COURT TECHNOLOGY FUND	2719	130-132
JUSTICE OF PEACE-PRECINCT #2 460 56 JUSTICE OF PEACE-PRECINCT #3 470 57 JUSTICE OF PEACE-PRECINCT #4 480 58 JUSTICE OF PEACE-PRECINCT #5 490 59 JUVENILE CASE MANAGER FUND 2699 123-125 JUVENILE COURT 500 60 JUVENILE DELINQUENCY PREVENTION FUND 2715 128-129 JUVENILE PROBATION 740 61 JUVENILE PROBATION FUND 9200 221-224 LATERAL ROAD FUND PRECINCT #1 2721 136-138 LATERAL ROAD FUND PRECINCT #2 2722 139-141 LATERAL ROAD FUND PRECINCT #3 2723 142-144 LATERAL ROAD FUND PRECINCT #4 2724 145-147 LAW LIBRARY FUND 2731 156-158 LIBRARY 140 62-63 LOCAL TRUANCY PREVENTION/DIVERSION FUND 2730 153-155 MEMORIAL MEDICAL CENTER OPERATING 6010 218-220	JUSTICE OF PEACE-GENERAL	440	54
JUSTICE OF PEACE-PRECINCT #3 470 57 JUSTICE OF PEACE-PRECINCT #4 480 58 JUSTICE OF PEACE-PRECINCT #5 490 59 JUVENILE CASE MANAGER FUND 2699 123-125 JUVENILE COURT 500 60 JUVENILE DELINQUENCY PREVENTION FUND 2715 128-129 JUVENILE PROBATION 740 61 JUVENILE PROBATION FUND 9200 221-224 LATERAL ROAD FUND PRECINCT #1 2721 136-138 LATERAL ROAD FUND PRECINCT #2 2722 139-141 LATERAL ROAD FUND PRECINCT #3 2723 142-144 LAW LIBRARY FUND 2731 156-158 LIBRARY 140 62-63 LOCAL TRUANCY PREVENTION/DIVERSION FUND 2730 153-155 MEMORIAL MEDICAL CENTER OPERATING 6010 218-220	JUSTICE OF PEACE-PRECINCT #1	450	55
JUSTICE OF PEACE-PRECINCT #4 480 58 JUSTICE OF PEACE-PRECINCT #5 490 59 JUVENILE CASE MANAGER FUND 2699 123-125 JUVENILE COURT 500 60 JUVENILE DELINQUENCY PREVENTION FUND 2715 128-129 JUVENILE PROBATION 740 61 JUVENILE PROBATION FUND 9200 221-224 LATERAL ROAD FUND PRECINCT #1 2721 136-138 LATERAL ROAD FUND PRECINCT #2 2722 139-141 LATERAL ROAD FUND PRECINCT #3 2723 142-144 LATERAL ROAD FUND PRECINCT #4 2724 145-147 LAW LIBRARY FUND 2731 156-158 LIBRARY 140 62-63 LOCAL TRUANCY PREVENTION/DIVERSION FUND 2730 153-155 MEMORIAL MEDICAL CENTER OPERATING 6010 218-220	JUSTICE OF PEACE-PRECINCT #2	460	56
JUSTICE OF PEACE-PRECINCT #5 490 59 JUVENILE CASE MANAGER FUND 2699 123-125 JUVENILE COURT 500 60 JUVENILE DELINQUENCY PREVENTION FUND 2715 128-129 JUVENILE PROBATION 740 61 JUVENILE PROBATION FUND 9200 221-224 LATERAL ROAD FUND PRECINCT #1 2721 136-138 LATERAL ROAD FUND PRECINCT #2 2722 139-141 LATERAL ROAD FUND PRECINCT #3 2723 142-144 LATERAL ROAD FUND PRECINCT #4 2724 145-147 LAW LIBRARY FUND 2731 156-158 LIBRARY 140 62-63 LOCAL TRUANCY PREVENTION/DIVERSION FUND 2730 153-155 MEMORIAL MEDICAL CENTER OPERATING 6010 218-220	JUSTICE OF PEACE-PRECINCT #3	470	57
JUVENILE CASE MANAGER FUND 2699 123-125 JUVENILE COURT 500 60 JUVENILE DELINQUENCY PREVENTION FUND 2715 128-129 JUVENILE PROBATION 740 61 JUVENILE PROBATION FUND 9200 221-224 LATERAL ROAD FUND PRECINCT #1 2721 136-138 LATERAL ROAD FUND PRECINCT #2 2722 139-141 LATERAL ROAD FUND PRECINCT #3 2723 142-144 LATERAL ROAD FUND PRECINCT #4 2724 145-147 LAW LIBRARY FUND 2731 156-158 LIBRARY 140 62-63 LOCAL TRUANCY PREVENTION/DIVERSION FUND 2730 153-155 MEMORIAL MEDICAL CENTER OPERATING 6010 218-220	JUSTICE OF PEACE-PRECINCT #4	480	58
JUVENILE COURT 500 60 JUVENILE DELINQUENCY PREVENTION FUND 2715 128-129 JUVENILE PROBATION 740 61 JUVENILE PROBATION FUND 9200 221-224 LATERAL ROAD FUND PRECINCT #1 2721 136-138 LATERAL ROAD FUND PRECINCT #2 2722 139-141 LATERAL ROAD FUND PRECINCT #3 2723 142-144 LATERAL ROAD FUND PRECINCT #4 2724 145-147 LAW LIBRARY FUND 2731 156-158 LIBRARY 140 62-63 LOCAL TRUANCY PREVENTION/DIVERSION FUND 2730 153-155 MEMORIAL MEDICAL CENTER OPERATING 6010 218-220	JUSTICE OF PEACE-PRECINCT #5	490	59
JUVENILE DELINQUENCY PREVENTION FUND 2715 128-129 JUVENILE PROBATION 740 61 JUVENILE PROBATION FUND 9200 221-224 LATERAL ROAD FUND PRECINCT #1 2721 136-138 LATERAL ROAD FUND PRECINCT #2 2722 139-141 LATERAL ROAD FUND PRECINCT #3 2723 142-144 LATERAL ROAD FUND PRECINCT #4 2724 145-147 LAW LIBRARY FUND 2731 156-158 LIBRARY 140 62-63 LOCAL TRUANCY PREVENTION/DIVERSION FUND 2730 153-155 MEMORIAL MEDICAL CENTER OPERATING 6010 218-220	JUVENILE CASE MANAGER FUND	2699	123-125
JUVENILE PROBATION 740 61 JUVENILE PROBATION FUND 9200 221-224 LATERAL ROAD FUND PRECINCT #1 2721 136-138 LATERAL ROAD FUND PRECINCT #2 2722 139-141 LATERAL ROAD FUND PRECINCT #3 2723 142-144 LATERAL ROAD FUND PRECINCT #4 2724 145-147 LAW LIBRARY FUND 2731 156-158 LIBRARY 140 62-63 LOCAL TRUANCY PREVENTION/DIVERSION FUND 2730 153-155 MEMORIAL MEDICAL CENTER OPERATING 6010 218-220	JUVENILE COURT	500	60
JUVENILE PROBATION FUND 9200 221-224 LATERAL ROAD FUND PRECINCT #1 2721 136-138 LATERAL ROAD FUND PRECINCT #2 2722 139-141 LATERAL ROAD FUND PRECINCT #3 2723 142-144 LATERAL ROAD FUND PRECINCT #4 2724 145-147 LAW LIBRARY FUND 2731 156-158 LIBRARY 140 62-63 LOCAL TRUANCY PREVENTION/DIVERSION FUND 2730 153-155 MEMORIAL MEDICAL CENTER OPERATING 6010 218-220	JUVENILE DELINQUENCY PREVENTION FUND	2715	128-129
LATERAL ROAD FUND PRECINCT #1 2721 136-138 LATERAL ROAD FUND PRECINCT #2 2722 139-141 LATERAL ROAD FUND PRECINCT #3 2723 142-144 LATERAL ROAD FUND PRECINCT #4 2724 145-147 LAW LIBRARY FUND 2731 156-158 LIBRARY 140 62-63 LOCAL TRUANCY PREVENTION/DIVERSION FUND 2730 153-155 MEMORIAL MEDICAL CENTER OPERATING 6010 218-220	JUVENILE PROBATION	740	61
LATERAL ROAD FUND PRECINCT #2 2722 139-141 LATERAL ROAD FUND PRECINCT #3 2723 142-144 LATERAL ROAD FUND PRECINCT #4 2724 145-147 LAW LIBRARY FUND 2731 156-158 LIBRARY 140 62-63 LOCAL TRUANCY PREVENTION/DIVERSION FUND 2730 153-155 MEMORIAL MEDICAL CENTER OPERATING 6010 218-220	JUVENILE PROBATION FUND	9200	221-224
LATERAL ROAD FUND PRECINCT #3 LATERAL ROAD FUND PRECINCT #4 LAW LIBRARY FUND LIBRARY LOCAL TRUANCY PREVENTION/DIVERSION FUND MEMORIAL MEDICAL CENTER OPERATING 2723 142-144 2724 145-147 156-158 156-158 140 62-63 153-155	LATERAL ROAD FUND PRECINCT #1	2721	136-138
LATERAL ROAD FUND PRECINCT #4 2724 145-147 LAW LIBRARY FUND 2731 156-158 LIBRARY 140 62-63 LOCAL TRUANCY PREVENTION/DIVERSION FUND 2730 153-155 MEMORIAL MEDICAL CENTER OPERATING 6010 218-220	LATERAL ROAD FUND PRECINCT #2	2722	139-141
LAW LIBRARY FUND 2731 156-158 LIBRARY 140 62-63 LOCAL TRUANCY PREVENTION/DIVERSION FUND 2730 153-155 MEMORIAL MEDICAL CENTER OPERATING 6010 218-220	LATERAL ROAD FUND PRECINCT #3	2723	142-144
LIBRARY 140 62-63 LOCAL TRUANCY PREVENTION/DIVERSION FUND 2730 153-155 MEMORIAL MEDICAL CENTER OPERATING 6010 218-220	LATERAL ROAD FUND PRECINCT #4	2724	145-147
LOCAL TRUANCY PREVENTION/DIVERSION FUND 2730 153-155 MEMORIAL MEDICAL CENTER OPERATING 6010 218-220	LAW LIBRARY FUND	2731	156-158
MEMORIAL MEDICAL CENTER OPERATING 6010 218-220	LIBRARY	140	62-63
	LOCAL TRUANCY PREVENTION/DIVERSION FUND	2730	153-155
MISCELLANEOUS 285 64	MEMORIAL MEDICAL CENTER OPERATING	6010	218-220
	MISCELLANEOUS	285	64

DEPARTMENT OR FUND NAME	DEPT OR FUND NO	PAGE NO
MUSEUM	150	65
NUISANCE ORDINANCE ENFORCEMENT	725	66
OTHER FINANCING	520	67
PARKS AND RECREATION	530	68
POC COMMUNITY CENTER	2736	159-161
PRETRIAL SERVICES FUND	2729	151-152
RECORDS MANAGEMENT AND PRESERVATION FUND	2739	168-170
RECORDS MANAGEMENT FUND COUNTY CLERK	2738	165-167
RECORDS MANAGEMENT FUND DISTRICT CLERK	2737	162-164
ROAD AND BRIDGE FUND GENERAL	2740	171-173
ROAD AND BRIDGE-PRECINCT #1	540	69-70
ROAD AND BRIDGE-PRECINCT #2	550	71-72
ROAD AND BRIDGE-PRECINCT #3	560	73-74
ROAD AND BRIDGE-PRECINCT #4	570	75-76
SHERIFF	760	77-78
SHERIFF FORFEITED PROPERTY FUND	2860	174-176
SOIL AND WATER CONSERVATION	120	79
TAX APPRAISAL DISTRICT	220	80
TOTAL ALL FUNDS	9999	225
TOTAL GENERAL FUND	1000	84
TRANSFERS	800	81
VETERANS SERVICES	790	82
WASTE MANAGEMENT	380	83

CALHOUN COUNTY

TEXAS







Port Lavaca, Texas
Nautical Landings Marina
MainStreet Theatre
Old Jail House

DETAILED BUDGET BY FUND BY DEPARTMENT

2022 BUDGET

FUND NUMBER: 1000 FUND NAME: GENERAL FUND

DEPARTMENT NUMBER: 1 DEPARTMENT NAME: *REVENUE*

PARTMENT NUMBER	: 1 DEPARTMENT NAME: *REVENUE*					
ACCOUNT NUMBER	ACCOUNT NAME	2020 ACTUAL	2021 ACTUAL TO DATE	2021 BUDGET	2022 BUDGET	2022 INCREASE (DECREASE)
40010	ESTIMATED BEGINNING CASH	\$0	\$0	(\$18,535,420)	(\$20,000,000)	(\$1,464,580)
41110	TAXES-CURRENT	(\$17,460,363)	(\$19,203,051)	(\$19,258,000)	(\$20,704,000)	(\$1,446,000)
41115	PENALTY AND INTEREST-CURRENT	(\$78,337)	(\$53,557)	(\$60,000)	(\$60,000)	\$0
41120	TAXES-DELINQUENT-GEN GOVT	(\$157,961)	(\$47,432)	(\$120,000)	(\$120,000)	\$0
41125	PENALTY AND INTEREST-DELINQUENT-GEN GOVT	(\$51,070)	(\$15,915)	(\$40,000)	(\$40,000)	\$0
41150	TAX ATTORNEY COMMISSIONS	(\$63,558)	(\$14,438)	(\$50,000)	(\$50,000)	\$0
41210	TAXES-SALES	(\$4,180,132)	(\$1,046,533)	(\$3,400,000)	(\$3,500,000)	(\$100,000)
41310	TAXES-MIXED BEVERAGE	(\$38,526)	(\$15,519)	(\$30,000)	(\$30,000)	\$0
41405	PAYMENTS IN LIEU TAXES-FEDERAL GOVT	(\$820)	\$0	\$0	\$0	\$0
41410	IN LIEU OF TAXES-GAME REFUGE	(\$18,473)	\$0	(\$15,000)	(\$15,000)	\$0
42010	PERMITS-BEER	(\$50)	(\$30)	(\$10)	(\$10)	\$0
42020	LICENSES-BEER, WINE AND LIQUOR	(\$4,047)	(\$665)	(\$5,000)	(\$5,000)	\$0
42030	PERMITS-BUILDING	(\$7,080)	(\$4,380)	(\$5,000)	(\$5,000)	\$0
42040	PERMITS-SEPTIC TANK	(\$4,179)	(\$1,025)	(\$1,500)	(\$1,500)	\$0
43009	FEMA 4332 DR HURRICANE HARVEY	\$954	\$0	\$0	\$0	\$0
43016	SOCIAL SECURITY INCENTIVE-INMATE REPORTG	(\$200)	\$0	\$0	\$0	\$0
43030	STREET MAINTENANCE-SEADRIFT	(\$119,623)	\$0	\$0	\$0	\$0
43040	STATE TOBACCO SETTLEMENT	(\$47,937)	\$0	(\$40,000)	(\$40,000)	\$0
43047	STATE REIMBEMERGENCY MEDICAL SERVICE	\$0	\$0	(\$100)	(\$100)	\$0
43049	STATE REIMB-TITLE IV-D COURT COSTS	\$0	\$0	(\$1,000)	(\$1,000)	\$0
43053	STATE GRANT-TASK FORCE INDIGENT DEFENSE	(\$28,954)	\$0	(\$20,000)	(\$20,000)	\$0
43060	STATE JUDICIARY FUND REIMB-CCL JUDGE	(\$84,000)	(\$21,000)	(\$84,000)	(\$84,000)	\$0
43061	STATE JUDICIARY FUND REIMB-COUNTY JUDGE	\$0	\$0	(\$1)	(\$1)	\$0
43062	STATE REIMB OF JURY FEE-PETIT	(\$1,768)	\$0	(\$1,000)	(\$1,000)	\$0
43063	STATE REIMB OF JURY FEE-GRAND	(\$4,046)	\$0	(\$1,300)	(\$1,300)	\$0
43064	STATE JUDICIARY FUND REIMB-DIST ATTY	\$0	\$0	\$0	\$0	\$0
43070	STATE FUNDS-CHAPTER 19 VOTER REG	(\$3,919)	\$0	(\$100)	(\$100)	\$0
43075	STATE GRANT	(\$50,070)	\$0	(\$1)	(\$1)	\$0
43186	FEDERAL STIMULUS	(\$39,815)	\$0	\$0	\$0	\$0
43189	FEDERAL AMBULANCE SUPPL PAYMENTS	(\$97,628)	\$0	(\$20,000)	(\$20,000)	\$0
43194	DC-MPD PRES INAUG TASK FORCE-TRAVEL REIM		(\$8,850)	\$0	\$0	\$0
44010	FEES-CONSTABLES	(\$5,340)	(\$2,141)	(\$10,000)	(\$10,000)	\$0
44020	FEES-DISTRICT ATTORNEY	(\$5,164)	(\$533)	(\$4,000)	(\$4,000)	\$0
44030	FEES-COUNTY CLERK-GEN GOVT	(\$152,778)	(\$52,013)	(\$150,000)	(\$150,000)	\$0
44040	FEES-TAX COLLECTOR	(\$445,264)	(\$336,093)	(\$400,000)	(\$400,000)	\$0
44045	FEES-RESTITUTION	(\$5)	\$0	(\$100)	(\$100)	\$0
44050	FEES-DISTRICT CLERK	(\$39,048)	(\$10,602)	(\$30,000)	(\$30,000)	\$0
44058	FEES-ELECTRONIC FILING	(\$4)	\$0	(\$100)	(\$100)	\$0

FUND NUMBER: 1000 FUND NAME: GENERAL FUND

DEPARTMENT NUMBER: 1 DEPARTMENT NAME: *REVENUE*

AK IMENI NUMBEK	: 1 UEPARIMENI NAME: *REVENUE*					
ACCOUNT		2020	2021 ACTUAL	2021	2022	2022 INCREASE
NUMBER	ACCOUNT NAME	ACTUAL	TO DATE	BUDGET	BUDGET	(DECREASE)
44061	FEES-JUSTICE OF PEACE-PRECINCT #1	(\$2,181)	(\$665)	(\$2,000)	(\$2,000)	\$0
44062	FEES-JUSTICE OF PEACE PRECINCT #2	(\$1,906)	(\$610)	(\$2,000)	(\$2,000)	\$0
44063	FEES-JUSTICE OF PEACE PRECINCT #3	(\$1,275)	(\$596)	(\$1,000)	(\$1,000)	\$0
44064	FEES-JUSTICE OF PEACE PRECINCT #4	(\$1,155)	(\$385)	(\$500)	(\$500)	\$0
44065	FEES-JUSTICE OF PEACE PRECINCT #5	(\$505)	(\$250)	(\$200)	(\$200)	\$0
44090	FEES-PHOTOCOPY SALES	\$0	\$0	(\$10)	(\$10)	\$0
44100	FEES-PHOTOCOPY SALES-LIBRARY	(\$2,049)	(\$1,267)	(\$1,800)	(\$1,800)	\$0
44110	FEES-PHOTOCOPY SALES-MUSEUM	\$0	\$0	(\$1)	(\$1)	\$0
44120	FEES-SHERIFF AUCTION PROCEEDS	\$0	\$0	(\$1)	(\$1)	\$0
44129	FEES-LIBRARY 3D PRINTING	(\$109)	(\$91)	(\$10)	(\$10)	\$0
44130	FEES-LIBRARY DISK SALES	(\$35)	(\$20)	(\$30)	(\$30)	\$0
44135	FEES-LIBRARY FACSIMILIE	(\$1,335)	(\$673)	(\$1,200)	(\$1,200)	\$0
44140	FEES-JURY	(\$1,360)	(\$360)	(\$1,000)	(\$1,000)	\$0
44150	FEES-SERVICE STATE COLLECTIONS	(\$22,566)	(\$11,821)	(\$30,000)	(\$30,000)	\$0
44160	FEES-PROBATE FILING	(\$405)	(\$125)	(\$300)	(\$300)	\$0
44170	FEES-SERVICE JUDICIAL EFFICENCY	(\$517)	(\$200)	(\$1,000)	(\$1,000)	\$0
44180	FEES-COUNTY JUDGE	(\$978)	(\$328)	(\$500)	(\$500)	\$0
44190	FEES-SHERIFF	(\$57,290)	(\$20,754)	(\$75,000)	(\$60,000)	\$15,000
44200	FEES-PRISONER LODGING/PORT LAVACA	(\$4,664)	(\$1,320)	(\$10,000)	(\$5,000)	\$5,000
44210	FEES-PRISONER LODGING/POINT COMFORT	(\$660)	(\$264)	(\$100)	(\$100)	\$0
44220	FEES-PRISONER LODGING/SEADRIFT	(\$440)	(\$352)	(\$1,000)	(\$1,000)	\$0
44230	FEES-PRISONER LODGING-OTHER	(\$5,764)	\$0	(\$1,000)	(\$1,000)	\$0
44235	FEES-PRISONER MEDICAL	(\$186)	\$0	(\$1)	(\$1)	\$0
44240	FEES-VOTER LIST SALES	(\$141)	(\$113)	(\$150)	(\$150)	\$0
44250	FEES-DWI VCR	(\$950)	(\$240)	(\$500)	(\$500)	\$0
44268	FEES-HOT CHECK	\$0	\$0	(\$1)	(\$1)	\$0
44270	FEES-COURT REPORTER	(\$2,280)	(\$600)	(\$2,000)	(\$2,000)	\$0
44280	FEES-LOST/NON-RESIDENT LIBRARY	(\$16)	(\$2)	(\$30)	(\$30)	\$0
44310	FEE-MICROFILMING/PAPER-LIBRARY	(\$3,333)	(\$1,486)	(\$2,000)	(\$2,000)	\$0
44322	FEE-TIME PAYMENT REIMBURSEMENT	(\$3,542)	(\$2,105)	(\$1,000)	(\$1,000)	\$0
44340	FEES-WASTE DISPOSAL	(\$43,560)	(\$17,231)	(\$32,000)	(\$40,000)	(\$8,000)
44350	FEES-LOST LIBRARY BOOKS	(\$352)	(\$225)	(\$400)	(\$400)	\$0
44359	FEES-ADMINISTRATIVE-COUNTY COURT	(\$247)	(\$6)	(\$100)	(\$100)	\$0
44361	FEES-ADMINISTRATIVE-JUSTICE #1	(\$9,979)	(\$3,880)	(\$6,000)	(\$6,000)	\$0
44362	FEES-ADMINSTRATIVE/JUSTICE #2	(\$7,857)	(\$4,143)	(\$6,000)	(\$6,000)	\$0
44363	FEES-ADMINISTRATIVE/JUSTICE #3	(\$4,912)	(\$2,414)	(\$5,000)	(\$5,000)	\$0
44364	FEES-ADMINISTRATIVE/JUSTICE #4	(\$1,755)	(\$868)	(\$1,000)	(\$1,000)	\$0
44365	FEES-ADMINISTRATIVE/JUSTICE #5	(\$2,433)	(\$632)	(\$1,000)	(\$1,000)	\$0

Tuesday, August 10, 2021 Page 2 of 225

FUND NUMBER: 1000 FUND NAME: GENERAL FUND

DEPARTMENT NUMBER: 1 DEPARTMENT NAME: *REVENUE*

AK IMENI NUMBEK	: 1 UEPARIMENT NAME: *REVENUE*					
ACCOUNT		2020	2021 ACTUAL	2021	2022	2022 INCREASE
NUMBER	ACCOUNT NAME	ACTUAL	TO DATE	BUDGET	BUDGET	(DECREASE)
44383	FEES-INMATE MEDICAL/DENTAL/RX CO-PAY	(\$13,065)	(\$5,207)	(\$6,000)	(\$6,000)	\$0
44394	FEES-EMS AHA OUTSIDE TRAINING				(\$7,000)	(\$7,000)
44395	FEES-EMERGENCY MEDICAL SERVICES	(\$1,053,344)	(\$427,232)	(\$650,000)	(\$650,000)	\$0
44396	FEES-AMBULANCE STANDBY SERVICE	(\$2,560)	\$0	(\$1,000)	(\$1,000)	\$0
44397	FEES-EMS LONG-DISTANCE TRANSFERS				(\$75,000)	(\$75,000)
44415	FEES-CONVENIENCE DR/CR CARD-TAX A/C	(\$4,306)	(\$4,090)	(\$3,500)	(\$3,500)	\$0
45011	FINES-JUSTICE #1	(\$69,051)	(\$31,532)	(\$50,000)	(\$50,000)	\$0
45012	FINES-JUSTICE #2	(\$66,840)	(\$25,085)	(\$60,000)	(\$60,000)	\$0
45013	FINES-JUSTICE #3	(\$28,272)	(\$16,008)	(\$30,000)	(\$30,000)	\$0
45014	FINES-JUSTICE #4	(\$16,840)	(\$7,355)	(\$20,000)	(\$20,000)	\$0
45015	FINES-JUSTICE #5	(\$11,908)	(\$5,295)	(\$7,500)	(\$7,500)	\$0
45030	FINES-LIBRARY	(\$950)	(\$399)	(\$1,000)	(\$1,000)	\$0
45031	FINES-JURY	\$0	\$0	(\$100)	(\$100)	\$0
46010	INT INC-GENERAL GOVERNMENT	(\$315,498)	(\$170,070)	(\$300,000)	(\$300,000)	\$0
47010	RENT-AGRICULTURAL BUILDING	(\$5,400)	(\$1,350)	(\$5,000)	(\$5,000)	\$0
47020	RENT-HEALTH UNIT BUILDING	(\$2,100)	(\$700)	(\$2,000)	(\$2,000)	\$0
47030	RENT-BAUER EXHIBIT BUILDING/PAVILLION	(\$3,750)	(\$2,150)	(\$5,000)	(\$5,000)	\$0
47050	RENT-LAND	(\$21,334)	\$0	(\$2,000)	(\$10,000)	(\$8,000)
47085	LEASE-OIL/GAS/MINERAL	\$0	\$0	(\$100)	(\$100)	\$0
49005	CAPITAL CREDITS	(\$16,724)	\$0	(\$100)	(\$100)	\$0
49010	REBATES-PREVIOUS EXPENSES	(\$72,886)	(\$14,886)	(\$10,000)	(\$10,000)	\$0
49020	REBATES-RESTITUTION	\$0	\$0	(\$10)	(\$10)	\$0
49030	REBATES-ATTORNEY FEES	(\$14,084)	(\$2,961)	(\$5,000)	(\$5,000)	\$0
49045	ROYALTIES	\$0	\$0	(\$10)	(\$10)	\$0
49050	COMMISSION-VENDING MACHINES	\$0	\$0	(\$10)	(\$10)	\$0
49060	COMMISSIONS-TELEPHONES-JAIL	(\$58,828)	(\$26,511)	(\$25,000)	(\$30,000)	(\$5,000)
49070	CONTRIBUTION-FORMOSA	(\$394,383)	\$0	(\$394,383)	(\$394,383)	\$0
49080	CONTRIBUTION-COMMUNITY ALERT NETWORK	(\$4,000)	(\$4,292)	(\$4,000)	(\$4,000)	\$0
49090	ESCHEATS-COUNTY CLERK		\$0	(\$1)	(\$1)	\$0
49100	ESCHEATS-TAX COLLECTOR	(\$6,853)	(\$626)	(\$5,000)	(\$5,000)	\$0
49110	ESCHEATS-JUSTICE OF PEACE	(\$12)	(\$5)	(\$1)	(\$1)	\$0
49140	ESCHEATS-SHERIFF	\$0	\$0	(\$1)	(\$1)	\$0
49147	ESTRAY	\$0	\$0	(\$1)	(\$1)	\$0
49150	RECOVERIES-INSURANCE	(\$117,849)	(\$150,004)	(\$17,147)	(\$1)	\$17,146
49151	RECOVERIES-LITIGATION		\$0	(\$1)	(\$1)	\$0
49152	WORKERS COMPENSATION REIMBURSEMENTS	\$0	\$0	(\$1)	(\$1)	\$0
49210	MISCELLANEOUS REVENUE-GEN GOVT	(\$12,767)	(\$9,914)	(\$10,000)	(\$10,000)	\$0
49217	SALES-SCRAP/SALVAGE	\$0	\$0	(\$100)	(\$100)	\$0

Tuesday, August 10, 2021 Page 3 of 225

FUND NUMBER: 1000 FUND NAME: GENERAL FUND **DEPARTMENT NUMBER: 1 DEPARTMENT NAME: *REVENUE*** 2022 INCREASE **ACCOUNT** 2020 2021 ACTUAL 2021 2022 **ACCOUNT NAME** (DECREASE) NUMBER **ACTUAL** TO DATE **BUDGET BUDGET** 49220 SALES-RECYCLABLES (\$2,255)(\$1,668)(\$500) \$0 (\$500) 49225 TELEPHONE SERVICE (\$3,388)(\$1,694)(\$1) \$0 (\$1) 49440 TAC-HEBP PREMIUM CREDIT (\$32,048) \$0 (\$1) (\$1) 49510 TREASURER'S RECEIPTS (\$99,537)\$0 \$0 \$0 TOTAL *REVENUE* (\$47,158,368) (\$25,727,237) (\$21,916,375) (\$44,081,934) (\$3,076,434)

FUND NUMBER: 1000 FUND NAME: GENERAL FUND **DEPARTMENT NUMBER: 730** DEPARTMENT NAME: ADULT PROBATION 2022 INCREASE **ACCOUNT** 2020 2021 ACTUAL 2021 2022 **ACCOUNT NAME** (DECREASE) NUMBER **ACTUAL** TO DATE **BUDGET BUDGET** 53020 GENERAL OFFICE SUPPLIES \$811 \$0 \$2,600 \$0 \$2,600

61120 CONTRACT EXPENSE-ADULT PROB. \$4,000 \$4,000 \$4,000 \$4,000 \$0 63920 MISCELLANEOUS \$0 \$200 \$0 \$200 70750 CAPITAL OUTLAY \$1,960 \$0 \$300 \$300 \$0 TOTAL ADULT PROBATION \$4,000 \$0 \$6,771 \$7,100 \$7,100

FUND NUMBER: 1000 FUND NAME: GENERAL FUND

DEPARTMENT NUMBER: 770 DEPARTMENT NAME: AID TO AGING

DEI ANTIMENT NUMBEN	. 110	DEI ARTMENT NAME. AID TO AUTRO					
ACCOUNT NUMBER	ACCOUNT NAME		2020 ACTUAL	2021 ACTUAL TO DATE	2021 BUDGET	2022 BUDGET	2022 INCREASE (DECREASE)
61280	CONTRIBUTION TO EXPENSE		\$35,000	\$35,000	\$35,000	\$35,000	\$0
61297	CONTRIB. TO EXPENSE-RESERVE		\$0	\$0	\$15,000	\$15,000	\$0
TAL AID TO AGING			\$35,000	\$35,000	\$50,000	\$50,000	\$0

Tuesday, August 10, 2021 Page 6 of 225

FUND NUMBER: 1000 FUND NAME: GENERAL FUND

OFPARTMENT NUMBER: 290 OFPARTMENT NAME: AMBIII ANCE OPERATIONS-GENERAL

DEPARTMENT NUMBER	C ZOU DEPAR	IMENI NAME: AMBULANGE OPEKATIONS-BENEKI	AL			
ACCOUNT NUMBER	ACCOUNT NAME	2020 ACTUAL	2021 ACTUAL TO DATE	2021 BUDGET	2022 BUDGET	2022 INCREASE (DECREASE)
53980	SUPPLIES/OPERATING EXPENSES	\$6,421	\$4,887	\$17,055	\$17,055	\$0
60012	ADVERTISING	\$1,641	\$377	\$1,500	\$1,500	\$0
61670	DEFIBULATOR MAINTENANCE	\$4,834	\$0	\$6,772	\$6,772	\$0
62280	EDUCATION-CONTINUING COMPUTER	\$0	\$1,436	\$2,000	\$2,000	\$0
63500	MACHINE MAINTENANCE	\$1,600	\$405	\$10,500	\$10,500	\$0
63980	MISCELLANEOUS-CONT EDUC	\$1,370	\$310	\$2,500	\$2,500	\$0
71650	EQUIPMENT	\$11,000	\$0	\$1	\$1	\$0
L AMBULANCE OP	ERATIONS-GENERAL	\$26,866	\$7,415	\$40.328	\$40.328	\$0

Tuesday, August 10, 2021 Page 7 of 225

FUND NUMBER: FUND NAME: GENERAL FUND DEPARTMENT NUMBER: 300

DEDARTMENT NAME. AMBIJI ANDE DDERATIONS-MAGNOLIA READH

DEFAILMENT NUMBER	DEFANTMENT NAME. AMBBEANGE OF ENAMBBEANGE DEAGHT					
ACCOUNT NUMBER	ACCOUNT NAME	2020 ACTUAL	2021 ACTUAL TO DATE	2021 BUDGET	2022 BUDGET	2022 INCREASE (DECREASE)
53210	MACHINERY PARTS/SUPPLIES	\$2,274	\$811	\$13,700	\$13,700	\$0
65740	SERVICES	\$15	\$0	\$800	\$800	\$0
TAL AMBULANCE OPE	FRATIONS-MAGNOLIA BEACH	\$2 288	\$811	\$14 500	\$14 500	\$0

Tuesday, August 10, 2021 Page 8 of 225

FUND NUMBER: 1000 FUND NAME: GENERAL FUND **DEPARTMENT NUMBER: 330** DEPARTMENT NAME: AMBULANCE OPERATIONS-PORT O'CONNOR 2022 INCREASE **ACCOUNT** 2020 2021 ACTUAL 2021 2022 **ACCOUNT NAME** (DECREASE) NUMBER **ACTUAL** TO DATE **BUDGET BUDGET** 53980 SUPPLIES/OPERATING EXPENSES \$0 \$0 \$411 \$411 \$0 65740 SERVICES \$0 \$364 \$2,088 \$2,088 \$0 70750 CAPITAL OUTLAY \$0 \$1 \$0 \$0 TOTAL AMBULANCE OPERATIONS-PORT O'CONNOR \$0 \$364 \$2,500 \$2,500 \$0

FUND NUMBER: 1000 FUND NAME: GENERAL FUND **DEPARTMENT NUMBER: 340** DEPARTMENT NAME: AMBULANCE OPERATIONS-SEADRIFT 2022 INCREASE **ACCOUNT** 2020 2021 ACTUAL 2021 2022 **ACCOUNT NAME** (DECREASE) NUMBER **ACTUAL** TO DATE **BUDGET BUDGET** 53210 MACHINERY PARTS/SUPPLIES \$0 \$0 \$1 \$0 \$1 53980 SUPPLIES/OPERATING EXPENSES \$0 \$0 \$1,199 \$1,199 \$0 65740 SERVICES \$252 \$800 \$0 \$1,075 \$800 70750 CAPITAL OUTLAY \$0 \$500 \$500 \$0 TOTAL AMBULANCE OPERATIONS-SEADRIFT \$252 \$0 \$1,075 \$2,500 \$2,500

Tuesday, August 10, 2021 Page 10 of 225

FUND NUMBER: 1000 FUND NAME: GENERAL FUND

DEPARTMENT NUMBER: 170 DEPARTMENT NAME: BUILDING MAINTENANCE

AKIMENI NUMBEK	: 17U DEPARIMENT NAME: BUI		0004 A OTUAL	0004	0000	2022 INCDEACE
ACCOUNT NUMBER	ACCOUNT NAME	2020 ACTUAL	2021 ACTUAL TO DATE	2021 BUDGET	2022 BUDGET	2022 INCREASE (DECREASE)
50115	BUILDING MAINTENANCE SUPERINTENDENT	\$59,354	\$23,213	\$60,354	\$62,165	\$1,811
50125	BUILDING MAINTENANCE TECHNICIAN	\$89,230	\$51,050	\$134,415	\$92,298	(\$42,117)
50295	CUSTODIAN	\$158,941	\$56,580	\$164,180	\$169,105	\$4,925
50525	FOREMAN				\$48,919	\$48,919
51540	TEMPORARY	\$12,240	\$1,824	\$2,240	\$2,240	\$0
51545	PART-TIME EMPLOYEES	\$0	\$0	\$1	\$1	\$0
51613	OVERTIME BASE PAY	\$42	\$0	\$562	\$562	\$0
51616	OVERTIME PREMIUM PAY	\$21	\$0	\$29	\$29	\$0
51630	COMP TIME PAY	\$3,433	\$0	\$4,223	\$4,223	\$0
51740	VACATION PAY ON TERMINATION	\$0	\$1,496	\$4,183	\$4,183	\$0
51899	WORKERS COMP ADJUSTMENTS	\$0	\$0	\$1	\$1	\$0
51910	SOCIAL SECURITY	\$22,042	\$9,249	\$28,322	\$29,355	\$1,033
51920	GROUP INSURANCE	\$78,213	\$26,415	\$86,656	\$86,656	\$0
51922	GRP INSUR. CORR. SUSPENSE		\$151	\$0	\$0	\$0
51930	RETIREMENT	\$35,088	\$15,047	\$42,091	\$48,334	\$6,243
51940	WORKMENS COMPENSATION	\$8,376	\$3,354	\$9,572	\$9,579	\$7
51950	FEDERAL/STATE UNEMPLOYMENT	\$712	\$309	\$849	\$883	\$34
53020	GENERAL OFFICE SUPPLIES	\$70	\$0	\$500	\$500	\$0
53520	TIRES AND TUBES	\$474	\$0	\$730	\$730	\$0
53530	YARD SUPPLIES/REPLACEMENTS	\$220	\$0	\$400	\$400	\$0
53540	GASOLINE/OIL/DIESEL/GREASE	\$1,506	\$476	\$2,870	\$3,870	\$1,000
53595	TOOLS	\$0	\$111	\$500	\$500	\$0
53610	BUILDING SUPPLIES/PARTS	\$36,173	\$11,119	\$22,000	\$22,000	\$0
53640	JANITOR SUPPLIES	\$19,716	\$3,444	\$13,200	\$13,200	\$0
53995	UNIFORMS	\$0	\$0	\$2,000	\$5,400	\$3,400
60360	AUTOMOTIVE REPAIRS	\$3,384	\$0	\$1,800	\$5,400	\$3,600
62668	GARBAGE COLL-CRTHSE, ANNEX, MUSEUM	\$0	\$0	\$2,800	\$2,800	\$0
62670	GARBAGE COLL-FAIRGROUNDS	\$0	\$0	\$2,200	\$2,200	\$0
62690	GENERATOR MAINTENANCE	\$1,630	\$0	\$6,500	\$6,500	\$0
62693	GENERATOR FUEL/MAINTJAIL	\$1,840	\$0	\$2,500	\$2,500	\$0
62834	INSPECTIONS-COURTHOUSE	\$2,169	\$160	\$13,000	\$13,000	\$0
62838	INSPECTIONS-JAIL	\$2,360	\$70	\$3,500	\$3,500	\$0
63500	MACHINE MAINTENANCE	\$11,780	\$12,167	\$12,167	\$12,167	\$0
63530	MACHINERY/EQUIPMENT REPAIRS	\$0	\$0	\$500	\$500	\$0
63920	MISCELLANEOUS	\$6,205	\$22	\$6,333	\$6,333	\$0
63990	MOLD REMEDIATION	\$0	\$0	\$1	\$1	\$0
64670	PHYSICALS	\$0	\$0	\$1	\$1	\$0
64790	POSTAGE	\$0	\$0	\$100	\$100	\$0

Tuesday, August 10, 2021 Page 11 of 225

FUND NUMBER: 1000 FUND NAME: GENERAL FUND

DEPARTMENT NUMBER: 170 DEPARTMENT NAME: BUILDING MAINTENANCE

ACCOUNT NUMBER	ACCOUNT NAME	2020 ACTUAL	2021 ACTUAL TO DATE	2021 BUDGET	2022 BUDGET	2022 INCREASE (DECREASE)
65450	REPAIRS-AG BLDG, FAIRGROUNDS	\$17,337	\$0	\$9,942	\$9,942	\$0
65452	REPAIRS-BAUER BLDG	\$256	\$0	\$2,500	\$2,500	\$0
65454	REPAIRS-COURTHOUSE AND JAIL	\$102,882	\$8,385	\$54,065	\$119,065	\$65,000
65455	REPAIRS-COURTHOUSE ANNEX II	\$782	\$44	\$5,000	\$5,000	\$0
65456	REPAIRS-COURTHOUSE ANNEX	\$255	\$0	\$2,500	\$2,500	\$0
65461	REPAIRS-117 W. ASH ST. BUILDING	\$1,080	\$0	\$10,000	\$10,000	\$0
65484	REPAIRS-JP PCT4 BUILDING	\$0	\$0	\$1,200	\$1,200	\$0
66192	TELEPHONE SERVICES	\$3,432	\$1,147	\$3,500	\$3,500	\$0
66476	TRAVEL IN COUNTY	\$0	\$0	\$450	\$450	\$0
66498	TRAVEL OUT OF COUNTY	\$0	\$0	\$1	\$1	\$0
66602	UTILITIES-AG BLDG/FAIRGROUNDS	\$38,264	\$7,522	\$58,316	\$58,316	\$0
66604	UTILITIES-COURTHOUSE AND JAIL	\$86,686	\$21,997	\$146,682	\$146,682	\$0
66605	UTILITIES-JAIL	\$106,151	\$21,150	\$145,000	\$145,000	\$0
66606	UTILITIES-COURTHOUSE ANNEX	\$17,299	\$3,356	\$26,000	\$26,000	\$0
66621	UTILITIES-COURTHOUSE ANNEX II	\$5,239	\$936	\$9,000	\$9,000	\$0
70250	ADA IMPROVEMENTS-AG BUILDING	\$0	\$0	\$1	\$1	\$0
70300	ADA IMPROVEMENTS-ANNEX	\$0	\$0	\$1	\$1	\$0
70350	ADA IMPROVEMENTS-COUNTY BUILDINGS	\$0	\$0	\$1	\$1	\$0
70450	ADA IMPROVEMENTS-HEALTH BUILDING	\$0	\$0	\$1	\$1	\$0
70760	CAPITAL OUTLAY-INSURANCE RECOVERY	\$107,028	\$27,382	\$0	\$0	\$0
70825	CAPITAL OUTLAY-ROOF(S)				\$515,000	\$515,000
73050	EQUIPMENT-YARD	\$0	\$0	\$5,000	\$5,000	\$0
73123	FURNITURE-CHAIRS FOR AG BLDG	\$0	\$0	\$1	\$1	\$0
73193	IMPROVEMENTS-FAIRGROUNDS	\$0	\$0	\$1	\$1	\$0
73400	MACHINERY AND EQUIPMENT	\$18,261	\$0	\$14,000	\$279,000	\$265,000
BUILDING MAINT	ENANCE	\$1,060,170	\$308,175	\$1,124,442	\$1,998,297	\$873,855

Tuesday, August 10, 2021 Page 12 of 225

FUND NUMBER: 1000 FUND NAME: GENERAL FUND

DEPARTMENT NUMBER: 230 DEPARTMENT NAME: COMMISSIONERS COURT

PARTMENT NUMBER	l: 230 DEPARTMENT NAME: COM	MISSIONERS COURT				
ACCOUNT NUMBER	ACCOUNT NAME	2020 ACTUAL	2021 ACTUAL TO DATE	2021 BUDGET	2022 BUDGET	2022 INCREASE (DECREASE)
50545	GRANT ADMINISTRATOR	\$0	\$0	\$26,000	\$26,000	\$0
51910	SOCIAL SECURITY	\$0	\$0	\$1,989	\$1,989	\$0
51930	RETIREMENT	\$0	\$0	\$2,956	\$3,294	\$338
51940	WORKMENS COMPENSATION	\$0	\$0	\$57	\$57	\$0
51950	FEDERAL/STATE UNEMPLOYMENT	\$0	\$0	\$60	\$60	\$0
53020	GENERAL OFFICE SUPPLIES	\$251	\$0	\$297	\$297	\$0
53030	PHOTO COPIES/SUPPLIES	\$0	\$0	\$450	\$450	\$0
54020	DUES	\$6,921	\$3,190	\$8,100	\$8,100	\$0
54040	SUBSCRIPTIONS	\$0	\$0	\$1,000	\$1,000	\$0
54050	DE-GO-LA DUES	\$250	\$0	\$250	\$250	\$0
60197	ARBITRAGE ON TAX ANTICIPATION NOTES	\$0	\$0	\$1	\$1	\$0
60198	ARBITRAGE CALCULATION FEE-TANS	\$0	\$0	\$1	\$1	\$0
60199	ARBITRAGE CALCULATION FEE	\$3,200	\$0	\$3,500	\$3,500	\$0
60300	AUDITING SERVICES	\$51,900	\$0	\$55,000	\$55,000	\$0
60700	CHILD WELFARE ALLIANCE	\$0	\$0	\$1	\$1	\$0
61281	CONTRIB.TO EXPTHE HARBOR	\$25,000	\$25,000	\$25,000	\$25,000	\$0
61285	CONTRIB. TO EXPCRIME STOPPERS	\$1,000	\$1,000	\$1,000	\$1,000	\$0
61288	CONTRIB.TO EXPHOTLINE & CHILD WELFARE	\$3,500	\$3,500	\$3,500	\$3,500	\$0
61294	CONTRIB. TO EXPRED CROSS	\$0	\$0	\$3,000	\$3,000	\$0
61296	CONTRIB. TO EXPENSE-CEDAR BAYOU	\$0	\$0	\$10,000	\$10,000	\$0
61425	COUNTY HEALTH/WELLNESS PROGRAM	\$43	\$65	\$12,421	\$12,421	\$0
61580	CRISIS HOTLINE SERVICES	\$0	\$0	\$1	\$1	\$0
62206	ECONOMIC DEVELOPMENT	\$0	\$0	\$10,000	\$10,000	\$0
62740	GRANT SERVICES	\$4,500	\$500	\$30,000	\$30,000	\$0
62820	I-69 ALLIANCE	\$0	\$0	\$1	\$1	\$0
62955	INTERNET SERVICES	\$16,429	\$6,844	\$16,800	\$31,800	\$15,000
63290	LEGAL NOTICES	\$6,957	\$2,462	\$4,000	\$4,000	\$0
63350	LEGAL SERVICES	\$9,048	\$0	\$17,500	\$17,500	\$0
63503	MAINTENANCE-COMMUNICATION NETWORK	\$8,745	\$0	\$10,000	\$175,000	\$165,000
63920	MISCELLANEOUS	\$26,995	\$10,727	\$15,024	\$15,024	\$0
64013	MOSQUITO CONTROL CONTRACT	\$0	\$0	\$6,000	\$6,000	\$0
64520	PATHOLOGIST FEES	\$70,860	\$11,230	\$90,000	\$90,000	\$0
64640	PERMITS	\$0	\$0	\$200	\$200	\$0
64790	POSTAGE	\$0	\$104	\$200	\$200	\$0
64818	PREDATOR CONTROL	\$12,000	\$0	\$12,000	\$12,000	\$0
65110	PUBLIC NUISANCE INTERLOCAL AGREEMENT	\$0	\$0	\$1	\$1	\$0
65130	RABIES CONTROL INTERLOCAL AGREEMENT	\$65,000	\$65,000	\$65,000	\$65,000	\$0
65320	REDISTRICTING	\$0	\$0	\$6,000	\$6,000	\$0

Tuesday, August 10, 2021 Page 13 of 225

FUND NUMBER: 1000 FUND NAME: GENERAL FUND **DEPARTMENT NUMBER: 230 DEPARTMENT NAME: COMMISSIONERS COURT ACCOUNT** 2020 2021 ACTUAL 2021 2022 2022 INCREASE **ACCOUNT NAME** (DECREASE) **NUMBER ACTUAL** TO DATE **BUDGET BUDGET** 65650 S.E.C. REPORTS \$2.500 \$0 \$0 \$2,500 \$2,500 65835 SOFTWARE MAINTENANCE (ANNUAL) \$97,475 \$97,475 \$97,700 \$0 \$97,700

66607 UTILITIES-EMERG, COMMUNICATION NETWORK \$1.553 \$581 \$0 \$1,700 \$1,700 70750 CAPITAL OUTLAY \$18,960 \$5,572 \$5,777 \$5,777 \$0 72220 EQUIP/INSTALL-INTERNET ACCESS \$0 \$0 \$8,500 \$8,500 \$0 72350 EQUIPMENT-OFFICE \$378 \$0 \$1,000 \$1,000 \$0 72503 EQUPMENT-RADIO/AMATEUR \$2,263 \$0 \$2,500 \$2,500 \$0 72660 EQUIPMENT-SOFTWARE \$0 \$2,160 \$2,500 \$2,500 \$0 TOTAL COMMISSIONERS COURT \$435,728 \$235,410 \$559,487 \$739,825 \$180,338

Tuesday, August 10, 2021 Page 14 of 225

FUND NUMBER: 1000 FUND NAME: GENERAL FUND

DEPARTMENT NUMBER: 580 DEPARTMENT NAME: CONSTABLE-PRECINCT #1

ACCOUNT NUMBER	ACCOUNT NAME	2020 ACTUAL	2021 ACTUAL TO DATE	2021 BUDGET	2022 BUDGET	2022 INCREASE (DECREASE)
50205	CONSTABLE	\$16,051	\$6,465	\$16,808	\$17,312	\$504
51710	AUTO ALLOWANCE	\$7,818	\$2,962	\$7,700	\$7,700	\$0
51910	SOCIAL SECURITY	\$1,826	\$721	\$1,875	\$1,913	\$38
51930	RETIREMENT	\$2,693	\$1,072	\$2,786	\$3,169	\$383
51940	WORKMENS COMPENSATION	\$303	\$115	\$311	\$305	(\$6)
53430	LAW ENFORCEMENT SUPPLIES	\$0	\$0	\$600	\$1,000	\$400
53995	UNIFORMS	\$0	\$0	\$200	\$300	\$100
62955	INTERNET SERVICES				\$600	\$600
63920	MISCELLANEOUS	\$0	\$0	\$400	\$411	\$11
64850	PRINTING SERVICES	\$0	\$0	\$1	\$200	\$199
65180	RADIO MAINTENANCE	\$0	\$317	\$317	\$400	\$83
65835	SOFTWARE MAINTENANCE (ANNUAL)				\$800	\$800
66316	TRAINING TRAVEL OUT OF COUNTY	\$0	\$0	\$100	\$500	\$400
70750	CAPITAL OUTLAY				\$1	\$1
71650	EQUIPMENT		\$0	\$3,684	\$1,000	(\$2,684)
72500	EQUIPMENT-RADIO				\$1	\$1
CONSTABLE-PRI	ECINCT #1	\$28,691	\$11,651	\$34,782	\$35,612	\$830

Tuesday, August 10, 2021 Page 15 of 225

FUND NUMBER: 1000 FUND NAME: GENERAL FUND

DEPARTMENT NUMBER: 590 DEPARTMENT NAME: CONSTABLE-PRECINCT #2

ACCOUNT NUMBER	ACCOUNT NAME	2020 ACTUAL	2021 ACTUAL TO DATE	2021 BUDGET	2022 BUDGET	2022 INCREASE (DECREASE)
50205	CONSTABLE	\$15,808	\$6,465	\$16,808	\$17,312	\$504
51710	AUTO ALLOWANCE	\$7,700	\$2,962	\$7,700	\$7,700	\$0
51910	SOCIAL SECURITY	\$1,798	\$721	\$1,878	\$1,913	\$35
51930	RETIREMENT	\$2,652	\$1,072	\$2,786	\$3,169	\$383
51940	WORKMENS COMPENSATION	\$298	\$115	\$311	\$305	(\$6)
53430	LAW ENFORCEMENT SUPPLIES	\$0	\$0	\$600	\$1,000	\$400
53995	UNIFORMS	\$0	\$0	\$251	\$300	\$49
62955	INTERNET SERVICES	\$456	\$0	\$500	\$600	\$100
63920	MISCELLANEOUS	\$0	\$0	\$401	\$411	\$10
64850	PRINTING SERVICES	\$0	\$0	\$100	\$200	\$100
65180	RADIO MAINTENANCE	\$0	\$0	\$201	\$400	\$199
65835	SOFTWARE MAINTENANCE (ANNUAL)	\$694	\$694	\$700	\$800	\$100
66316	TRAINING TRAVEL OUT OF COUNTY	\$0	\$0	\$501	\$500	(\$1)
70750	CAPITAL OUTLAY	\$0	\$0	\$1	\$1,000	\$999
71650	EQUIPMENT				\$1	\$1
72500	EQUIPMENT-RADIO				\$1	\$1
CONSTABLE-PRE	ECINCT #2	\$29,406	\$12,028	\$32,738	\$35,612	\$2,874

Tuesday, August 10, 2021 Page 16 of 225

FUND NUMBER: 1000 FUND NAME: GENERAL FUND

DEPARTMENT NUMBER: 600 DEPARTMENT NAME: CONSTABLE-PRECINCT #3

ACCOUNT NUMBER	DEPARTMENT NUMBER	r: 000 Di	PARTMENT NAME: CUNTIADLE-PRECINCT#5				
50206 CONSTABLE-APPT'D TEMPORARY \$7,296 \$0 \$0 \$0 \$0 51710 AUTO ALLOWANCE \$7,463 \$2,962 \$7,700 \$7,700 \$0 51910 SOCIAL SECURITY \$1,743 \$721 \$1,875 \$1,913 \$38 51930 RETIREMENT \$2,570 \$1,072 \$2,786 \$3,169 \$383 51940 WORKMENS COMPENSATION \$289 \$115 \$311 \$305 (\$6) 51950 FEDERAL/STATE UNEMPLOYMENT \$24 \$0 \$0 \$0 \$0 53430 LAW ENFORCEMENT SUPPLIES \$2,368 \$0 \$1,500 \$1,000 (\$500) 53995 UNIFORMS \$0 \$0 \$126 \$300 \$174 62955 INTERNET SERVICES \$0 \$0 \$126 \$300 \$174 64850 PRINTING SERVICES \$0 \$0 \$1 \$411 \$410 64850 RADIO MAINTENANCE \$0 \$0 \$1 \$400 \$399							
51710 AUTO ALLOWANCE \$7,463 \$2,962 \$7,700 \$7,700 \$0 51910 SOCIAL SECURITY \$1,743 \$721 \$1,875 \$1,913 \$38 51930 RETIREMENT \$2,570 \$1,072 \$2,786 \$3,169 \$383 51940 WORKMENS COMPENSATION \$289 \$115 \$311 \$305 (\$6) 51950 FEDERAL/STATE UNEMPLOYMENT \$24 \$0 \$0 \$0 \$0 53430 LAW ENFORCEMENT SUPPLIES \$2,368 \$0 \$1,500 \$1,000 (\$500) 53995 UNIFORMS \$0 \$0 \$126 \$300 \$174 62955 INTERNET SERVICES \$0 \$0 \$1 \$411 \$410 64850 PRINTING SERVICES \$0 \$0 \$1 \$411 \$410 64850 PRINTING SERVICES \$0 \$0 \$1 \$400 \$399 65180 RADIO MAINTENANCE (ANNUAL) \$0 \$0 \$1 \$500 \$800	50205	CONSTABLE	\$8,026	\$6,465	\$16,808	\$17,312	\$504
51910 SOCIAL SECURITY \$1,743 \$721 \$1,875 \$1,913 \$38 51930 RETIREMENT \$2,570 \$1,072 \$2,786 \$3,169 \$383 51940 WORKMENS COMPENSATION \$289 \$115 \$311 \$305 (\$6) 51950 FEDERAL/STATE UNEMPLOYMENT \$24 \$0 \$0 \$0 \$0 53430 LAW ENFORCEMENT SUPPLIES \$2,368 \$0 \$1,500 \$1,000 (\$500) 53995 UNIFORMS \$0 \$0 \$126 \$300 \$174 62955 INTERNET SERVICES \$0 \$0 \$126 \$300 \$174 64850 PRINTING SERVICES \$0 \$0 \$1 \$411 \$410 64850 PRINTING SERVICES \$0 \$0 \$1 \$400 \$399 65180 RADIO MAINTENANCE \$0 \$0 \$1 \$400 \$399 65815 SOFTWARE MAINTENANCE (ANNUAL) \$0 \$0 \$1 \$500 \$499 <	50206	CONSTABLE-APPT'D TEMPORARY	\$7,296	\$0	\$0	\$0	\$0
51930 RETIREMENT \$2,570 \$1,072 \$2,786 \$3,169 \$383 51940 WORKMENS COMPENSATION \$289 \$115 \$311 \$305 (\$6) 51950 FEDERAL/STATE UNEMPLOYMENT \$24 \$0 \$0 \$0 \$0 53430 LAW ENFORCEMENT SUPPLIES \$2,368 \$0 \$1,500 \$1,000 (\$500) 53995 UNIFORMS \$0 \$0 \$126 \$300 \$174 62955 INTERNET SERVICES \$0 \$0 \$126 \$300 \$174 64850 PRINTING SERVICES \$0 \$0 \$1 \$411 \$410 64850 PRINTING SERVICES \$0 \$0 \$1 \$200 \$199 65180 RADIO MAINTENANCE \$0 \$0 \$1 \$400 \$399 65835 SOFTWARE MAINTENANCE (ANNUAL) \$0 \$0 \$1 \$500 \$800 66316 TRAINING TRAVEL OUT OF COUNTY \$0 \$0 \$1 \$1 \$0 </td <td>51710</td> <td>AUTO ALLOWANCE</td> <td>\$7,463</td> <td>\$2,962</td> <td>\$7,700</td> <td>\$7,700</td> <td>\$0</td>	51710	AUTO ALLOWANCE	\$7,463	\$2,962	\$7,700	\$7,700	\$0
51940 WORKMENS COMPENSATION \$289 \$115 \$311 \$305 (\$6) 51950 FEDERAL/STATE UNEMPLOYMENT \$24 \$0 \$0 \$0 \$0 53430 LAW ENFORCEMENT SUPPLIES \$2,368 \$0 \$1,500 \$1,000 (\$500) \$0 53995 UNIFORMS \$0 \$0 \$126 \$300 \$174 \$0 \$0 \$10 \$174 \$0 \$0 \$0 \$174 \$0 \$0 \$0 \$174 \$0 \$0 \$0 \$0 \$0 \$174 \$0 \$	51910	SOCIAL SECURITY	\$1,743	\$721	\$1,875	\$1,913	\$38
51950 FEDERAL/STATE UNEMPLOYMENT \$24 \$0 \$0 \$0 \$0 53430 LAW ENFORCEMENT SUPPLIES \$2,368 \$0 \$1,500 \$1,000 (\$500) 53995 UNIFORMS \$0 \$0 \$126 \$300 \$174 62955 INTERNET SERVICES \$0 \$0 \$1 \$411 \$410 64950 MISCELLANEOUS \$0 \$0 \$1 \$411 \$410 64850 PRINTING SERVICES \$0 \$0 \$1 \$200 \$199 65180 RADIO MAINTENANCE \$0 \$0 \$1 \$400 \$399 65835 SOFTWARE MAINTENANCE (ANNUAL) \$0 \$0 \$1 \$500 \$800 66316 TRAINING TRAVEL OUT OF COUNTY \$0 \$0 \$1 \$500 \$499 70750 CAPITAL OUTLAY \$0 \$0 \$1 \$1 \$0 71650 EQUIPMENT \$5,488 \$0 \$400 \$1,000 \$600 7	51930	RETIREMENT	\$2,570	\$1,072	\$2,786	\$3,169	\$383
53430 LAW ENFORCEMENT SUPPLIES \$2,368 \$0 \$1,500 \$1,000 (\$500) 53995 UNIFORMS \$0 \$0 \$126 \$300 \$174 62955 INTERNET SERVICES \$600 \$600 \$600 63920 MISCELLANEOUS \$0 \$0 \$1 \$411 \$410 64850 PRINTING SERVICES \$0 \$0 \$1 \$200 \$199 65180 RADIO MAINTENANCE \$0 \$0 \$1 \$400 \$399 65835 SOFTWARE MAINTENANCE (ANNUAL) \$0 \$0 \$1 \$500 \$800 66316 TRAINING TRAVEL OUT OF COUNTY \$0 \$0 \$1 \$500 \$499 70750 CAPITAL OUTLAY \$0 \$0 \$1 \$1 \$0 71650 EQUIPMENT \$5,488 \$0 \$400 \$1,000 \$600 72500 EQUIPMENT-RADIO \$1 \$1 \$1 \$1	51940	WORKMENS COMPENSATION	\$289	\$115	\$311	\$305	(\$6)
53995 UNIFORMS \$0 \$0 \$126 \$300 \$174	51950	FEDERAL/STATE UNEMPLOYMENT	\$24	\$0	\$0	\$0	\$0
62955 INTERNET SERVICES \$600 \$600 63920 MISCELLANEOUS \$0 \$0 \$1 \$411 \$410 64850 PRINTING SERVICES \$0 \$0 \$1 \$200 \$199 65180 RADIO MAINTENANCE \$0 \$0 \$1 \$400 \$399 65835 SOFTWARE MAINTENANCE (ANNUAL) \$800 \$80 \$800 66316 TRAINING TRAVEL OUT OF COUNTY \$0 \$0 \$1 \$500 \$499 70750 CAPITAL OUTLAY \$0 \$0 \$1 \$1 \$0 71650 EQUIPMENT \$5,488 \$0 \$400 \$1,000 \$600 72500 EQUIPMENT-RADIO \$1 \$1 \$1 \$1	53430	LAW ENFORCEMENT SUPPLIES	\$2,368	\$0	\$1,500	\$1,000	(\$500)
63920 MISCELLANEOUS \$0 \$1 \$411 \$410 64850 PRINTING SERVICES \$0 \$0 \$1 \$200 \$199 65180 RADIO MAINTENANCE \$0 \$0 \$1 \$400 \$399 65835 SOFTWARE MAINTENANCE (ANNUAL) \$800 \$800 \$800 66316 TRAINING TRAVEL OUT OF COUNTY \$0 \$0 \$1 \$500 \$499 70750 CAPITAL OUTLAY \$0 \$0 \$1 \$1 \$0 71650 EQUIPMENT \$5,488 \$0 \$400 \$1,000 \$600 72500 EQUIPMENT-RADIO \$1 \$1 \$1 \$1 \$1	53995	UNIFORMS	\$0	\$0	\$126	\$300	\$174
64850 PRINTING SERVICES \$0 \$0 \$1 \$200 \$199 65180 RADIO MAINTENANCE \$0 \$0 \$1 \$400 \$399 65835 SOFTWARE MAINTENANCE (ANNUAL) \$800 \$800 66316 TRAINING TRAVEL OUT OF COUNTY \$0 \$0 \$1 \$500 \$499 70750 CAPITAL OUTLAY \$0 \$0 \$1 \$1 \$0 71650 EQUIPMENT \$5,488 \$0 \$400 \$1,000 \$600 72500 EQUIPMENT-RADIO \$1 \$1 \$1	62955	INTERNET SERVICES				\$600	\$600
65180 RADIO MAINTENANCE \$0 \$0 \$1 \$400 \$399 65835 SOFTWARE MAINTENANCE (ANNUAL) \$800 \$800 66316 TRAINING TRAVEL OUT OF COUNTY \$0 \$0 \$1 \$500 \$499 70750 CAPITAL OUTLAY \$0 \$0 \$1 \$1 \$0 71650 EQUIPMENT \$5,488 \$0 \$400 \$1,000 \$600 72500 EQUIPMENT-RADIO \$1 \$1 \$1	63920	MISCELLANEOUS	\$0	\$0	\$1	\$411	\$410
65835 SOFTWARE MAINTENANCE (ANNUAL) \$800 \$800 66316 TRAINING TRAVEL OUT OF COUNTY \$0 \$0 \$1 \$500 \$499 70750 CAPITAL OUTLAY \$0 \$0 \$1 \$1 \$0 71650 EQUIPMENT \$5,488 \$0 \$400 \$1,000 \$600 72500 EQUIPMENT-RADIO \$1 \$1 \$1	64850	PRINTING SERVICES	\$0	\$0	\$1	\$200	\$199
66316 TRAINING TRAVEL OUT OF COUNTY \$0 \$0 \$1 \$500 \$499 70750 CAPITAL OUTLAY \$0 \$0 \$1 \$1 \$0 71650 EQUIPMENT \$5,488 \$0 \$400 \$1,000 \$600 72500 EQUIPMENT-RADIO \$1 \$1 \$1	65180	RADIO MAINTENANCE	\$0	\$0	\$1	\$400	\$399
70750 CAPITAL OUTLAY \$0 \$0 \$1 \$1 \$0 71650 EQUIPMENT \$5,488 \$0 \$400 \$1,000 \$600 72500 EQUIPMENT-RADIO \$1 \$1 \$1	65835	SOFTWARE MAINTENANCE (ANNUAL)				\$800	\$800
71650 EQUIPMENT \$5,488 \$0 \$400 \$1,000 \$600 72500 EQUIPMENT-RADIO \$1,488 \$1	66316	TRAINING TRAVEL OUT OF COUNTY	\$0	\$0	\$1	\$500	\$499
72500 EQUIPMENT-RADIO \$1 \$1	70750	CAPITAL OUTLAY	\$0	\$0	\$1	\$1	\$0
	71650	EQUIPMENT	\$5,488	\$0	\$400	\$1,000	\$600
TOTAL CONSTABLE-PRECINCT #3 \$35,267 \$11,334 \$31,511 \$35,612 \$4,101	72500	EQUIPMENT-RADIO				\$1	\$1_
	TOTAL CONSTABLE-PRE	ECINCT #3	\$35,267	\$11,334	\$31,511	\$35,612	\$4,101

Tuesday, August 10, 2021 Page 17 of 225

FUND NUMBER: 1000 FUND NAME: GENERAL FUND

DEPARTMENT NUMBER: 610 DEPARTMENT NAME: CONSTABLE-PRECINCT #4

ACCOUNT NUMBER	ACCOUNT NAME	2020 ACTUAL	2021 ACTUAL TO DATE	2021 BUDGET	2022 BUDGET	2022 INCREASE (DECREASE)
50205	CONSTABLE	\$16,051	\$6,141	\$16,808	\$17,312	\$504
51710	AUTO ALLOWANCE	\$7,818	\$2,813	\$7,700	\$7,700	\$0
51910	SOCIAL SECURITY	\$1,826	\$685	\$1,875	\$1,913	\$38
51930	RETIREMENT	\$2,693	\$1,018	\$2,786	\$3,169	\$383
51940	WORKMENS COMPENSATION	\$303	\$109	\$311	\$305	(\$6)
53430	LAW ENFORCEMENT SUPPLIES	\$0	\$0	\$500	\$1,000	\$500
53995	UNIFORMS	\$0	\$0	\$251	\$300	\$49
62955	INTERNET SERVICES	\$0	\$0	\$500	\$600	\$100
63920	MISCELLANEOUS	\$0	\$460	\$500	\$411	(\$89)
64850	PRINTING SERVICES	\$0	\$0	\$100	\$200	\$100
65180	RADIO MAINTENANCE	\$0	\$0	\$200	\$400	\$200
65835	SOFTWARE MAINTENANCE (ANNUAL)	\$0	\$162	\$700	\$800	\$100
66316	TRAINING TRAVEL OUT OF COUNTY	\$0	\$0	\$500	\$500	\$0
70750	CAPITAL OUTLAY				\$1	\$1
71650	EQUIPMENT	\$0	\$3,545	\$4,000	\$1,000	(\$3,000)
72500	EQUIPMENT-RADIO				\$1	\$1
AL CONSTABLE-PRE	ECINCT #4	\$28,691	\$14,935	\$36,731	\$35,612	(\$1,119)

Tuesday, August 10, 2021 Page 18 of 225

FUND NUMBER: 1000 FUND NAME: GENERAL FUND

DEPARTMENT NUMBER: 620 DEPARTMENT NAME: CONSTABLE-PRECINCT #5

ACCOUNT NUMBER	ACCOUNT NAME	2020 ACTUAL	2021 ACTUAL TO DATE	2021 BUDGET	2022 BUDGET	2022 INCREASE (DECREASE)
50205	CONSTABLE	\$15,808	\$6,465	\$16,808	\$17,312	\$504
51710	AUTO ALLOWANCE	\$7,700	\$2,962	\$7,700	\$7,700	\$0
51910	SOCIAL SECURITY	\$1,798	\$721	\$1,875	\$1,913	\$38
51930	RETIREMENT	\$2,652	\$1,072	\$2,786	\$3,169	\$383
51940	WORKMENS COMPENSATION	\$298	\$115	\$311	\$305	(\$6)
53430	LAW ENFORCEMENT SUPPLIES	\$3,156	\$0	\$250	\$1,000	\$750
53995	UNIFORMS				\$300	\$300
62955	INTERNET SERVICES				\$600	\$600
63920	MISCELLANEOUS	\$0	\$0	\$2,500	\$411	(\$2,089)
64850	PRINTING SERVICES	\$0	\$0	\$200	\$200	\$0
65180	RADIO MAINTENANCE	\$0	\$0	\$250	\$400	\$150
65835	SOFTWARE MAINTENANCE (ANNUAL)				\$800	\$800
66316	TRAINING TRAVEL OUT OF COUNTY	\$0	\$0	\$1	\$500	\$499
70750	CAPITAL OUTLAY				\$1	\$1
71650	EQUIPMENT				\$1	\$1
72500	EQUIPMENT-RADIO	\$0	\$0	\$750	\$1,000	\$250
CONSTABLE-PRE	ECINCT #5	\$31,412	\$11,334	\$33,431	\$35,612	\$2,181

Tuesday, August 10, 2021 Page 19 of 225

FUND NUMBER: 1000 FUND NAME: GENERAL FUND

DEPARTMENT NUMBER: 240 DEPARTMENT NAME: CONTINGENCIES

DELAK IMENI UNWREK	: 24U DEPARIMENT NAME: CUNT	INDENLIE2				
ACCOUNT NUMBER	ACCOUNT NAME	2020 ACTUAL	2021 ACTUAL TO DATE	2021 BUDGET	2022 BUDGET	2022 INCREASE (DECREASE)
51797	EMERGENCY CLOSURE PAY-ESSENTIAL EMPLOYEES	\$0	\$0	\$5,000	\$5,000	\$0
51920	GROUP INSURANCE	(\$13)	(\$2)	\$185,000	\$200,000	\$15,000
51950	FEDERAL/STATE UNEMPLOYMENT	\$0	\$0	\$33,772	\$35,000	\$1,228
61495	COVID-19 PANDEMIC	\$0	\$0	\$1	\$1	\$0
62755	HURRICANE HARVEY PREP/RESPONSE/RECOVERY	\$0	\$0	\$0	\$0	\$0
63920	MISCELLANEOUS	\$0	\$0	\$5,000	\$5,000	\$0
63980	MISCELLANEOUS-CONT EDUC	\$0	\$0	\$5,000	\$5,000	\$0
66311	TRAINING/TRAVEL OFFICIALS-ELECT	\$615	\$0	\$3,001	\$3,000	(\$1)
66640	VACTION PAY UPON TERMINATION	\$0	\$0	\$5,000	\$5,000	\$0
CONTINGENCIES		\$602	(\$2)	\$241,774	\$258,001	\$16,227

Tuesday, August 10, 2021 Page 20 of 225

FUND NUMBER: 1000 FUND NAME: GENERAL FUND

DEPARTMENT NUMBER: 190 DEPARTMENT NAME: COUNTY AUDITOR

ACCOUNT NUMBER	ACCOUNT NAME	2020 ACTUAL	2021 ACTUAL TO DATE	2021 BUDGET	2022 BUDGET	2022 INCREASE (DECREASE)
50025	ASSISTANT COUNTY AUDITOR (COMPLIANCE)	\$133,264	\$52,543	\$136,611	\$140,709	\$4,098
50035	ASSISTANT COUNTY AUDITOR (PAYROLL/PURCH)	\$44,537	\$17,514	\$45,537	\$46,903	\$1,366
50215	COUNTY AUDITOR	\$72,391	\$28,227	\$73,391	\$75,593	\$2,202
50495	FIRST ASSISTANT COUNTY AUDITOR	\$56,362	\$22,062	\$57,362	\$59,083	\$1,721
51630	COMP TIME PAY	\$0	\$0	\$1	\$1	\$0
51740	VACATION PAY ON TERMINATION	\$0	\$0	\$1	\$1	\$0
51899	WORKERS COMP ADJUSTMENTS	\$0	\$0	\$1	\$1	\$0
51910	SOCIAL SECURITY	\$22,043	\$8,664	\$23,934	\$24,655	\$721
51920	GROUP INSURANCE	\$60,082	\$20,090	\$60,000	\$60,300	\$300
51930	RETIREMENT	\$34,595	\$13,683	\$35,579	\$40,834	\$5,255
51940	WORKMENS COMPENSATION	\$675	\$265	\$687	\$709	\$22
51950	FEDERAL/STATE UNEMPLOYMENT	\$675	\$277	\$721	\$741	\$20
53020	GENERAL OFFICE SUPPLIES	\$5,825	\$375	\$4,000	\$4,000	\$0
53030	PHOTO COPIES/SUPPLIES	\$0	\$0	\$1	\$1	\$0
54020	DUES	\$415	\$415	\$600	\$600	\$0
61240	CONTRACT SERVICES	\$0	\$0	\$1	\$1	\$0
63500	MACHINE MAINTENANCE	\$8,523	\$0	\$8,472	\$10,500	\$2,028
63920	MISCELLANEOUS	\$291	\$318	\$1,000	\$1,000	\$0
64670	PHYSICALS	\$0	\$0	\$1	\$1	\$0
64790	POSTAGE	\$1,481	\$0	\$1,000	\$1,000	\$0
66310	TRAINING REGISTRATION FEES/TRAVEL	\$462	\$0	\$5,000	\$5,000	\$0
66476	TRAVEL IN COUNTY	\$35	\$44	\$500	\$500	\$0
71648	EQUIPMENT-COMPUTER	\$0	\$0	\$1	\$1	\$0
71650	EQUIPMENT	\$573	\$0	\$500	\$500	\$0
72660	EQUIPMENT-SOFTWARE	\$5,288	\$0	\$1	\$1	\$0
COUNTY AUDITO	R	\$447,516	\$164,477	\$454,902	\$472,635	\$17,733

Tuesday, August 10, 2021 Page 21 of 225

FUND NUMBER: 1000 FUND NAME: GENERAL FUND

DEPARTMENT NUMBER: 250 DEPARTMENT NAME: COUNTY CLERK

ACCOUNT NUMBER	ACCOUNT NAME	2020 ACTUAL	2021 ACTUAL TO DATE	2021 BUDGET	2022 BUDGET	2022 INCREASE (DECREASE)
50135	CHIEF DEPUTY COUNTY CLERK	\$44,500	\$17,500	\$45,500	\$46,865	\$1,365
50225	COUNTY CLERK	\$69,706	\$27,195	\$70,706	\$72,827	\$2,121
50305	DEPUTY COUNTY CLERK I	\$122,364	\$48,217	\$125,364	\$129,125	\$3,761
50315	DEPUTY COUNTY CLERK II	\$38,989	\$15,380	\$39,989	\$41,189	\$1,200
51540	TEMPORARY	\$0	\$0	\$1	\$1	\$0
51545	PART-TIME EMPLOYEES	\$0	\$0	\$1	\$1	\$0
51613	OVERTIME BASE PAY	\$0	\$0	\$104	\$104	\$0
51616	OVERTIME PREMIUM PAY	\$0	\$0	\$61	\$61	\$0
51630	COMP TIME PAY	\$0	\$0	\$132	\$132	\$0
51700	MEAL ALLOWANCE	\$42	\$0	\$21	\$21	\$0
51740	VACATION PAY ON TERMINATION	\$0	\$0	\$920	\$920	\$0
51910	SOCIAL SECURITY	\$19,276	\$7,656	\$21,634	\$22,280	\$646
51920	GROUP INSURANCE	\$43,890	\$14,570	\$55,509	\$55,509	\$0
51930	RETIREMENT	\$31,156	\$12,313	\$32,153	\$36,901	\$4,748
51940	WORKMENS COMPENSATION	\$608	\$238	\$622	\$641	\$19
51950	FEDERAL/STATE UNEMPLOYMENT	\$453	\$187	\$487	\$502	\$15
53020	GENERAL OFFICE SUPPLIES	\$7,446	\$1,524	\$7,000	\$7,000	\$0
53030	PHOTO COPIES/SUPPLIES	\$0	\$0	\$2,800	\$2,800	\$0
54020	DUES	\$425	\$0	\$425	\$425	\$0
61340	COPY MACHINE LEASE	\$7,678	\$2,461	\$9,000	\$9,000	\$0
62878	INSURANCE-SURETY BONDS	\$159	\$0	\$160	\$160	\$0
63220	LEASE/RENTAL	\$482	\$139	\$1,800	\$1,800	\$0
	MACHINE MAINTENANCE	\$0	\$0	\$175	\$1	(\$174)
	MICROFILMING	\$0	\$0	\$1,000	\$1,000	\$0
	MISCELLANEOUS	\$209	\$0	\$150	\$324	\$174
	POSTAGE	\$3,003	\$0	\$3,000	\$3,000	\$0
	TRAINING TRAVEL OUT OF COUNTY	\$962	\$768	\$4,550	\$4,550	\$0
	TRAINING-REGISTRATION FEES	\$1,640	\$1,240	\$3,250	\$3,250	\$0
	TRAVEL IN COUNTY	\$0	\$0	\$1	\$1	\$0
	CAPITAL OUTLAY	\$2,090	\$0	\$1,350	\$1,350	\$0
	EQUIPMENT	\$4,293	\$0	\$5,600	\$5,600	\$0
	EQUIPMENT-TYPEWRITER	\$0	\$0	\$1	\$1	\$0
COUNTY CLERK		\$399,370	\$149,387	\$433,466	\$447,341	\$13,875

Tuesday, August 10, 2021 Page 22 of 225

FUND NUMBER: 1000 FUND NAME: GENERAL FUND

DEPARTMENT NUMBER: 400 DEPARTMENT NAME: COUNTY COURT

DEL VIVINEUL HOMOEN	. 700 DELAKTI	ILMI MAML. GOOMII GOOMI				
ACCOUNT NUMBER	ACCOUNT NAME	2020 ACTUAL	2021 ACTUAL TO DATE	2021 BUDGET	2022 BUDGET	2022 INCREASE (DECREASE)
61460	COURT REPORTER-SPECIAL	\$0	\$0	\$150	\$150	\$0
61640	DEFENSE ATTORNEY IN LUNACY	\$0	\$0	\$200	\$200	\$0
63380	LEGAL SERVICES-COURT APPOINTED	\$0	\$0	\$400	\$400	\$0
63800	MENTAL COMMITTMENT SERVICES	\$1,389	\$0	\$15,000	\$15,000	\$0
AL COUNTY COURT		\$1,389	\$0	\$15,750	\$15,750	\$0

Tuesday, August 10, 2021 Page 23 of 225

FUND NUMBER: 1000 FUND NAME: GENERAL FUND

DEPARTMENT NUMBER: 410 DEPARTMENT NAME: COUNTY COURT-AT-LAW

ACCOUNT NUMBER	ACCOUNT NAME	2020 ACTUAL	2021 ACTUAL TO DATE	2021 BUDGET	2022 BUDGET	2022 INCREASE (DECREASE)
50245	COUNTY COURT-AT-LAW JUDGE	\$179,795	\$69,537	\$180,795	\$186,219	\$5,424
50285	COURT REPORTER/COORDINATOR	\$60,340	\$21,233	\$61,340	\$63,180	\$1,840
51533	JURORS-PETIT	\$160	\$0	\$7,500	\$7,500	\$0
51537	BAILIFF-PART-TIME	\$2,077	\$904	\$2,102	\$2,102	\$0
51540	TEMPORARY	\$0	\$0	\$1	\$1	\$0
51545	PART-TIME EMPLOYEES	\$0	\$0	\$1	\$1	\$0
51740	VACATION PAY ON TERMINATION	\$0	\$2,992	\$2,992	\$1	(\$2,991)
51910	SOCIAL SECURITY	\$15,471	\$7,038	\$15,097	\$15,317	\$220
51920	GROUP INSURANCE	\$25,375	\$8,484	\$63,993	\$63,993	\$0
51922	GRP INSUR. CORR. SUSPENSE		\$199	\$0	\$0	\$0
51930	RETIREMENT	\$27,324	\$10,763	\$28,622	\$32,816	\$4,194
51940	WORKMENS COMPENSATION	\$555	\$217	\$574	\$588	\$14
51950	FEDERAL/STATE UNEMPLOYMENT	\$137	\$58	\$163	\$167	\$4
53020	GENERAL OFFICE SUPPLIES	\$1,177	\$227	\$1,000	\$1,000	\$0
53030	PHOTO COPIES/SUPPLIES	\$0	\$0	\$300	\$300	\$0
54020	DUES	\$465	\$0	\$750	\$750	\$0
60050	ADULT ASSIGNED-ATTORNEY FEES	\$27,194	\$10,019	\$31,601	\$31,601	\$0
60051	ADULT ASSIGNED-INVESTIGATION EXPENSE	\$0	\$0	\$251	\$251	\$0
60052	ADULT ASSIGNED-EXPERT WITNESS EXPENSE	\$0	\$0	\$2,700	\$2,700	\$0
60053	ADULT ASSIGNED-OTHER LITIGATION EXPENSES	\$6	\$3	\$474	\$474	\$0
61490	COURT REPORTER-SUBSTITUTE	\$0	\$0	\$1,500	\$1,500	\$0
62960	INTERPRETER SERVICES		\$0	\$1	\$1	\$0
63050	JUDICIARY FUND EXPENDITURES	\$0	\$0	\$1,500	\$1,500	\$0
63070	JUVENILE ASSIGNED-ATTORNEY FEES	\$0	\$0	\$25	\$25	\$0
63380	LEGAL SERVICES-COURT APPOINTED	\$38,169	\$23,083	\$55,195	\$55,195	\$0
63500	MACHINE MAINTENANCE	\$1,343	\$270	\$750	\$750	\$0
64790	POSTAGE	\$0	\$0	\$100	\$100	\$0
66192	TELEPHONE SERVICES	\$0	\$0	\$1,094	\$1,094	\$0
66316	TRAINING TRAVEL OUT OF COUNTY	\$623	\$0	\$2,100	\$2,100	\$0
66322	TRAINING-REGISTRATION FEES	\$545	\$65	\$770	\$770	\$0
70500	BOOKS-LAW	\$170	\$0	\$800	\$800	\$0
72350	EQUIPMENT-OFFICE	\$10,973	\$0	\$7,495	\$7,495	\$0
COUNTY COURT	-AT-LAW	\$391,898	\$155,092	\$471,586	\$480,291	\$8,705

Tuesday, August 10, 2021 Page 24 of 225

FUND NUMBER: 1000 FUND NAME: GENERAL FUND

DEPARTMENT NUMBER: 260 DEPARTMENT NAME: COUNTY JUDGE

ACCOUNT NUMBER	ACCOUNT NAME	2020 ACTUAL	2021 ACTUAL TO DATE	2021 BUDGET	2022 BUDGET	2022 INCREASE (DECREASE)
50255	COUNTY JUDGE	\$79,641	\$31,016	\$80,641	\$83,060	\$2,419
50780	OFFICE MANAGER - COUNTY JUDGE	\$44,500	\$17,500	\$45,500	\$46,865	\$1,365
51540	TEMPORARY	\$0	\$0	\$1	\$1	\$0
51545	PART-TIME EMPLOYEES	\$0	\$0	\$1	\$1	\$0
51700	MEAL ALLOWANCE	\$0	\$0	\$1	\$1	\$0
51710	AUTO ALLOWANCE	\$7,700	\$2,962	\$7,700	\$7,700	\$0
51910	SOCIAL SECURITY	\$10,026	\$3,874	\$10,239	\$10,528	\$289
51920	GROUP INSURANCE	\$8,184	\$2,740	\$29,367	\$29,367	\$0
51930	RETIREMENT	\$14,872	\$5,853	\$15,217	\$17,437	\$2,220
51940	WORKMENS COMPENSATION	\$290	\$113	\$294	\$303	\$9
51950	FEDERAL/STATE UNEMPLOYMENT	\$98	\$40	\$105	\$108	\$3
53020	GENERAL OFFICE SUPPLIES	\$869	\$137	\$1,110	\$1,110	\$0
53030	PHOTO COPIES/SUPPLIES	\$0	\$0	\$300	\$300	\$0
53110	COMPUTER SUPPLIES	\$285	\$0	\$1	\$1	\$0
54010	DUES & SUBSCRIPTIONS	\$0	\$0	\$500	\$500	\$0
54030	PUBLICATIONS	\$218	\$218	\$500	\$500	\$0
63500	MACHINE MAINTENANCE	\$0	\$0	\$200	\$200	\$0
63920	MISCELLANEOUS	\$3	\$0	\$500	\$500	\$0
64790	POSTAGE	\$0	\$0	\$50	\$50	\$0
66192	TELEPHONE SERVICES	\$0	\$0	\$900	\$900	\$0
66310	TRAINING REGISTRATION FEES/TRAVEL	\$1,362	\$50	\$2,500	\$2,500	\$0
66316	TRAINING TRAVEL OUT OF COUNTY	\$781	\$775	\$3,500	\$3,500	\$0
66498	TRAVEL OUT OF COUNTY	\$159	\$0	\$2,000	\$2,000	\$0
72350	EQUIPMENT-OFFICE	\$1,183	\$0	\$2,000	\$2,000	\$0
TOTAL COUNTY JUDGE		\$170,171	\$65,278	\$203,127	\$209,432	\$6,305

Tuesday, August 10, 2021 Page 25 of 225

FUND NUMBER: 1000 FUND NAME: GENERAL FUND

DEPARTMENT NUMBER: 200 DEPARTMENT NAME: COUNTY TAX COLLECTOR

ACCOUNT NUMBER	ACCOUNT NAME	2020 ACTUAL	2021 ACTUAL TO DATE	2021 BUDGET	2022 BUDGET	2022 INCREASE (DECREASE)
50175	CHIEF DEPUTY TAX ASSESSOR/COLLECTOR	\$0	\$17,510	\$45,526	\$46,892	\$1,366
50385	DEPUTY TAX ASSESSOR/COLLECTOR	\$120,011	\$32,145	\$83,576	\$86,083	\$2,507
50915	TAX ASSESSOR/COLLECTOR	\$70,660	\$27,562	\$71,660	\$73,810	\$2,150
51540	TEMPORARY	\$0	\$0	\$553	\$553	\$0
51545	PART-TIME EMPLOYEES	\$0	\$0	\$7,146	\$7,146	\$0
51700	MEAL ALLOWANCE	\$0	\$0	\$1	\$1	\$0
51910	SOCIAL SECURITY	\$13,906	\$5,616	\$15,948	\$16,408	\$460
51920	GROUP INSURANCE	\$32,288	\$11,263	\$31,873	\$31,873	\$0
51930	RETIREMENT	\$21,513	\$8,780	\$23,702	\$27,105	\$3,403
51940	WORKMENS COMPENSATION	\$420	\$170	\$459	\$472	\$13
51950	FEDERAL/STATE UNEMPLOYMENT	\$306	\$114	\$314	\$324	\$10
53020	GENERAL OFFICE SUPPLIES	\$2,155	\$1,152	\$4,000	\$4,000	\$0
53030	PHOTO COPIES/SUPPLIES	\$0	\$0	\$1	\$1	\$0
54020	DUES	\$225	\$275	\$400	\$400	\$0
61340	COPY MACHINE LEASE	\$1,782	\$598	\$4,100	\$4,100	\$0
61700	DELINQUENT TAX ATTORNEY FEES	\$71,321	\$10,928	\$36,500	\$36,500	\$0
62878	INSURANCE-SURETY BONDS	\$200	\$0	\$500	\$500	\$0
63500	MACHINE MAINTENANCE	\$1,012	\$1,300	\$1,300	\$1,300	\$0
64790	POSTAGE	\$2,030	\$666	\$4,000	\$4,000	\$0
65015	PROCESSING FEES-CREDIT/DEBIT CARDS	\$0	\$0	\$400	\$400	\$0
66192	TELEPHONE SERVICES	\$0	\$0	\$120	\$120	\$0
66310	TRAINING REGISTRATION FEES/TRAVEL	\$0	\$0	\$2,000	\$2,000	\$0
66476	TRAVEL IN COUNTY	\$0	\$0	\$1,000	\$1,000	\$0
66498	TRAVEL OUT OF COUNTY	\$1,157	\$0	\$1,500	\$1,500	\$0
70750	CAPITAL OUTLAY	\$0	\$0	\$1,700	\$1,700	\$0
COUNTY TAX CO	LLECTOR	\$338,985	\$118,078	\$338,279	\$348,188	\$9,909

Tuesday, August 10, 2021 Page 26 of 225

FUND NUMBER: 1000 FUND NAME: GENERAL FUND

DEPARTMENT NUMBER: 210 DEPARTMENT NAME: COUNTY TREASURER

ACCOUNT NUMBER	ACCOUNT NAME	2020 ACTUAL	2021 ACTUAL TO DATE	2021 BUDGET	2022 BUDGET	2022 INCREASE (DECREASE)
50145	CHIEF DEPUTY COUNTY TREASURER	\$43,785	\$17,225	\$44,785	\$46,129	\$1,344
50265	COUNTY TREASURER	\$69,706	\$27,195	\$70,706	\$72,827	\$2,121
50325	DEPUTY COUNTY TREASURER	\$75,426	\$30,889	\$80,312	\$84,283	\$3,971
51540	TEMPORARY	\$0	\$0	\$1	\$1	\$0
51630	COMP TIME PAY	\$2,250	\$0	\$1	\$1	\$0
51740	VACATION PAY ON TERMINATION	\$0	\$0	\$1	\$1	\$0
51910	SOCIAL SECURITY	\$13,166	\$5,202	\$14,979	\$15,548	\$569
51920	GROUP INSURANCE	\$41,931	\$14,264	\$36,388	\$36,388	\$0
51930	RETIREMENT	\$21,564	\$8,563	\$22,262	\$25,750	\$3,488
51940	WORKMENS COMPENSATION	\$421	\$166	\$432	\$447	\$15
51950	FEDERAL/STATE UNEMPLOYMENT	\$267	\$111	\$288	\$300	\$12
53020	GENERAL OFFICE SUPPLIES	\$3,222	\$717	\$3,250	\$3,250	\$0
54020	DUES	\$175	\$175	\$450	\$450	\$0
62878	INSURANCE-SURETY BONDS	\$375	\$375	\$450	\$450	\$0
63290	LEGAL NOTICES	\$217	\$0	\$100	\$100	\$0
63500	MACHINE MAINTENANCE	\$4,190	\$1,005	\$5,000	\$5,000	\$0
63920	MISCELLANEOUS	\$0	\$0	\$200	\$200	\$0
64605	PENALTY/LATE FEE-IRS	\$0	\$0	\$1	\$1	\$0
64790	POSTAGE	\$1,555	\$1,560	\$5,000	\$5,000	\$0
65710	SALES TAX PERMIT	\$0	\$0	\$1	\$1	\$0
66310	TRAINING REGISTRATION FEES/TRAVEL	\$150	\$255	\$850	\$850	\$0
66316	TRAINING TRAVEL OUT OF COUNTY	\$0	\$0	\$3,000	\$3,000	\$0
66448	TRAVEL ADVANCE SUSPENSE		\$696	\$0	\$0	\$0
66476	TRAVEL IN COUNTY	\$0	\$0	\$1	\$1	\$0
71648	EQUIPMENT-COMPUTER	\$1,599	\$0	\$1,336	\$1,336	\$0
71650	EQUIPMENT	\$0	\$664	\$664	\$664	\$0

Tuesday, August 10, 2021 Page 27 of 225

FUND NUMBER: 1000 FUND NAME: GENERAL FUND

DEPARTMENT NUMBER: 160 DEPARTMENT NAME: DEBT SERVICE

DEFAILMENT NUMBER	. 100	DEFARIMENT NAME. DEDI GERVIGE				
ACCOUNT NUMBER	ACCOUNT NAME	2020 ACTUA	2021 ACTUAL TO DATE	2021 BUDGET	2022 BUDGET	2022 INCREASE (DECREASE)
62900	INTEREST	\$4,	30 \$0	\$10,447	\$8,456	(\$1,991)
64873	PRINCIPAL-CAPITAL LEASES	\$169,	\$85 \$0	\$67,570	\$69,660	\$2,090
OTAL DEBT SERVICE		\$174	315 \$0	\$78,017	\$78,116	\$99

Tuesday, August 10, 2021 Page 28 of 225

FUND NUMBER: 1000 FUND NAME: GENERAL FUND

DEPARTMENT NUMBER: 510 DEPARTMENT NAME: DISTRICT ATTORNEY

ACCOUNT NUMBER		2020 ACTUAL	2021 ACTUAL TO DATE	2021 BUDGET	2022 BUDGET	2022 INCREASE (DECREASE)
50055	ASSISTANT DISTRICT ATTORNEY	\$163,935	\$62,500	\$166,512	\$171,507	\$4,995
50425	DISTRICT ATTORNEY	\$10,500	\$4,039	\$10,500	\$10,815	\$315
50505	FIRST ASSISTANT DISTRICT ATTORNEY	\$99,734	\$38,522	\$100,157	\$103,162	\$3,005
50575	INVESTIGATOR (DISTRICT ATTORNEY)	\$60,200	\$23,539	\$61,200	\$63,036	\$1,836
50645	LEGAL SECRETARY - D.A.	\$214,243	\$84,324	\$219,243	\$225,820	\$6,577
50925	VICTIM ASSISTANCE COORD./LEGAL ASSISTANT	\$50,533	\$19,820	\$51,533	\$53,079	\$1,546
51545	PART-TIME EMPLOYEES	\$0	\$0	\$1	\$1	\$0
51613	OVERTIME BASE PAY	\$0	\$0	\$607	\$607	\$0
51616	OVERTIME PREMIUM PAY	\$0	\$0	\$1	\$1	\$0
51620	ADDITIONAL PAY-REGULAR RATE	\$0	\$0	\$1	\$1	\$0
51630	COMP TIME PAY	\$0	\$0	\$28	\$28	\$0
51640	LONGEVITY PAY	\$7,390	\$1,550	\$9,120	\$9,120	\$0
51642	LONGEVITY PAID BY STATE	(\$7,390)	(\$1,550)	(\$9,120)	(\$9,120)	\$0
51700	MEAL ALLOWANCE	\$0	\$0	\$400	\$400	\$0
51740	VACATION PAY ON TERMINATION	\$713	\$0	\$1,763	\$1,763	\$0
51910	SOCIAL SECURITY	\$43,873	\$16,710	\$47,509	\$48,909	\$1,400
51920	GROUP INSURANCE	\$88,672	\$31,883	\$94,237	\$94,237	\$0
51930	RETIREMENT	\$67,337	\$26,180	\$70,613	\$81,004	\$10,391
51940	WORKMENS COMPENSATION	\$1,946	\$742	\$2,009	\$2,037	\$28
51950	FEDERAL/STATE UNEMPLOYMENT	\$1,313	\$530	\$1,403	\$1,446	\$43
53020	GENERAL OFFICE SUPPLIES	\$10,502	\$1,098	\$12,000	\$12,000	\$0
53030	PHOTO COPIES/SUPPLIES	\$1,285	\$132	\$2,500	\$2,500	\$0
53440	GRAND JURY SUPPLIES	\$128	\$0	\$300	\$300	\$0
54020	DUES	\$2,525	\$165	\$1,950	\$1,950	\$0
60190	APPEALS	\$3,300	\$0	\$3,163	\$3,163	\$0
61340	COPY MACHINE LEASE	\$2,629	\$657	\$3,000	\$3,000	\$0
61460	COURT REPORTER-SPECIAL	\$0	\$0	\$2,500	\$2,500	\$0
62871	INSURANCE	\$5,633	\$0	\$5,572	\$5,572	\$0
62874	INSURANCE-NOTARY BONDS	\$0	\$0	\$150	\$150	\$0
62960	INTERPRETER SERVICES	\$0	\$0	\$2,500	\$2,500	\$0
63350	LEGAL SERVICES	\$1,100	\$300	\$1,200	\$1,200	\$0
63500	MACHINE MAINTENANCE	\$0	\$65	\$1,276	\$1,276	\$0
64320	OTHER SERVICES	\$5,045	\$451	\$6,000	\$6,000	\$0
64790	POSTAGE	\$1,207	\$279	\$3,110	\$3,110	\$0
66192	TELEPHONE SERVICES	\$0	\$0	\$300	\$300	\$0
66310	TRAINING REGISTRATION FEES/TRAVEL	\$1,340	\$0	\$6,850	\$6,850	\$0
66316	TRAINING TRAVEL OUT OF COUNTY	\$40	\$0	\$8,000	\$8,000	\$0
66360	TRANSCRIPTION SERVICES	\$2,363	\$0	\$5,000	\$5,000	\$0

Tuesday, August 10, 2021 Page 29 of 225

FUND NUMBER: 1000 FUND NAME: GENERAL FUND

DEPARTMENT NUMBER: 510 DEPARTMENT NAME: DISTRICT ATTORNEY

DEI AKTIMENT NOMO	LN. DID	DEI AKTIVIENT NAME. DIGITKIGT ATTOKNET				
ACCOUN NUMBE		2020 ACTUAL	2021 ACTUAL TO DATE	2021 BUDGET	2022 BUDGET	2022 INCREASE (DECREASE)
6647	6 TRAVEL IN COUNTY	\$160	\$0	\$500	\$500	\$0
6649	8 TRAVEL OUT OF COUNTY	\$293	\$0	\$1,500	\$1,500	\$0
6698	0 WITNESS FEES	(\$1,035)	\$0	\$7,500	\$7,500	\$0
6712	0 VEHICLE FUEL/OIL/SERVICE	\$2,354	\$329	\$3,500	\$3,500	\$0
7050	0 BOOKS-LAW	\$31,256	\$6,206	\$28,700	\$28,700	\$0
7165	0 EQUIPMENT	\$2,629	\$0	\$6,000	\$6,000	\$0
7266	0 EQUIPMENT-SOFTWARE	\$0	\$0	\$2,000	\$2,000	\$0
TAL DISTRICT ATTO	DRNEY	\$875,752	\$318,470	\$942,788	\$972,924	\$30,136

Tuesday, August 10, 2021 Page 30 of 225

FUND NUMBER: 1000 FUND NAME: GENERAL FUND

DEPARTMENT NUMBER: 420 DEPARTMENT NAME: DISTRICT CLERK

DEPARIMENT NUMBER	: 42U DEPARIMENT NAME: DISTR	ILI LLLKK				
ACCOUNT NUMBER	ACCOUNT NAME	2020 ACTUAL	2021 ACTUAL TO DATE	2021 BUDGET	2022 BUDGET	2022 INCREASE (DECREASE)
50155	CHIEF DEPUTY DISTRICT CLERK	\$44,500	\$17,500	\$45,500	\$46,865	\$1,365
50335	DEPUTY DISTRICT CLERK	\$65,508	\$25,926	\$70,956	\$73,084	\$2,128
50345	DEPUTY DISTRICT CLERK-CHILD SUPPORT SUPR	\$40,829	\$16,088	\$41,829	\$43,084	\$1,255
50355	DEPUTY DISTRICT CLERK-CRIMINAL/CHILD SUP	\$35,952	\$14,212	\$36,952	\$38,061	\$1,109
50435	DISTRICT CLERK	\$69,706	\$27,195	\$70,706	\$72,827	\$2,121
51540	TEMPORARY	\$2,476	\$0	\$5,204	\$5,204	\$0
51740	VACATION PAY ON TERMINATION	\$0	\$0	\$1,784	\$1,784	\$0
51910	SOCIAL SECURITY	\$18,438	\$7,186	\$21,880	\$21,490	(\$390)
51920	GROUP INSURANCE	\$65,186	\$22,727	\$62,212	\$62,212	\$0
51930	RETIREMENT	\$28,938	\$11,475	\$31,032	\$34,932	\$3,900
51940	WORKMENS COMPENSATION	\$570	\$222	\$589	\$618	\$29
51950	FEDERAL/STATE UNEMPLOYMENT	\$416	\$170	\$466	\$479	\$13
53020	GENERAL OFFICE SUPPLIES	\$5,970	\$1,840	\$5,871	\$5,871	\$0
53030	PHOTO COPIES/SUPPLIES	\$3,104	\$956	\$3,560	\$3,560	\$0
54020	DUES	\$125	\$0	\$250	\$250	\$0
62878	INSURANCE-SURETY BONDS	\$683	\$0	\$1	\$1	\$0
63500	MACHINE MAINTENANCE	\$0	\$0	\$4,701	\$4,701	\$0
64790	POSTAGE	\$6,091	\$0	\$4,000	\$4,000	\$0
66316	TRAINING TRAVEL OUT OF COUNTY	\$1,031	\$0	\$3,000	\$3,000	\$0
70750	CAPITAL OUTLAY	\$4,404	\$0	\$130	\$130	\$0
71648	EQUIPMENT-COMPUTER	\$11,347	\$0	\$11,350	\$11,350	\$0
71650	EQUIPMENT	\$0	\$0	\$750	\$750	\$0
71850	EQUIPMENT-FILE CABINET	\$0	\$0	\$1	\$1	\$0
72350	EQUIPMENT-OFFICE	\$0	\$0	\$1	\$1	\$0
72700	EQUIPMENT-STAMP/MAIL MACHINE	\$1,437	\$383	\$1,000	\$1,000	\$0
TAL DISTRICT CLERK		\$406,711	\$145,881	\$423,725	\$435,255	\$11,530

Tuesday, August 10, 2021 Page 31 of 225

FUND NUMBER: 1000 FUND NAME: GENERAL FUND

DEPARTMENT NUMBER: 430 DEPARTMENT NAME: DISTRICT COURT

ACCOUNT NUMBER	ACCOUNT NAME	2020 ACTUAL	2021 ACTUAL TO DATE	2021 BUDGET	2022 BUDGET	2022 INCREASE (DECREASE)
51533	JURORS-PETIT	\$1,620	\$0	\$12,500	\$12,500	\$0
51534	JURORS-GRAND	\$5,048	\$0	\$3,750	\$3,750	\$0
51535	JURY COMMISSIONERS	\$0	\$0	\$180	\$180	\$0
51536	BALIFF-TEMPORARY	\$0	\$0	\$1	\$1	\$0
51537	BALIFF-PART-TIME	\$3,017	\$1,362	\$12,524	\$12,524	\$0
51700	MEAL ALLOWANCE	\$153	\$0	\$500	\$500	\$0
51910	SOCIAL SECURITY	\$242	\$104	\$2,253	\$2,253	\$0
51930	RETIREMENT	\$340	\$155	\$3,348	\$3,732	\$384
51940	WORKMENS COMPENSATION	\$39	\$17	\$191	\$183	(\$8
51950	FEDERAL/STATE UNEMPLOYMENT	\$7	\$3	\$68	\$68	\$0
53020	GENERAL OFFICE SUPPLIES	\$162	\$172	\$233	\$233	\$0
53030	PHOTO COPIES/SUPPLIES	\$0	\$0	\$1	\$1	\$0
60050	ADULT ASSIGNED-ATTORNEY FEES	\$82,142	\$29,894	\$55,502	\$55,502	\$0
60051	ADULT ASSIGNED-INVESTIGATION EXPENSE	\$2,507	\$1,228	\$16,180	\$16,180	\$0
60052	ADULT ASSIGNED-EXPERT WITNESS EXPENSE	\$5,400	\$4,200	\$25,800	\$25,800	\$0
60053	ADULT ASSIGNED-OTHER LITIGATION EXPENSES	\$670	\$239	\$16,482	\$16,482	\$0
61270	CONTRIB. TO EXP CRT REPORTERS	\$57,310	\$58,619	\$58,619	\$58,619	\$0
61272	CONTRIB. TO EXP DIST. JUDGES	\$13,815	\$13,774	\$13,965	\$13,965	\$0
61278	CONTRIB TO EXP - JUDICIAL DIST	\$1,588	\$1,588	\$1,590	\$1,590	\$0
61460	COURT REPORTER-SPECIAL	\$3,351	\$480	\$4,000	\$4,000	\$0
62960	INTERPRETER SERVICES	\$460	\$450	\$738	\$738	\$0
63070	JUVENILE ASSIGNED-ATTORNEY FEES	\$0	\$0	\$1	\$1	\$0
63071	JUVENILE ASSIGNED-INVESTIGATION EXPENSE	\$0	\$0	\$1	\$1	\$0
63072	JUVENILE ASSIGNED-EXPERT WITNESS EXPENSE	\$0	\$0	\$1	\$1	\$0
63073	JUVENILE ASSIGNED-OTHER LITIGATION EXPEN	\$0	\$0	\$1	\$1	\$0
63380	LEGAL SERVICES-COURT APPOINTED	\$2,242	\$2,794	\$5,600	\$5,600	\$0
65405	REGIONAL PUBLIC DEFENDER CAPITAL CASES	\$8,829	\$8,829	\$11,101	\$11,101	\$0
65590	ROOM & BOARD-JURORS	\$0	\$0	\$500	\$500	\$0
65770	SHERIFF FEES-OTHER COUNTIES	\$0	\$0	\$200	\$200	\$0
66468	TRAVEL-COURT REPORTER-135TH	\$0	\$0	\$279	\$279	\$0
66470	TRAVEL-COURT REPORTER-24TH	\$0	\$0	\$235	\$235	\$0
66472	TRAVEL-COURT REPORTER-267TH	\$420	\$0	\$250	\$250	\$0
66474	TRAVEL-COURT REPORTER-ROVING	\$0	\$0	\$224	\$224	\$0
66502	TRAVEL-SPECIAL DISTRICT JUDGE	\$0	\$0	\$600	\$600	\$0
70750	CAPITAL OUTLAY	\$4,654	\$0	\$2,548	\$2,548	\$0
71755	EQUIPMENT-COURTROOM COPIER	\$0	\$0	\$1	\$1	\$0

Tuesday, August 10, 2021 Page 32 of 225

FUND NUMBER: 1000 FUND NAME: GENERAL FUND

DEPARTMENT NUMBER: 270 DEPARTMENT NAME: ELECTIONS

ACCOUNT NUMBER	ACCOUNT NAME	2020 ACTUAL	2021 ACTUAL TO DATE	2021 BUDGET	2022 BUDGET	2022 INCREASE (DECREASE)
50067	ASSISTANT ELECTIONS ADMINISTRATOR	\$38,075	\$15,029	\$39,075	\$40,247	\$1,172
50445	ELECTIONS ADMINISTRATOR	\$53,332	\$20,897	\$54,332	\$55,962	\$1,630
51540	TEMPORARY	\$4,052	\$3,971	\$7,153	\$7,153	\$0
51545	PART-TIME EMPLOYEES	\$38,894	\$8,966	\$54,250	\$54,250	\$0
51550	ELECTION JUDGES & CLERK	\$15,174	\$445	\$11,614	\$11,614	\$0
51613	OVERTIME BASE PAY	\$3,549	\$547	\$775	\$775	\$0
51616	OVERTIME PREMIUM PAY	\$1,775	\$273	\$414	\$414	\$0
51700	MEAL ALLOWANCE	\$0	\$0	\$12	\$12	\$0
51740	VACATION PAY ON TERMINATION	\$0	\$0	\$1	\$1	\$0
51910	SOCIAL SECURITY	\$11,016	\$3,474	\$12,825	\$13,038	\$213
51920	GROUP INSURANCE	\$18,526	\$6,128	\$41,977	\$41,977	\$0
51930	RETIREMENT	\$15,249	\$5,186	\$19,059	\$20,687	\$1,628
51940	WORKMENS COMPENSATION	\$335	\$111	\$346	\$345	(\$1)
51950	FEDERAL/STATE UNEMPLOYMENT	\$317	\$115	\$386	\$392	\$6
53020	GENERAL OFFICE SUPPLIES	\$3,349	\$685	\$2,471	\$2,471	\$0
53110	COMPUTER SUPPLIES	\$299	\$100	\$455	\$455	\$0
53361	ELECTION SUPPLIES	\$17,098	\$6,813	\$19,550	\$19,550	\$0
54020	DUES	\$0	\$150	\$300	\$300	\$0
60490	BUILDING RENTAL	\$0	\$0	\$300	\$300	\$0
60675	CHAPTER 19 EXPENDITURES	\$0	\$0	\$1	\$1	\$0
61240	CONTRACT SERVICES	\$0	\$0	\$300	\$300	\$0
61340	COPY MACHINE LEASE	\$2,034	\$441	\$1,800	\$1,800	\$0
62375	ELECTION SITE SUPPORT	\$0	\$0	\$4,675	\$4,675	\$0
63290	LEGAL NOTICES	\$417	\$0	\$1,000	\$1,000	\$0
63500	MACHINE MAINTENANCE	\$1,800	\$1,400	\$1,401	\$1,401	\$0
63501	MACHINE MAINTVOTING EQUIP.	\$21,305	\$0	\$23,873	\$23,873	\$0
64790	POSTAGE	\$5,047	\$521	\$2,522	\$2,522	\$0
65835	SOFTWARE MAINTENANCE (ANNUAL)		\$0	\$0	\$3,500	\$3,500
66040	SURETY BOND PREMIUMS	\$0	\$70	\$70	\$70	\$0
66192	TELEPHONE SERVICES	\$0	\$0	\$100	\$100	\$0
66310	TRAINING REGISTRATION FEES/TRAVEL	\$0	\$1,195	\$1,500	\$2,000	\$500
66476	TRAVEL IN COUNTY	\$0	\$0	\$100	\$100	\$0
66498	TRAVEL OUT OF COUNTY	\$110	\$1,200	\$2,000	\$4,000	\$2,000
70750	CAPITAL OUTLAY	\$9,709	\$1,183	\$1,586	\$1,586	\$0
72660	EQUIPMENT-SOFTWARE	\$0	\$0	\$2,149	\$1	(\$2,148)
ELECTIONS		\$261,461	\$78,900	\$308,372	\$316,872	\$8,500

Tuesday, August 10, 2021 Page 33 of 225

FUND NUMBER: 1000 FUND NAME: GENERAL FUND

DEPARTMENT NUMBER: 630 DEPARTMENT NAME: EMERGENCY MANAGEMENT

L 2021 BUDGET	2022 BUDGET	2022 INCREASE (DECREASE)
1 \$52,965	\$54,554	\$1,589
4 \$42,052	\$43,314	\$1,262
0 \$0	\$0	\$0
0 \$0	\$0	\$0
4 \$7,269	\$7,487	\$218
3 \$20,571	\$20,571	\$0
5 \$10,803	\$12,400	\$1,597
\$427	\$428	\$1
4 \$219	\$225	\$6
\$3,500	\$3,500	\$0
\$100	\$100	\$0
\$200	\$200	\$0
2 \$2,600	\$2,600	\$0
\$500	\$500	\$0
350	\$350	\$0
\$1,800	\$1,800	\$0
\$3,300	\$3,300	\$0
0 \$1	\$1	\$0
\$1,000	\$1,000	\$0
\$760	\$760	\$0
\$400	\$400	\$0
\$600	\$600	\$0
\$2,600	\$2,600	\$0
\$1,400	\$1,400	\$0
\$500	\$500	\$0
1 \$2,000	\$2,000	\$0
\$4,500	\$4,500	\$0
3 \$3,000	\$3,000	\$0
0 \$1	\$1	\$0
	• •	O \$1 \$1

Tuesday, August 10, 2021 Page 34 of 225

FUND NUMBER: 1000 FUND NAME: GENERAL FUND

DEPARTMENT NUMBER: 345

DEPARTMENT NAME: EMERGENCY MEDICAL SERVICES

PAR MENT NUMBER: 345 DEPARTMENT NAME: EMERGENLY MEDICAL SERVICES								
ACCOUNT NUMBER	ACCOUNT NAME	2020 ACTUAL	2021 ACTUAL TO DATE	2021 BUDGET	2022 BUDGET	2022 INCREASE (DECREASE)		
50007	ADMINISTRATIVE ASSISTANT-EMS	\$41,488	\$16,649	\$43,286	\$44,585	\$1,299		
50045	ASSISTANT DIRECTOR OF EMS	\$74,348	\$29,535	\$76,790	\$79,094	\$2,304		
50395	DIRECTOR OF EMS	\$78,644	\$31,219	\$81,170	\$83,605	\$2,435		
50470	EMS LONG-DISTANCE TRANSFER STIPEND				\$75,000	\$75,000		
50485	EMERGENCY MEDICAL TECHNICIAN	\$277,639	\$113,538	\$299,542	\$1	(\$299,541)		
50815	PARAMEDIC	\$314,105	\$114,885	\$548,208	\$873,181	\$324,973		
50825	CREW LEADER	\$109,254	\$47,254	\$124,869	\$128,615	\$3,746		
50835	SUPERVISOR	\$113,869	\$53,256	\$138,468	\$142,622	\$4,154		
50900	SPECIAL LICENSE	\$15,138	\$5,862	\$34,500	\$34,500	\$0		
51540	TEMPORARY	\$123,444	\$53,633	\$133,925	\$137,943	\$4,018		
51545	PART-TIME EMPLOYEES	\$0	\$0	\$1	\$1	\$0		
51570	SALARIES ON CALL	\$59,827	\$22,484	\$63,510	\$63,510	\$0		
51572	SALARIES ON CALL-ADMINISTRATION	\$6,656	\$2,560	\$8,760	\$8,760	\$0		
51574	SALARIES PART-TIME	\$0	\$0	\$1	\$1	\$0		
51613	OVERTIME BASE PAY	\$548,976	\$218,278	\$631,946	\$656,380	\$24,434		
51616	OVERTIME PREMIUM PAY	\$274,488	\$109,139	\$318,629	\$328,188	\$9,559		
51620	ADDITIONAL PAY-REGULAR RATE	\$47,973	\$49,028	\$66,829	\$43,084	(\$23,745)		
51658	COVID-19 FIRST RESPONDER ISOLATION PAY	\$55,178	\$5,315	\$5,317	\$1	(\$5,316)		
51700	MEAL ALLOWANCE	\$27	\$27	\$27	\$1	(\$26)		
51740	VACATION PAY ON TERMINATION	\$12,337	\$7,577	\$7,578	\$1	(\$7,577)		
51910	SOCIAL SECURITY	\$157,864	\$64,855	\$193,879	\$204,976	\$11,097		
51920	GROUP INSURANCE	\$211,849	\$63,040	\$219,371	\$219,371	\$0		
51930	RETIREMENT	\$223,200	\$91,729	\$290,026	\$324,495	\$34,469		
51940	WORKMENS COMPENSATION	\$19,843	\$7,831	\$24,176	\$24,757	\$581		
51950	FEDERAL/STATE UNEMPLOYMENT	\$4,733	\$2,025	\$5,866	\$6,208	\$342		
53020	GENERAL OFFICE SUPPLIES	\$7,711	\$2,478	\$2,474	\$2,474	\$0		
53310	PROGRAM SUPPLIES	\$7	\$0	\$1,200	\$1,200	\$0		
	BUILDING SUPPLIES/PARTS	\$17,919	\$6,693	\$8,850	\$8,850	\$0		
53917	FORMS	\$0	\$0	\$1	\$1	\$0		
53947	INSTRUMENTS	\$0	\$0	\$1	\$1	\$0		
53948	INSTRUMENTS-MINOR	\$0	\$0	\$1	\$1	\$0		
53980	SUPPLIES/OPERATING EXPENSES	\$119,810	\$34,065	\$64,788	\$64,788	\$0		
60645	FREIGHT	\$0	\$0	\$1	\$1	\$0		
60890	COLLECTIONS-ACCOUNTS RECEIVABLE	\$79,185	\$24,797	\$60,809	\$60,809	\$0		
61080	CONTINUING EDUCATION	\$7,728	\$16,040	\$15,452	\$15,452	\$0		
61710	DEPARTMENTAL REPAIRS	\$4,172	\$2,971	\$3,163	\$3,163	\$0		
62430	EMPLOYMENT EXPENSES	\$2,405	\$670	\$1,995	\$1,995	\$0		
63220	LEASE/RENTAL	\$1,315	\$380	\$3,700	\$3,700	\$0		

FUND NUMBER: 1000 FUND NAME: GENERAL FUND

DEPARTMENT NUMBER: 345

DEPARTMENT NAME: EMERGENCY MEDICAL SERVICES

ACCOUNT NUMBER	ACCOUNT NAME	2020 ACTUAL	2021 ACTUAL TO DATE	2021 BUDGET	2022 BUDGET	2022 INCREASE (DECREASE)
63500	MACHINE MAINTENANCE	\$43,991	\$23,843	\$24,740	\$24,740	\$0
63530	MACHINERY/EQUIPMENT REPAIRS	\$20,226	\$5,243	\$5,635	\$5,635	\$0
63765	MEDICAL DIRECTOR CONTRACT	\$7,500	\$0	\$7,500	\$7,500	\$0
63920	MISCELLANEOUS	\$950	\$110	\$668	\$668	\$0
64281	OTHER/DIETARY	\$30	\$0	\$600	\$600	\$0
64400	OUTSIDE SERVICES	\$2,246	\$130	\$6,200	\$6,200	\$0
64822	PRE-EMPLOYMENT FEES/SERVICES	\$0	\$0	\$1	\$1	\$0
65464	REPAIRS-INSURANCE RECOVERY	\$0	\$0	\$2,409	\$2,409	\$0
66075	TASPP PAYMENT RECOVERY SERVICES	\$11,715	\$0	\$12,465	\$12,465	\$0
66192	TELEPHONE SERVICES	\$17,453	\$6,108	\$11,150	\$11,150	\$0
66415	OUTSIDE TRAINING-AMER HEART ASSOC.				\$7,000	\$7,000
66505	TRAVEL/DUES/SUBSCRIPTIONS	\$18,159	\$13,546	\$15,764	\$15,764	\$0
66590	UNIFORMS	\$4,936	\$3,944	\$10,582	\$10,582	\$0
66600	UTILITIES	\$26,010	\$9,796	\$25,802	\$25,802	\$0
67120	VEHICLE FUEL/OIL/SERVICE	\$44,130	\$19,142	\$56,567	\$56,567	\$0
70750	CAPITAL OUTLAY	\$136,891	\$52,731	\$54,107	\$54,107	\$0
71448	EQUIPMENT-BREATHING AIR CENTER	\$0	\$0	\$1	\$1	\$0
74050	VEHICLE	\$162,766	\$0	\$0	\$1	\$1
EMERGENCY ME	DICAL SERVICES	\$3,508,136	\$1,332,403	\$3,713,300	\$3,882,507	\$169,207

Tuesday, August 10, 2021 Page 36 of 225

FUND NUMBER: 1000 FUND NAME: GENERAL FUND

DEDARTMENT NUMBER, 110 DEDARTMENT NAME. EYTENGION GERVICE

DEPARTMENT NUMBER	C IIU DEPARTMENT NAME:	EXTENSION SERVICE				
ACCOUNT NUMBER	ACCOUNT NAME	2020 ACTUAL	2021 ACTUAL TO DATE	2021 BUDGET	2022 BUDGET	2022 INCREASE (DECREASE)
50775	OFFICE MANAGER - COUNTY EXTENSION	\$44,500	\$17,500	\$45,500	\$46,865	\$1,365
50935	CEA/4HYD	\$23,420	\$9,392	\$24,420	\$25,153	\$733
51130	CEA/AGNR	\$23,420	\$9,392	\$24,420	\$25,153	\$733
51133	CEA/FCS	\$23,420	\$9,392	\$24,420	\$25,153	\$733
51136	CEA/CMR	\$23,420	\$9,392	\$24,420	\$25,153	\$733
51540	TEMPORARY	\$369	\$0	\$1	\$1	\$0
51545	PART-TIME EMPLOYEES	\$0	\$0	\$1	\$1	\$0
51700	MEAL ALLOWANCE	\$0	\$0	\$184	\$184	\$0
51910	SOCIAL SECURITY	\$10,429	\$4,148	\$10,967	\$11,296	\$329
51920	GROUP INSURANCE	\$8,464	\$2,830	\$7,870	\$7,870	\$0
51930	RETIREMENT	\$5,020	\$1,990	\$16,302	\$18,708	\$2,406
51940	WORKMENS COMPENSATION	\$305	\$121	\$328	\$104	(\$224)
51950	FEDERAL/STATE UNEMPLOYMENT	\$305	\$127	\$329	\$340	\$11
53020	GENERAL OFFICE SUPPLIES	\$5,869	\$442	\$4,500	\$4,500	\$0
53030	PHOTO COPIES/SUPPLIES	\$0	\$0	\$200	\$200	\$0
53110	COMPUTER SUPPLIES	\$1,841	\$450	\$2,000	\$2,000	\$0
53310	PROGRAM SUPPLIES	\$7,629	\$330	\$6,000	\$6,000	\$0
53955	GROCERIES	\$42	\$0	\$200	\$200	\$0
53992	SUPPLIES-MISCELLANEOUS	\$1,028	\$51	\$3,000	\$3,000	\$0
60012	ADVERTISING	\$0	\$0	\$200	\$200	\$0
60330	AUTO ALLOW/IN COUNTY-CEA/FCS	\$0	\$0	\$1,135	\$1,135	\$0
60336	AUTO ALLOW/IN COUNTY-CEA/AGNR	\$18	\$22	\$1,135	\$1,135	\$0
60338	AUTO ALLOW/IN COUNTY-CEA/CMR	\$580	\$24	\$2,135	\$2,135	\$0
60340	AUTO ALLOW/IN COUNTY-CEA/4HYD	\$21	\$0	\$1,135	\$1,135	\$0
61340	COPY MACHINE LEASE	\$2,625	\$655	\$4,250	\$4,250	\$0
63500	MACHINE MAINTENANCE	\$0	\$365	\$1,020	\$1,020	\$0
64790	POSTAGE	\$1,137	\$18	\$2,000	\$2,000	\$0
66192	TELEPHONE SERVICES	\$3,544	\$1,098	\$5,000	\$5,000	\$0
66458	TRAVEL OUT OF COUNTY	\$0	\$0	\$300	\$300	\$0
66460	TRAVEL/OUT OF COUNTY-CEA/FCS	\$1,293	\$0	\$3,365	\$3,365	\$0
66462	TRAVEL/OUT OF COUNTY-CEA/4HYD	\$811	\$957	\$3,365	\$3,365	\$0
66464	TRAVEL/OUT OF COUNTY-CEA/CMR	\$919	\$62	\$2,365	\$2,365	\$0
66476	TRAVEL IN COUNTY	\$204	\$43	\$500	\$500	\$0
66500	TRAVEL/OUT OF COUNTY-CEA/AGNR	\$2,964	\$670	\$3,365	\$3,365	\$0
67120	VEHICLE FUEL/OIL/SERVICE	\$2,650	\$747	\$3,500	\$3,500	\$0
70750	CAPITAL OUTLAY	\$6,628	\$0	\$3,500	\$3,500	\$0
71650	EQUIPMENT	\$10,666	\$0	\$2,000	\$2,000	\$0
AL EXTENSION SER		\$213,539	\$70,219	\$235,332	\$242,151	\$6,819
ry, August 10, 2021		,,	, .,	· ··/·-	, ,,,,,,,,,,,,,,,,,,,,,,,,,,,,,,,,,,,,,	Page 37 of 225

FUND NUMBER: 1000 FUND NAME: GENERAL FUND **DEPARTMENT NUMBER: 640** DEPARTMENT NAME: FIRE PROTECTION-MAGNOLIA BEACH **ACCOUNT** 2020 2021 ACTUAL 2021 2022 2022 INCREASE **ACCOUNT NAME** (DECREASE) **NUMBER ACTUAL** TO DATE **BUDGET BUDGET** 53210 MACHINERY PARTS/SUPPLIES \$944 \$2,613 \$2,614 \$0 \$2,614 65464 REPAIRS-INSURANCE RECOVERY \$7,500 \$0 \$0 \$0 \$0 65740 SERVICES \$1,062 \$82 \$0 \$999 \$999 66600 UTILITIES \$0 \$0 \$1 \$1 \$0 \$0 70650 BUILDING \$0 \$0 \$1 \$1 74050 VEHICLE \$8,000 \$0 \$6,385 \$6,385 \$0 **TOTAL FIRE PROTECTION-MAGNOLIA BEACH** \$17,506 \$2,695 \$10,000 \$10,000 \$0

FUND NUMBER: 1000 FUND NAME: GENERAL FUND **DEPARTMENT NUMBER: 650** DEPARTMENT NAME: FIRE PROTECTION-OLIVIA/PORT ALTO 2022 INCREASE **ACCOUNT** 2020 2021 ACTUAL 2021 2022 **ACCOUNT NAME** (DECREASE) NUMBER **ACTUAL** TO DATE **BUDGET BUDGET** 53980 SUPPLIES/OPERATING EXPENSES \$2,584 \$449 \$4,320 \$0 \$4,320 65740 SERVICES \$1,662 \$29 \$2,677 \$2,677 \$0 66600 UTILITIES \$905 \$415 \$976 \$0 \$976 70750 CAPITAL OUTLAY \$2,026 \$0 \$2,027 \$2,027 \$0 TOTAL FIRE PROTECTION-OLIVIA/PORT ALTO \$893 \$0 \$7,178 \$10,000 \$10,000

FUND NUMBER: 1000 FUND NAME: GENERAL FUND DEPARTMENT NUMBER: 660 DEPARTMENT NAME: FIRE PROTECTION-POINT COMFORT 2022 INCREASE **ACCOUNT** 2020 2021 ACTUAL 2021 2022 **ACCOUNT NAME** (DECREASE) NUMBER **ACTUAL** TO DATE **BUDGET BUDGET** 53992 SUPPLIES-MISCELLANEOUS \$4,134 \$0 \$1,063 \$0 \$1,063 65740 SERVICES \$5,457 \$29 \$6,975 \$6,975 \$0 66600 UTILITIES \$0 \$0 \$1 \$1 \$0 70750 CAPITAL OUTLAY \$0 \$0 \$1,961 \$1,961 \$0 TOTAL FIRE PROTECTION-POINT COMFORT \$29 \$0 \$9,591 \$10,000 \$10,000

FUND NUMBER: 1000 FUND NAME: GENERAL FUND

DEPARTMENT NUMBER: 670 DEPARTMENT NAME: FIRE PROTECTION-PORT LAVACA

DEI AKTIMENT NOMBEI	1. 0/0	DEI ARTIFICIA MAIRE. TIRE I ROTEUTIUM I URT CATAUA				
ACCOUNT NUMBER		2020 ACTUAL	2021 ACTUAL TO DATE	2021 BUDGET	2022 BUDGET	2022 INCREASE (DECREASE)
61280	CONTRIBUTION TO EXPENSE	\$200,664	\$200,664	\$206,706	\$206,706	\$0
63920	MISCELLANEOUS	\$8	\$8	\$8	\$8	\$0
65464	REPAIRS-INSURANCE RECOVERY		\$13,420	\$14,738	\$0	(\$14,738)
L FIRE PROTECTION	ON-PORT LAVACA	\$200,672	\$214,092	\$221,452	\$206,714	(\$14,738)

Tuesday, August 10, 2021 Page 41 of 225

FUND NUMBER: 1000 FUND NAME: GENERAL FUND DEPARTMENT NUMBER: 680 DEPARTMENT NAME: FIRE PROTECTION-PORT O'CONNOR 2022 INCREASE **ACCOUNT** 2020 2021 ACTUAL 2021 2022 **ACCOUNT NAME** (DECREASE) NUMBER **ACTUAL** TO DATE **BUDGET BUDGET** 53980 SUPPLIES/OPERATING EXPENSES \$0 \$0 \$2,500 \$0 \$2,500 65740 SERVICES \$9,797 \$642 \$7,498 \$7,498 \$0 66600 UTILITIES \$0 \$1 \$0 \$0 \$1 71500 EQUIPMENT-BUNKER GEAR \$0 \$0 \$1 \$1 \$0 TOTAL FIRE PROTECTION-PORT O'CONNOR \$642 \$10,000 \$0 \$9,797 \$10,000

FUND NUMBER: 1000 FUND NAME: GENERAL FUND DEPARTMENT NUMBER: 690 **DEPARTMENT NAME: FIRE PROTECTION-SEADRIFT** 2022 INCREASE **ACCOUNT** 2020 2021 ACTUAL 2021 2022 **ACCOUNT NAME** (DECREASE) NUMBER **ACTUAL** TO DATE **BUDGET BUDGET** 53980 SUPPLIES/OPERATING EXPENSES \$2,964 \$2,025 \$5,000 \$0 \$5,000 65740 SERVICES \$777 \$328 \$3,799 \$3,799 \$0 66600 UTILITIES \$0 \$0 \$1 \$1 \$0 71650 EQUIPMENT \$3,335 \$1,189 \$1,200 \$1,200 \$0 TOTAL FIRE PROTECTION-SEADRIFT \$0 \$7,077 \$3,542 \$10,000 \$10,000

FUND NUMBER: 1000 Department number:	FUND NAME: GENERAL FUI	DEPARTMENT NAME: FIRE PROTECTION-SIX MILE				
ACCOUNT NUMBER	ACCOUNT NAME	2020 ACTUAL	2021 ACTUAL TO DATE	2021 BUDGET	2022 BUDGET	2022 INCREASE (DECREASE)
53992	SUPPLIES-MISCELLANEOUS	\$4,588	\$565	\$3,919	\$3,919	\$0
65740	SERVICES	\$1,064	\$581	\$1,600	\$1,600	\$0
66600	UTILITIES	\$1,112	\$345	\$1,600	\$1,600	\$0
70750	CAPITAL OUTLAY	\$3,136	\$0	\$2,881	\$2,881	\$0
TOTAL FIRE PROTECTION	N-SIX MILE	\$9,899	\$1,491	\$10,000	\$10,000	\$0

Tuesday, August 10, 2021 Page 44 of 225

FUND NUMBER: 1000 FUND NAME: GENERAL FUND **DEPARTMENT NUMBER: 710 DEPARTMENT NAME: FLOOD PLAIN ADMINISTRATION ACCOUNT** 2020 2021 ACTUAL 2021 2022 2022 INCREASE **ACCOUNT NAME** (DECREASE) **NUMBER ACTUAL** TO DATE **BUDGET BUDGET** 53020 GENERAL OFFICE SUPPLIES \$948 \$109 \$0 \$995 \$995 53030 PHOTO COPIES/SUPPLIES \$0 \$0 \$100 \$0 \$100 54020 DUES \$0 \$100 \$100 \$100 \$0

60012 ADVERTISING \$0 \$0 \$100 \$100 \$0 60332 AUTO ALLOWANCES \$29 \$0 \$1,700 \$1,700 \$0 63500 MACHINE MAINTENANCE \$0 \$0 \$200 \$200 \$0 64790 POSTAGE \$0 \$0 \$0 \$150 \$150 66192 TELEPHONE SERVICES \$0 \$0 \$400 \$400 \$0 \$0 66310 TRAINING REGISTRATION FEES/TRAVEL \$0 \$0 \$500 \$500 66316 TRAINING TRAVEL OUT OF COUNTY \$883 \$0 \$1,500 \$1,500 \$0 66498 TRAVEL OUT OF COUNTY \$0 \$0 \$500 \$500 \$0 72350 EQUIPMENT-OFFICE \$0 \$0 \$1 \$1 \$0

TOTAL FLOOD PLAIN ADMINISTRATION \$1,960 \$109 \$6,246 \$6,246 \$0

Tuesday, August 10, 2021 Page 45 of 225

FUND NUMBER: 1000 FUND NAME: GENERAL FUND

DEPARTMENT NUMBER: 350 DEPARTMENT NAME: HEALTH DEPARTMENT

DEI ARTIMENT NOMBER. DI	BEI ARTHERI MANE. HE	EIII DEI AKTIVIENT				
ACCOUNT NUMBER	ACCOUNT NAME	2020 ACTUAL	2021 ACTUAL TO DATE	2021 BUDGET	2022 BUDGET	2022 INCREASE (DECREASE)
	VIRONMENTAL HEALTH SERVICES	\$80,500	\$33,542	\$80,500	\$80,500	\$0
AL HEALTH DEPARTME	NT	\$80.500	\$33.542	\$80.500	\$80.500	\$0

Tuesday, August 10, 2021 Page 46 of 225

FUND NUMBER: 1000 FUND NAME: GENERAL FUND

DEPARTMENT NUMBER: 720 DEPARTMENT NAME: HIGHWAY PATROL

ACCOUNT NUMBER	ACCOUNT NAME	2020 ACTUAL	2021 ACTUAL TO DATE	2021 BUDGET	2022 BUDGET	2022 INCREASE (DECREASE)
51545	PART-TIME EMPLOYEES	\$14,367	\$236	\$17,423	\$0	(\$17,423)
51910	SOCIAL SECURITY	\$1,099	\$18	\$1,333	\$0	(\$1,333)
51930	RETIREMENT	\$1,621	\$27	\$1,981	\$0	(\$1,981)
51940	WORKMENS COMPENSATION	\$32	\$1	\$38	\$0	(\$38)
51950	FEDERAL/STATE UNEMPLOYMENT	\$32	\$1	\$40	\$0	(\$40)
53020	GENERAL OFFICE SUPPLIES	\$1,100	\$0	\$980	\$0	(\$980)
60970	COMPUTER MAINTENANCE	\$0	\$0	\$32	\$0	(\$32)
61277	CONTRIB.TO EXP-INTERLOCAL AGREEMENT				\$20,000	\$20,000
63160	LAB FEES - DWI	\$0	\$0	\$110	\$0	(\$110)
63920	MISCELLANEOUS	\$0	\$0	\$100	\$0	(\$100)
64790	POSTAGE	\$55	\$0	\$100	\$0	(\$100)
66192	TELEPHONE SERVICES	\$839	\$366	\$2,400	\$0	(\$2,400)
66310	TRAINING REGISTRATION FEES/TRAVEL	\$0	\$0	\$69	\$0	(\$69)
66476	TRAVEL IN COUNTY	\$388	\$0	\$352	\$0	(\$352)
71650	EQUIPMENT	\$0	\$0	\$969	\$0	(\$969)
72405	EQUIPMENT-PRINTER	\$0	\$0	\$1	\$0	(\$1)
HIGHWAY PATRO	DL	\$19,533	\$647	\$25,928	\$20,000	(\$5,928)

Tuesday, August 10, 2021 Page 47 of 225

FUND NUMBER: 1000 Department number		<i>Eneral fund</i> D	DEPARTMENT NAME: HISTORICAL COMMISSION					
ACCOUNT NUMBER	ACCOUNT		2020 ACTUAL	ı	2021 ACTUAL TO DATE	2021 BUDGET	2022 BUDGET	2022 INCREASE (DECREASE)
61280	CONTRIBUTION TO EXP	PENSE		\$0	\$0	\$1	\$1	\$0
63470	LIGHTHOUSE MAINTENA	ANCE		\$0	\$0	\$1	\$1	\$0
63920	MISCELLANEOUS		\$1	85	\$0	\$4,000	\$4,000	\$0
70750	CAPITAL OUTLAY		\$5,7	15	\$0	\$1,900	\$1,900	\$0
TOTAL HISTORICAL CON	IMISSION		\$5,	900	\$0	\$5,902	\$5,902	\$0

Tuesday, August 10, 2021 Page 48 of 225

FUND NUMBER: 1000 FUND NAME: GENERAL FUND

DEPARTMENT NUMBER: 265 DEPARTMENT NAME: HUMAN RESOURCES

ACCOUNT NUMBER		2020 ACTUAL	2021 ACTUAL TO DATE	2021 BUDGET	2022 BUDGET	2022 INCREASE (DECREASE)
50785	HUMAN RELATIONS OFFICER	\$7,293	\$2,805	\$7,293	\$53,640	\$46,347
51910	SOCIAL SECURITY	\$451	\$174	\$558	\$4,103	\$3,545
51920	GROUP INSURANCE	\$1,395	\$458	\$1,278	\$9,800	\$8,522
51930	RETIREMENT	\$823	\$319	\$829	\$6,796	\$5,967
51940	WORKMENS COMPENSATION	\$16	\$6	\$16	\$118	\$102
51950	FEDERAL/STATE UNEMPLOYMENT	\$16	\$6	\$17	\$123	\$106
53020	GENERAL OFFICE SUPPLIES	\$2,546	\$388	\$2,000	\$2,000	\$0
53905	OTHER SUPPLIES	\$0	\$0	\$250	\$250	\$0
61361	CONSULTANT	\$0	\$0	\$7,200	\$7,200	\$0
62430	EMPLOYMENT EXPENSES	\$5	\$0	\$2,000	\$2,000	\$0
62955	INTERNET SERVICES				\$1,440	\$1,440
63920	MISCELLANEOUS	\$7	\$0	\$500	\$500	\$0
64165	OFFICE RENTAL				\$4,800	\$4,800
64671	PHYSICALS/DRUG TESTING	\$742	\$113	\$3,000	\$3,000	\$0
66192	TELEPHONE SERVICES	\$0	\$0	\$1,000	\$1,000	\$0
66309	TRAINING-COMMERCIAL DRIVER LICENSE	\$0	\$0	\$3,000	\$3,000	\$0
66310	TRAINING REGISTRATION FEES/TRAVEL	\$0	\$125	\$3,500	\$3,500	\$0
66476	TRAVEL IN COUNTY	\$0	\$0	\$100	\$100	\$0
70750	CAPITAL OUTLAY	\$1,056	\$0	\$1,000	\$6,000	\$5,000
71650	EQUIPMENT	\$0	\$0	\$500	\$500	\$0
HUMAN RESOUR	CES	\$14,349	\$4,395	\$34,041	\$109,870	\$75,829

FUND NUMBER: 1000 FUND NAME: GENERAL FUND DEPARTMENT NUMBER: 360 **DEPARTMENT NAME: INDIGENT HEALTH CARE ACCOUNT** 2020 2021 ACTUAL 2021 2022 2022 INCREASE **ACCOUNT NAME** (DECREASE) **NUMBER ACTUAL** TO DATE **BUDGET BUDGET** 60550 BURIAL EXPENSE \$4,200 \$600 \$10,000 \$0 \$10,000 60644 CARE OF INDIGENTS-GULF BEND \$26,000 \$26,000 \$26,000 \$0 \$26,000 60646 CARE OF INDIGENTS-SPECIAL \$355 \$372 \$0 \$3,500 \$3,500 60649 CONTRIBUTION TO EXPENSE-ARC \$0 \$10,000 \$10,000 \$0 65838 SOFTWARE SERVICES \$23,532 \$7,844 \$23,532 \$23,532 \$0

\$54,087

\$34,816

\$73,032

\$73,032

\$0

TOTAL INDIGENT HEALTH CARE

FUND NUMBER: 1000 FUND NAME: GENERAL FUND

DEPARTMENT NUMBER: 275 DEPARTMENT NAME: INFORMATION TECHNOLOGY

ACCOUNT NUMBER	ACCOUNT NAME	2020 ACTUAL	2021 ACTUAL TO DATE	2021 BUDGET	2022 BUDGET	2022 INCREASE (DECREASE)
50590	IT COORDINATOR	\$67,599	\$26,384	\$68,599	\$70,657	\$2,058
50753	NETWORK TECHNICIAN	\$41,465	\$16,333	\$42,465	\$43,739	\$1,274
50913	TECHNICIAN	\$37,500	\$14,808	\$38,500	\$39,655	\$1,155
51540	TEMPORARY	\$0	\$0	\$1	\$1	\$0
51545	PART-TIME EMPLOYEES	\$12,364	\$5,928	\$19,483	\$19,483	\$0
51710	AUTO ALLOWANCE				\$2,400	\$2,400
51910	SOCIAL SECURITY	\$11,626	\$4,641	\$12,933	\$13,459	\$526
51920	GROUP INSURANCE	\$25,153	\$8,410	\$28,935	\$28,935	\$0
51930	RETIREMENT	\$17,931	\$7,214	\$19,220	\$22,291	\$3,071
51940	WORKMENS COMPENSATION	\$366	\$140	\$390	\$387	(\$3)
51950	FEDERAL/STATE UNEMPLOYMENT	\$350	\$146	\$390	\$405	\$15
53020	GENERAL OFFICE SUPPLIES	\$1,773	(\$53)	\$1,085	\$1,085	\$0
53110	COMPUTER SUPPLIES	\$4,008	\$401	\$4,575	\$4,575	\$0
53905	OTHER SUPPLIES	\$1,656	\$2,296	\$3,000	\$3,000	\$0
60970	COMPUTER MAINTENANCE	\$11,531	\$0	\$10,000	\$10,000	\$0
62955	INTERNET SERVICES	\$1,314	\$605	\$1,500	\$1,500	\$0
63920	MISCELLANEOUS	\$5,162	\$466	\$9,000	\$9,000	\$0
65461	REPAIRS-117 W. ASH ST. BUILDING	\$120	\$230	\$13,000	\$13,000	\$0
66192	TELEPHONE SERVICES	\$2,066	\$417	\$1,000	\$1,000	\$0
66310	TRAINING REGISTRATION FEES/TRAVEL	\$240	\$0	\$1,300	\$1,300	\$0
66476	TRAVEL IN COUNTY	\$68	\$0	\$2,400	\$1	(\$2,399)
66609	UTILITIES-117 W. ASH ST. BUILDING	\$4,190	\$1,107	\$5,000	\$5,000	\$0
70750	CAPITAL OUTLAY	\$5,599	\$0	\$1	\$1	\$0
71648	EQUIPMENT-COMPUTER	\$39,404	\$2,175	\$25,400	\$25,400	\$0
INFORMATION TE	CHNOLOGY	\$291,486	\$91,647	\$308,177	\$316,274	\$8,097

Tuesday, August 10, 2021 Page 51 of 225

FUND NUMBER: 1000 FUND NAME: GENERAL FUND

DEPARTMENT NUMBER: 180 DEPARTMENT NAME: JAIL OPERATIONS

ACCOUNT	: IBU DEPARIMENT NAME: JAIL U	2020	2021 ACTUAL	2021	2022	2022 INCREASE
NUMBER	ACCOUNT NAME	ACTUAL	TO DATE	BUDGET	BUDGET	(DECREASE)
50095	ASSISTANT JAIL ADMINISTRATOR	\$49,390	\$19,230	\$49,998	\$51,498	\$1,500
50363	DEPUTY JAILER	\$174,395	\$55,706	\$233,239	\$257,721	\$24,482
50595	JAIL ADMINISTRATOR	\$55,684	\$21,632	\$56,244	\$57,931	\$1,687
50605	JAIL COOK	\$91,086	\$36,558	\$95,052	\$97,904	\$2,852
50615	JAILER	\$830,638	\$376,642	\$1,045,573	\$1,076,940	\$31,367
51516	SERGEANT	\$163,043	\$75,337	\$195,876	\$201,752	\$5,876
51540	TEMPORARY	\$0	\$0	\$1	\$1	\$0
51545	PART-TIME EMPLOYEES	\$0	\$0	\$1	\$1	\$0
51613	OVERTIME BASE PAY	\$8,661	\$973	\$8,538	\$8,794	\$256
51616	OVERTIME PREMIUM PAY	\$4,330	\$486	\$3,772	\$3,885	\$113
51620	ADDITIONAL PAY-REGULAR RATE	\$29,308	\$42,425	\$44,460	\$44,460	\$0
51630	COMP TIME PAY	\$1,926	\$0	\$559	\$559	\$0
51700	MEAL ALLOWANCE	\$182	\$13	\$81	\$81	\$0
51740	VACATION PAY ON TERMINATION	\$4,482	\$0	\$900	\$900	\$0
51899	WORKERS COMP ADJUSTMENTS	\$0	\$0	\$1	\$1	\$0
51910	SOCIAL SECURITY	\$101,321	\$45,310	\$132,684	\$137,886	\$5,202
51920	GROUP INSURANCE	\$245,085	\$93,520	\$232,077	\$232,077	\$0
51930	RETIREMENT	\$159,450	\$71,521	\$197,198	\$228,367	\$31,169
51940	WORKMENS COMPENSATION	\$17,510	\$7,668	\$21,990	\$21,942	(\$48)
51950	FEDERAL/STATE UNEMPLOYMENT	\$3,114	\$1,447	\$3,982	\$4,146	\$164
51965	BENEFITS PAID BY GRANT	\$0	\$0	\$1	\$1	\$0
53020	GENERAL OFFICE SUPPLIES	\$20,805	\$2,399	\$6,500	\$6,500	\$0
53420	JAIL MAINTENANCE/SUPPLIES	\$24,066	\$3,929	\$16,500	\$16,500	\$0
53455	PREPAID INMATE PHONE CARDS	\$0	\$0	\$1	\$1	\$0
53460	PRISONER CLOTHING/SUPPLIES	\$10,383	\$1,256	\$10,000	\$10,000	\$0
53955	GROCERIES	\$146,158	\$46,370	\$120,000	\$150,000	\$30,000
53992	SUPPLIES-MISCELLANEOUS	\$25,947	\$3,872	\$7,205	\$7,205	\$0
53995	UNIFORMS	\$18,035	\$4,793	\$4,500	\$4,500	\$0
54020	DUES	\$0	\$120	\$1,000	\$1,000	\$0
61170	CONTRACT MEDICAL SERVICES	\$0	\$0	\$100	\$100	\$0
61310	COPIER RENTALS	\$3,544	\$1,214	\$9,000	\$9,000	\$0
62150	DRUG TESTING	\$118	\$0	\$700	\$700	\$0
63640	MAINTSECURITY/CAMERAS/INTERCOM SYSTEMS	\$39,600	\$0	\$20,000	\$20,000	\$0
63740	MEAL ALLOWANCE	\$1,378	\$0	\$3,000	\$3,000	\$0
63920	MISCELLANEOUS	\$19,514	\$2,731	\$4,814	\$4,814	\$0
64670	PHYSICALS	\$1,507	\$30	\$2,000	\$2,000	\$0
64790	POSTAGE	\$2,610	\$292	\$3,300	\$3,300	\$0
64880	PRISONER LODGING-OUT OF COUNTY	\$0	\$0	\$1	\$1	\$0

Tuesday, August 10, 2021 Page 52 of 225

FUND NUMBER: 1000 FUND NAME: GENERAL FUND

DEPARTMENT NUMBER: 180 DEPARTMENT NAME: JAIL OPERATIONS

ACCOUNT NUMBER	ACCOUNT NAME	2020 ACTUAL	2021 ACTUAL TO DATE	2021 BUDGET	2022 BUDGET	2022 INCREASE (DECREASE)
64910	PRISONER MEDICAL SERVICES	\$169,033	\$66,014	\$148,500	\$170,000	\$21,500
65835	SOFTWARE MAINTENANCE (ANNUAL)	\$3,854	\$0	\$8,500	\$8,500	\$0
66310	TRAINING REGISTRATION FEES/TRAVEL	\$6,337	\$1,340	\$5,000	\$5,000	\$0
66316	TRAINING TRAVEL OUT OF COUNTY	\$588	\$0	\$5,499	\$5,499	\$0
66448	TRAVEL ADVANCE SUSPENSE		\$896	\$0	\$0	\$0
66498	TRAVEL OUT OF COUNTY	\$0	\$0	\$100	\$100	\$0
70750	CAPITAL OUTLAY	\$78,591	(\$1,235)	\$20,251	\$20,251	\$0
72120	EQUIPMENT-INFIRMARY	\$584	\$38	\$1,000	\$1,000	\$0
JAIL OPERATION	IS	\$2,512,257	\$982,527	\$2,719,698	\$2,875,818	\$156,120

Tuesday, August 10, 2021 Page 53 of 225

FUND NUMBER: 1000 FUND NAME: GENERAL FUND

DEPARTMENT NUMBER: 440 DEPARTMENT NAME: JUSTICE OF PEACE-GENERAL

DEL WEIGHT MOMORI	N. 440	DEFARTMENT NAME. BUBLICE OF FEAGE-DENERAL				
ACCOUNT NUMBER		2020 ACTUAL	2021 ACTUAL TO DATE	2021 BUDGET	2022 BUDGET	2022 INCREASE (DECREASE)
51533	JURORS-PETIT	\$0	\$0	\$1,000	\$1,000	\$0
51910	SOCIAL SECURITY	\$0	\$0	\$77	\$77	\$0
51940	WORKMENS COMPENSATION	\$0	\$0	\$2	\$2	\$0
51950	FEDERAL/STATE UNEMPLOYMENT	\$0	\$0	\$2	\$2	\$0
53020	GENERAL OFFICE SUPPLIES	\$0	\$0	\$863	\$863	\$0
61460	COURT REPORTER-SPECIAL	\$0	\$0	\$500	\$500	\$0
64850	PRINTING SERVICES	\$88	\$0	\$507	\$507	\$0
JUSTICE OF PEA	ACF-GENERAL	\$88	\$0	\$2,951	\$2,951	\$0

Tuesday, August 10, 2021 Page 54 of 225

FUND NUMBER: 1000 FUND NAME: GENERAL FUND

DEPARTMENT NUMBER: 450 DEPARTMENT NAME: JUSTICE OF PEACE-PRECINCT #1

ACCOUNT NUMBER	ACCOUNT NAME	2020 ACTUAL	2021 ACTUAL TO DATE	2021 BUDGET	2022 BUDGET	2022 INCREASE (DECREASE)
50275	COURT CLERK (JP) PART-TIME	\$0	\$0	\$12,785	\$12,785	\$0
50277	COURT CLERK (JP)	\$37,500	\$14,808	\$38,500	\$39,655	\$1,155
50625	JUSTICE OF THE PEACE	\$41,997	\$16,537	\$42,997	\$44,287	\$1,290
51540	TEMPORARY	\$10,776	\$0	\$1	\$1	\$0
51613	OVERTIME BASE PAY	\$0	\$0	\$5	\$5	\$0
51616	OVERTIME PREMIUM PAY	\$0	\$0	\$3	\$3	\$0
51700	MEAL ALLOWANCE	\$0	\$0	\$36	\$36	\$0
51710	AUTO ALLOWANCE	\$6,200	\$2,385	\$6,200	\$6,200	\$0
51910	SOCIAL SECURITY	\$7,059	\$2,459	\$7,689	\$7,877	\$188
51920	GROUP INSURANCE	\$15,956	\$5,342	\$19,851	\$19,851	\$0
51930	RETIREMENT	\$9,668	\$3,835	\$11,430	\$13,046	\$1,616
51940	WORKMENS COMPENSATION	\$212	\$74	\$222	\$227	\$5
51950	FEDERAL/STATE UNEMPLOYMENT	\$106	\$34	\$118	\$121	\$3
53020	GENERAL OFFICE SUPPLIES	\$7,409	\$492	\$2,627	\$2,627	\$0
53030	PHOTO COPIES/SUPPLIES	\$90	\$0	\$700	\$700	\$0
54020	DUES	\$245	\$320	\$500	\$500	\$0
63500	MACHINE MAINTENANCE	\$0	\$0	\$201	\$201	\$0
63502	MACHINE MAINT-SOFTWARE VERSION UPGRADE	\$0	\$0	\$1	\$1	\$0
63920	MISCELLANEOUS	\$0	\$0	\$1	\$1	\$0
64230	OMNIBASE PROGRAM SERVICES	\$150	\$36	\$700	\$700	\$0
64790	POSTAGE	\$1,300	\$0	\$1,300	\$1,300	\$0
65835	SOFTWARE MAINTENANCE (ANNUAL)	\$2,610	\$2,610	\$4,080	\$4,080	\$0
65840	SOFTWARE TRAINING		\$0	\$850	\$850	\$0
66316	TRAINING TRAVEL OUT OF COUNTY	\$348	\$420	\$4,000	\$4,000	\$0
66476	TRAVEL IN COUNTY	\$0	\$0	\$500	\$500	\$0
70750	CAPITAL OUTLAY	\$765	\$0	\$673	\$673	\$0
JUSTICE OF PEA	CE-PRECINCT #1	\$142,392	\$49,351	\$155,970	\$160,227	\$4,257

Tuesday, August 10, 2021 Page 55 of 225

FUND NUMBER: 1000 FUND NAME: GENERAL FUND

DEPARTMENT NUMBER: 460 DEPARTMENT NAME: JUSTICE OF PEACE-PRECINCT #2

ACCOUNT NUMBER	ACCOUNT NAME	2020 ACTUAL	2021 ACTUAL TO DATE	2021 BUDGET	2022 BUDGET	2022 INCREASE (DECREASE)
50275	COURT CLERK (JP) PART-TIME	\$0	\$9,900	\$12,785	\$12,785	\$0
50277	COURT CLERK (JP)	\$37,500	\$14,808	\$38,500	\$39,655	\$1,155
50625	JUSTICE OF THE PEACE	\$41,997	\$16,537	\$42,997	\$44,287	\$1,290
51540	TEMPORARY	\$13,368	\$0	\$1	\$1	\$0
51700	MEAL ALLOWANCE	\$0	\$0	\$1	\$1	\$0
51710	AUTO ALLOWANCE	\$6,200	\$2,385	\$6,200	\$6,200	\$0
51910	SOCIAL SECURITY	\$7,021	\$3,118	\$7,686	\$7,874	\$188
51920	GROUP INSURANCE	\$17,446	\$5,836	\$22,000	\$22,000	\$0
51930	RETIREMENT	\$9,703	\$4,961	\$11,425	\$13,041	\$1,616
51940	WORKMENS COMPENSATION	\$219	\$96	\$222	\$226	\$4
51950	FEDERAL/STATE UNEMPLOYMENT	\$113	\$57	\$118	\$121	\$3
53020	GENERAL OFFICE SUPPLIES	\$12,592	\$779	\$3,500	\$3,500	\$0
53030	PHOTO COPIES/SUPPLIES	\$0	\$0	\$1,000	\$1,000	\$0
54020	DUES	\$430	\$280	\$500	\$500	\$0
63500	MACHINE MAINTENANCE	\$0	\$0	\$500	\$500	\$0
63502	MACHINE MAINT-SOFTWARE VERSION UPGRADE	\$0	\$0	\$1	\$1	\$0
64230	OMNIBASE PROGRAM SERVICES	\$252	\$48	\$324	\$324	\$0
64790	POSTAGE	\$1,368	\$147	\$1,700	\$1,700	\$0
65835	SOFTWARE MAINTENANCE (ANNUAL)	\$2,610	\$2,610	\$4,080	\$4,080	\$0
65840	SOFTWARE TRAINING		\$0	\$850	\$850	\$0
66476	TRAVEL IN COUNTY	\$0	\$0	\$500	\$500	\$0
66498	TRAVEL OUT OF COUNTY	\$850	\$805	\$4,000	\$4,000	\$0
70750	CAPITAL OUTLAY	\$2,719	\$0	\$3,000	\$3,000	\$0
71700	EQUIPMENT-COMPUTER UPDATE	\$0	\$0	\$1	\$1	\$0
JUSTICE OF PEA	CE-PRECINCT #2	\$154,388	\$62,365	\$161,891	\$166,147	\$4,256

Tuesday, August 10, 2021 Page 56 of 225

FUND NUMBER: 1000 FUND NAME: GENERAL FUND

DEPARTMENT NUMBER: 470 DEPARTMENT NAME: JUSTICE OF PEACE-PRECINCT #3

ACCOUNT NUMBER	ACCOUNT NAME	2020 ACTUAL	2021 ACTUAL TO DATE	2021 BUDGET	2022 BUDGET	2022 INCREASE (DECREASE)
50277	COURT CLERK (JP)	\$37,500	\$14,808	\$38,500	\$39,655	\$1,155
50625	JUSTICE OF THE PEACE	\$41,997	\$16,537	\$42,997	\$44,287	\$1,290
51630	COMP TIME PAY	\$0	\$0	\$1	\$1	\$0
51710	AUTO ALLOWANCE	\$6,200	\$2,385	\$6,200	\$6,200	\$0
51910	SOCIAL SECURITY	\$5,842	\$2,312	\$6,708	\$6,896	\$188
51920	GROUP INSURANCE	\$32,356	\$10,815	\$24,834	\$24,834	\$0
51930	RETIREMENT	\$9,667	\$3,835	\$9,971	\$11,421	\$1,450
51940	WORKMENS COMPENSATION	\$189	\$74	\$194	\$198	\$4
51950	FEDERAL/STATE UNEMPLOYMENT	\$83	\$34	\$89	\$91	\$2
53020	GENERAL OFFICE SUPPLIES	\$2,027	\$483	\$2,000	\$2,000	\$0
53030	PHOTO COPIES/SUPPLIES	\$2,117	\$578	\$1,000	\$1,000	\$0
54020	DUES	\$135	\$135	\$500	\$500	\$0
63500	MACHINE MAINTENANCE	\$0	\$0	\$500	\$500	\$0
63502	MACHINE MAINT-SOFTWARE VERSION UPGRADE	\$0	\$0	\$1	\$1	\$0
63920	MISCELLANEOUS	\$1,584	\$63	\$300	\$300	\$0
64230	OMNIBASE PROGRAM SERVICES	\$120	\$60	\$516	\$516	\$0
64790	POSTAGE	\$790	\$35	\$1,000	\$1,000	\$0
65835	SOFTWARE MAINTENANCE (ANNUAL)	\$2,610	\$2,610	\$4,080	\$4,080	\$0
65840	SOFTWARE TRAINING		\$0	\$850	\$850	\$0
66192	TELEPHONE SERVICES	\$3,657	\$1,229	\$3,500	\$3,500	\$0
66314	TRAINING TRAVEL	\$0	\$0	\$1	\$1	\$0
66316	TRAINING TRAVEL OUT OF COUNTY	\$249	\$470	\$3,000	\$3,000	\$0
66476	TRAVEL IN COUNTY	\$0	\$0	\$500	\$500	\$0
66600	UTILITIES	\$3,552	\$987	\$5,000	\$5,000	\$0
72350	EQUIPMENT-OFFICE	\$3,596	\$0	\$1,571	\$1,571	\$0
JUSTICE OF PEA	CE-PRECINCT #3	\$154,271	\$57,450	\$153,813	\$157,902	\$4,089

Tuesday, August 10, 2021 Page 57 of 225

FUND NUMBER: 1000 FUND NAME: GENERAL FUND

DEPARTMENT NUMBER: 480 DEPARTMENT NAME: JUSTICE OF PEACE-PRECINCT #4

ACCOUNT NUMBER	ACCOUNT NAME	2020 ACTUAL	2021 ACTUAL TO DATE	2021 BUDGET	2022 BUDGET	2022 INCREASE (DECREASE)
50275	COURT CLERK (JP) PART-TIME	\$17,971	\$5,982	\$17,456	\$20,956	\$3,500
50625	JUSTICE OF THE PEACE	\$41,997	\$16,537	\$42,997	\$44,287	\$1,290
51540	TEMPORARY	\$1,219	\$4,821	\$4,608	\$4,608	\$0
51710	AUTO ALLOWANCE	\$6,200	\$2,385	\$6,200	\$6,200	\$0
51740	VACATION PAY ON TERMINATION	\$0	\$0	\$1	\$1	\$0
51910	SOCIAL SECURITY	\$5,155	\$2,274	\$5,451	\$5,818	\$367
51920	GROUP INSURANCE	\$0	\$0	\$6,434	\$6,434	\$0
51930	RETIREMENT	\$7,464	\$2,832	\$8,103	\$9,052	\$949
51940	WORKMENS COMPENSATION	\$148	\$65	\$157	\$167	\$10
51950	FEDERAL/STATE UNEMPLOYMENT	\$42	\$25	\$51	\$59	\$8
53020	GENERAL OFFICE SUPPLIES	\$532	\$138	\$1,800	\$1,800	\$0
53992	SUPPLIES-MISCELLANEOUS	\$449	\$0	\$550	\$550	\$0
54020	DUES	\$210	\$210	\$301	\$301	\$0
60970	COMPUTER MAINTENANCE	\$0	\$0	\$426	\$426	\$0
61340	COPY MACHINE LEASE	\$264	\$66	\$265	\$265	\$0
63500	MACHINE MAINTENANCE	\$0	\$0	\$280	\$280	\$0
63920	MISCELLANEOUS	\$45	\$0	\$237	\$237	\$0
64230	OMNIBASE PROGRAM SERVICES	\$444	\$0	\$700	\$700	\$0
64790	POSTAGE	\$204	\$110	\$406	\$406	\$0
65835	SOFTWARE MAINTENANCE (ANNUAL)	\$3,910	\$3,910	\$3,910	\$3,910	\$0
65840	SOFTWARE TRAINING		\$0	\$850	\$850	\$0
66192	TELEPHONE SERVICES	\$3,146	\$849	\$3,200	\$3,200	\$0
66316	TRAINING TRAVEL OUT OF COUNTY	\$273	\$50	\$2,497	\$2,497	\$0
66476	TRAVEL IN COUNTY	\$228	\$0	\$869	\$869	\$0
66600	UTILITIES	\$0	\$0	\$1	\$1	\$0
71650	EQUIPMENT	\$0	\$866	\$867	\$867	\$0
JUSTICE OF PEA	CE-PRECINCT #4	\$89,900	\$41,119	\$108,617	\$114,741	\$6,124

Tuesday, August 10, 2021 Page 58 of 225

FUND NUMBER: 1000 FUND NAME: GENERAL FUND

DEPARTMENT NUMBER: 490 DEPARTMENT NAME: JUSTICE OF PEACE-PRECINCT #5

ACCOUNT NUMBER		2020	2021 ACTUAL	2021	2022	2022 INCREASE
NUMBER	ACCOUNT NAME	ACTUAL	TO DATE	BUDGET	BUDGET	(DECREASE)
50275	COURT CLERK (JP) PART-TIME	\$3,841	\$6,071	\$16,063	\$16,063	\$0
50625	JUSTICE OF THE PEACE	\$41,997	\$16,537	\$42,997	\$44,287	\$1,290
51540	TEMPORARY	\$0	\$0	\$1	\$1	\$0
51710	AUTO ALLOWANCE	\$6,200	\$2,385	\$6,200	\$6,200	\$0
51910	SOCIAL SECURITY	\$3,577	\$1,755	\$4,992	\$5,091	\$99
51920	GROUP INSURANCE	\$17,487	\$5,845	\$16,235	\$16,235	\$0
51930	RETIREMENT	\$5,870	\$2,842	\$7,420	\$8,432	\$1,012
51940	WORKMENS COMPENSATION	\$115	\$55	\$144	\$146	\$2
51950	FEDERAL/STATE UNEMPLOYMENT	\$8	\$14	\$37	\$37	\$0
53020	GENERAL OFFICE SUPPLIES	\$1,911	\$831	\$1,600	\$1,800	\$200
53640	JANITOR SUPPLIES	\$0	\$0	\$100	\$100	\$0
54020	DUES	\$60	\$60	\$100	\$100	\$0
61340	COPY MACHINE LEASE	\$264	\$66	\$400	\$400	\$0
63500	MACHINE MAINTENANCE	\$0	\$0	\$500	\$500	\$0
63920	MISCELLANEOUS	\$0	\$0	\$600	\$600	\$0
64230	OMNIBASE PROGRAM SERVICES	\$162	\$0	\$400	\$400	\$0
64790	POSTAGE	\$55	\$55	\$450	\$450	\$0
65835	SOFTWARE MAINTENANCE (ANNUAL)	\$2,610	\$2,610	\$4,080	\$4,080	\$0
65840	SOFTWARE TRAINING		\$0	\$850	\$850	\$0
66192	TELEPHONE SERVICES	\$2,582	\$847	\$2,800	\$2,800	\$0
66316	TRAINING TRAVEL OUT OF COUNTY	\$360	\$100	\$1,500	\$1,500	\$0
66476	TRAVEL IN COUNTY	\$394	\$398	\$1,200	\$1,200	\$0
66600	UTILITIES	\$672	\$211	\$1,500	\$1,500	\$0
70750	CAPITAL OUTLAY	\$0	\$4,000	\$4,000	\$4,000	\$0
JUSTICE OF PEA	ACE-PRECINCT #5	\$88,166	\$44,681	\$114,169	\$116,772	\$2,603

Tuesday, August 10, 2021 Page 59 of 225

FUND NUMBER: 1000 FUND NAME: GENERAL FUND

DEPARTMENT NUMBER: 500 DEPARTMENT NAME: JUVENILE COURT

ACCOUNT NUMBER	ACCOUNT NAME	2020 ACTUAL	2021 ACTUAL TO DATE	2021 BUDGET	2022 BUDGET	2022 INCREASE (DECREASE)
50225	COUNTY CLERK	\$2,298	\$884	\$2,298	\$2,298	\$0
50245	COUNTY COURT-AT-LAW JUDGE	\$5,205	\$2,002	\$5,205	\$5,205	\$0
50255	COUNTY JUDGE	\$5,205	\$2,002	\$5,205	\$5,205	\$0
51910	SOCIAL SECURITY	\$876	\$362	\$972	\$972	\$0
51920	GROUP INSURANCE	\$1,233	\$409	\$1,768	\$1,768	\$0
51930	RETIREMENT	\$1,435	\$556	\$1,445	\$1,610	\$165
51940	WORKMENS COMPENSATION	\$28	\$11	\$28	\$28	\$0
62960	INTERPRETER SERVICES	\$0	\$0	\$1,000	\$1,000	\$0
63070	JUVENILE ASSIGNED-ATTORNEY FEES	\$6,964	\$3,750	\$17,440	\$17,440	\$0
63071	JUVENILE ASSIGNED-INVESTIGATION EXPENSE	\$0	\$0	\$101	\$101	\$0
63072	JUVENILE ASSIGNED-EXPERT WITNESS EXPENSE	\$0	\$0	\$1,061	\$1,061	\$0
63073	JUVENILE ASSIGNED-OTHER LITIGATION EXPEN	\$0	\$0	\$401	\$401	\$0
63110	JUVENILE DETENTION SERVICES	\$96,470	\$24,540	\$110,000	\$125,000	\$15,000
63380	LEGAL SERVICES-COURT APPOINTED	\$0	\$0	\$1	\$1	\$0
63776	MEDICAL/DENTAL FEES	\$5,251	\$587	\$5,000	\$5,000	\$0
65030	PSYCHIATRIC SERVICES	\$340	\$0	\$500	\$500	\$0
65770	SHERIFF FEES-OTHER COUNTIES	\$0	\$0	\$100	\$100	\$0
66980	WITNESS FEES	\$0	\$0	\$50	\$50	\$0
JUVENILE COUR	Т	\$125,305	\$35,101	\$152,575	\$167,740	\$15,165

Tuesday, August 10, 2021 Page 60 of 225

FUND NUMBER: 1000 FUND NAME: GENERAL FUND

DEPARTMENT NUMBER: 740 DEPARTMENT NAME: JUVENILE PROBATION

DEI ARTIFICIAT MORIDER	. /	ANTIFICITI NAME: DOTEMEET NOOATION				
ACCOUNT NUMBER	ACCOUNT NAME	2020 ACTUAL	2021 ACTUAL TO DATE	2021 BUDGET	2022 BUDGET	2022 INCREASE (DECREASE)
	CONTRIB.TO EXPJUVENILE PROBAT		\$306,831	\$306,831	\$306,831	\$0
AL JUVENILE PROB	ATION	\$306.831	\$306.831	\$306.831	\$306.831	\$0

Tuesday, August 10, 2021 Page 61 of 225

FUND NUMBER: 1000 FUND NAME: GENERAL FUND

DEPARTMENT NUMBER: 140 DEPARTMENT NAME: LIBRARY

NUMBER ACCOUNT NAME	AK IMENI NUMBEK	: 14U UEPARIMENI NAME: LIBRARY					0000 111005 405
	ACCOUNT	ACCOUNT NAME	2020	2021 ACTUAL	2021	2022 BUDGET	2022 INCREASE (DECREASE)
S0225 CLISTODIAN \$2,457 \$345 \$2,457 \$3,120 \$683 \$6065 LIBRARIAN - CHILDREN SIREFERECE \$43,783 \$17,224 \$44,783 \$46,125 \$41,327 \$1,204 \$6075 LIBRARY DIRECTOR \$50,728 \$19,995 \$51,728 \$53,280 \$1,562 \$6080 \$82448 \$56,072 \$66,072 \$0.00							
50855 LIBRARIAN - CHILDREN'S/REFERENCE \$43,783 \$17,224 \$44,783 \$46,126 \$1,343 50865 LIBRARY DIRECTOR \$50,726 \$19,985 \$51,726 \$52,206 \$1562 50869 BRANCH LIBRARY SPART-TIME \$60,600 \$22,448 \$66,072 \$60,072 \$0 51540 PART-TIME EMPLOYEES \$18,936 \$7,912 \$44,593 \$30,454 \$30 51613 OVERTIME PREMIUM PAY \$0 \$0 \$1 \$1 \$0 51710 OVERTIME PREMIUM PAY \$0 \$0 \$1 \$1 \$0 51710 MEAL ALLOWANCE \$0 \$0 \$100 \$100 \$0 51710 VACATION PAY ON TERMINATION \$0 \$0 \$787 \$787 \$0 51910 SOCIAL SECURITY \$23,275 \$9,189 \$25,658 \$6,200 \$0 51910 SOCIAL SECURITY \$33,606 \$11,238 \$31,225 \$31,225 \$0 51910 GROUP INSURANCE \$33,606 \$11,23			. ,			, ,	, ,
\$6865 LIBRARIAN - CIRCULATION \$39,123 \$15,432 \$40,123 \$41,327 \$1,204				·			·
50675 LIBRARY DIRECTOR \$50,728 \$19,895 \$51,728 \$53,200 \$1,562 50680 BRANCH LIBRARIANS-PART-TIME \$00,690 \$22,448 \$66,072 \$60,072 \$0 51540 TEMPORARY \$47,246 \$19,976 \$30,454 \$30,454 \$0 516145 PART-TIME EMPLOYEES \$18,936 \$7,912 \$44,593 \$44,593 \$0 51610 OVERTIME BASE PAY \$0 \$0 \$1 \$1 \$0 51616 OVERTIME PREMIUM PAY \$0 \$0 \$1 \$1 \$0 51710 MEAL ALLOWANCE \$0 \$0 \$10 \$100 \$0 51710 JUTO ALLOWANCE \$6,200 \$2,385 \$6,200 \$5,200 \$0 51710 JUTO ALLOWANCE \$6,200 \$0 \$787 \$787 \$0 51710 JUTO ALLOWANCE \$6,200 \$2,385 \$6,200 \$5,200 \$5,200 \$6,200 \$0 51940 VOCACILLER \$0 \$0						. ,	, ,
50880 BRANCH LIBRARIANS-PART-TIME \$60,690 \$22,448 \$66,072 \$50,072 \$0 51540 TEMPORARY \$47,246 \$19,976 \$30,454 \$30,454 \$0 51545 PART-TIME EMPLOYEES \$18,936 \$7,912 \$44,593 \$40 51613 OVERTIME BASE PAY \$0 \$0 \$1 \$1 \$0 51616 OVERTIME PREMIUM PAY \$0 \$0 \$10 \$100 \$100 51700 MEAL ALLOWANCE \$0 \$0 \$100 \$100 \$0 51710 AUTO ALLOWANCE \$6,200 \$2,385 \$6,200 \$6,200 \$0 51740 VACATION PAY ON TERMINATION \$0 \$0 \$787 \$787 \$0 51910 SOCIAL SECURITY \$23,275 \$9,189 \$25,458 \$25,928 \$470 51920 GROUP INSURANCE \$33,606 \$11,238 \$31,225 \$31,225 \$31,226 51930 RETIREMENT \$300,061 \$11,795 \$37,839 \$31,246 </td <td></td> <td></td> <td></td> <td>\$15,432</td> <td>\$40,123</td> <td>\$41,327</td> <td>\$1,204</td>				\$15,432	\$40,123	\$41,327	\$1,204
51540 TEMPORARY \$47,246 \$19,976 \$30,454 \$30,454 \$0 51545 PART-TIME EMPLOYEES \$18,936 \$7,912 \$44,933 \$44,933 \$0 51610 OVERTIME PASE PAY \$0 \$0 \$1 \$1 \$0 51616 OVERTIME PREMIUM PAY \$0 \$0 \$1 \$1 \$0 51700 MEAL ALLOWANCE \$0 \$0 \$100 \$100 \$0 51700 AUTO ALLOWANCE \$6,200 \$2,385 \$6,200 \$6,200 \$0 51700 VACATION PAY ON TERMINATION \$0 \$0 \$787 \$787 \$0 51910 SOCIAL SECURITY \$33,606 \$11,238 \$31,225 \$10 \$10 51920 GROUP INSURANCE \$33,606 \$11,238 \$31,225 \$0 \$13 \$11 \$1 \$10 \$10 \$12,255 \$10 \$12,255 \$10 \$12,255 \$10 \$12,255 \$10 \$12,255 \$10 \$12,255 \$12,255			+ , -	\$19,895	\$51,728	\$53,280	\$1,552
51546 PART-TIME EMPLOYEES \$18,936 \$7,912 \$44,593 \$44,593 \$0 51613 OVERTIME BASE PAY \$0 \$0 \$1 \$1 \$0 51616 OVERTIME PREMIUM PAY \$0 \$0 \$11 \$1 \$0 51700 MEAL ALLOWANCE \$0 \$0 \$100 \$100 \$0 51710 AUTO ALLOWANCE \$6,200 \$2,385 \$6,200 \$6,200 \$0 51740 AUCATION PAY ON TERMINATION \$0 \$0 \$787 \$787 \$0 51940 SOCIAL SECURITY \$23,275 \$9,189 \$25,488 \$25,928 \$470 51930 RETIREMENT \$30,051 \$11,795 \$37,837 \$33,083 \$1,246 51940 WORKMENS COMPENSATION \$596 \$223 \$633 \$610 \$23 51950 FEDERALISTATE UNEMPLOYMENT \$690 \$285 \$767 \$7800 \$13 53030 POLIO COPIES/SUPPLIES \$1,941 \$2,275 \$7,609 <t< td=""><td></td><td></td><td>\$60,690</td><td>\$22,448</td><td>\$66,072</td><td>\$66,072</td><td>\$0</td></t<>			\$60,690	\$22,448	\$66,072	\$66,072	\$0
51613 OVERTIME BASE PAY \$0 \$0 \$1 \$1 \$0 51616 OVERTIME PREMIUM PAY \$0 \$0 \$10 \$1 \$1 \$0 51700 MEAL ALLOWANCE \$0 \$0 \$100 \$0 \$0 51710 AUTO ALLOWANCE \$6,200 \$2,385 \$6,200 \$6,200 \$0 51740 VACATION PAY ON TERMINATION \$0 \$0 \$787 \$787 \$0 51940 SOCIAL SECURITY \$3,3606 \$11,238 \$31,225 \$31,225 \$0 51940 GROUP INSURANCE \$33,606 \$11,238 \$31,225 \$31,225 \$0 51940 WORKMENS COMPENSATION \$596 \$223 \$633 \$610 \$(\$23) 51940 WORKMENS COMPENSATION \$596 \$222 \$633 \$610 \$(\$23) 51940 WORKMENS COMPENSATION \$596 \$222 \$760 \$760 \$13 51940 WORKMENS COMPENSATION \$596 \$222 \$760	51540	TEMPORARY	\$47,246	\$19,976	\$30,454	\$30,454	\$0
51616 OVERTIME PREMIUM PAY \$0 \$0 \$1 \$1 \$0 51700 MEAL ALLOWANCE \$0 \$0 \$100 \$0 \$0 51710 AUTO ALLOWANCE \$6,200 \$2,385 \$6,200 \$0 \$0 51740 VACATION PAY ON TERMINATION \$0 \$0 \$787 \$787 \$0 51910 SOCIAL SECURITY \$23,275 \$9,189 \$25,458 \$25,928 \$470 51920 GROUP INSURANCE \$33,606 \$112,795 \$37,837 \$39,083 \$1,246 51930 RETIREMENT \$30,061 \$11,795 \$37,837 \$39,083 \$1,246 51940 WORKMENS COMPENSATION \$596 \$223 \$633 \$610 \$233 51950 FEDERAL/OFFICE SUPPLIES \$10,942 \$2,275 \$7,609 \$0 53030 PHOTO COPIES/SUPPLIES \$1,983 \$99 \$3,300 \$3,300 \$0 54020 DUES \$763 \$307 \$748 \$748 \$0 <td>51545</td> <td>PART-TIME EMPLOYEES</td> <td>\$18,936</td> <td>\$7,912</td> <td>\$44,593</td> <td>\$44,593</td> <td>\$0</td>	51545	PART-TIME EMPLOYEES	\$18,936	\$7,912	\$44,593	\$44,593	\$0
51700 MEAL ALLOWANCE \$0 \$0 \$100 \$0 51710 AUTO ALLOWANCE \$6,200 \$2,385 \$6,200 \$6,200 \$0 51740 AVACATION PAY ON TERMINATION \$0 \$0 \$787 \$787 \$0 51910 SOCIAL SECURITY \$23,275 \$9,189 \$25,458 \$25,928 \$470 51920 GROUP INSURANCE \$33,606 \$11,238 \$31,225 \$31,225 \$0 51930 RETIREMENT \$30,061 \$11,795 \$37,837 \$39,083 \$1,246 51940 WORKMENS COMPENSATION \$596 \$223 \$633 \$610 (\$23) 51950 FEDERAL/STATE UNEMPLOYMENT \$680 \$225 \$767 \$780 \$13 51950 FEDERAL/STATE UNEMPLOYMENT \$680 \$225 \$769 \$7609 \$0 51950 FEDERAL/STATE UNEMPLOYMENT \$680 \$225 \$760 \$7600 \$13 51950 FEDERAL/STATE UNEMPLOYMENT \$680 \$225 \$760	51613	OVERTIME BASE PAY	\$0	\$0	\$1	\$1	\$0
51710 AUTO ALLOWANCE \$6,200 \$2,385 \$6,200 \$6,200 \$0 51740 VACATION PAY ON TERMINATION \$0 \$0 \$787 \$787 \$0 51910 SOCIAL SECURITY \$23,275 \$9,189 \$25,458 \$25,928 \$470 51920 GROUP INSURANCE \$33,606 \$11,238 \$31,225 \$31,225 \$0 51930 RETIREMENT \$30,051 \$11,795 \$37,837 \$39,083 \$1,246 51940 WORKMENS COMPENSATION \$596 \$223 \$633 \$610 \$23 51950 FEDERAL/STATE UNEMPLOYMENT \$696 \$223 \$633 \$510 \$23 53030 PHOTO COPIES/SUPPLIES \$10,942 \$2,275 \$7,609 \$7,609 \$0 53110 COMPUTER SUPPLIES \$1,942 \$2,275 \$7,609 \$7,609 \$0 53110 COMPUTER SUPPLIES \$1,942 \$2,275 \$7,609 \$7,609 \$0 54020 DUES \$1,951 \$1,415	51616	OVERTIME PREMIUM PAY	\$0	\$0	\$1	\$1	\$0
51740 VACATION PAY ON TERMINATION \$0 \$0 \$787 \$787 \$0 51910 SOCIAL SECURITY \$23,275 \$9,189 \$25,488 \$25,928 \$470 51920 GROUP INSURANCE \$33,606 \$11,238 \$31,225 \$31,225 \$0 51930 RETIREMENT \$30,051 \$11,795 \$37,837 \$39,083 \$12,46 51940 WORKMENS COMPENSATION \$596 \$223 \$633 \$610 (\$23) 51950 FEDERAL/STATE UNEMPLOYMENT \$690 \$285 \$767 \$780 \$13 53020 GENERAL OFFICE SUPPLIES \$10,942 \$2,275 \$7,609 \$7,609 \$0 53110 COMPUTER SUPPLIES \$6,750 \$1,415 \$4,600 \$0 \$0 54020 DUES \$1,983 \$99 \$3,300 \$3,300 \$0 54030 PUBLICATIONS \$6,215 \$2,292 \$6,300 \$6,700 \$0 60430 BOOK REPAIRS AND BINDING \$0 \$0 \$	51700	MEAL ALLOWANCE	\$0	\$0	\$100	\$100	\$0
51910 SOCIAL SECURITY \$23,275 \$9,189 \$25,458 \$25,928 \$470 51920 GROUP INSURANCE \$33,606 \$11,238 \$31,225 \$31,225 \$0 51930 RETIREMENT \$30,051 \$11,795 \$37,837 \$39,083 \$1,246 51940 WORKMENS COMPENSATION \$596 \$223 \$633 \$610 (\$23) 51950 FEDERAL/STATE UNEMPLOYMENT \$690 \$285 \$767 \$780 \$13 53020 GENERAL OFFICE SUPPLIES \$10,942 \$2,275 \$7,609 \$7,609 \$0 53110 COMPUTER SUPPLIES \$10,942 \$2,275 \$7,609 \$7,609 \$0 54100 DUES \$6,750 \$1,415 \$4,600 \$4,600 \$0 54020 DUES \$763 \$307 \$748 \$748 \$0 54030 PUBLICATIONS \$6,215 \$2,292 \$6,300 \$6,300 \$0 6430 BOOK REPAIRS AND BINDING \$0 \$0 \$50	51710	AUTO ALLOWANCE	\$6,200	\$2,385	\$6,200	\$6,200	\$0
51920 GROUP INSURANCE \$33,606 \$11,238 \$31,225 \$31,225 \$0 51930 RETIREMENT \$30,051 \$11,795 \$37,837 \$39,083 \$1,246 51940 WORKMENS COMPENSATION \$596 \$223 \$633 \$610 (\$23) 51950 FEDERAL/STATE UNEMPLOYMENT \$690 \$285 \$767 \$780 \$13 53020 GENERAL OFFICE SUPPLIES \$10,942 \$2,275 \$7,609 \$7,609 \$0 53030 PHOTO COPIES/SUPPLIES \$6,750 \$1,415 \$4,600 \$4,600 \$0 53110 COMPUTER SUPPLIES \$1,983 \$99 \$3,300 \$3,300 \$0 54020 DUES \$1,983 \$99 \$3,300 \$3,300 \$0 54020 DUES \$763 \$307 \$748 \$748 \$0 60430 BOOK REPAIRS AND BINDING \$6,215 \$2,292 \$6,300 \$50 \$0 62955 IINTERNET SERVICES \$1,149 \$314 \$1,960 <td>51740</td> <td>VACATION PAY ON TERMINATION</td> <td>\$0</td> <td>\$0</td> <td>\$787</td> <td>\$787</td> <td>\$0</td>	51740	VACATION PAY ON TERMINATION	\$0	\$0	\$787	\$787	\$0
51930 RETIREMENT \$30,051 \$11,795 \$37,837 \$39,083 \$1,246 51940 WORKMENS COMPENSATION \$596 \$223 \$633 \$610 (\$23) 51950 FEDERAL/STATE UNEMPLOYMENT \$690 \$285 \$767 \$780 \$13 53020 GENERAL OFFICE SUPPLIES \$10,942 \$2,275 \$7,609 \$7,609 \$0 53030 PHOTO COPIES/SUPPLIES \$6,750 \$1,415 \$4,600 \$4,600 \$0 53110 COMPUTER SUPPLIES \$1,983 \$99 \$3,300 \$3,300 \$0 54020 DUES \$763 \$307 \$748 \$748 \$0 54020 DUES \$763 \$307 \$748 \$748 \$0 54020 DUBLICATIONS \$6,255 \$2,292 \$6,300 \$6,300 \$0 60430 BOOK REPAIRS AND BINDING \$0 \$50 \$50 \$50 \$0 62955 INTERNET SERVICES \$1,449 \$314 \$1,960 \$1,960 </td <td>51910</td> <td>SOCIAL SECURITY</td> <td>\$23,275</td> <td>\$9,189</td> <td>\$25,458</td> <td>\$25,928</td> <td>\$470</td>	51910	SOCIAL SECURITY	\$23,275	\$9,189	\$25,458	\$25,928	\$470
51940 WORKMENS COMPENSATION \$596 \$223 \$633 \$610 (\$23) 51950 FEDERAL/STATE UNEMPLOYMENT \$690 \$285 \$767 \$780 \$13 53020 GENERAL OFFICE SUPPLIES \$10,942 \$2,275 \$7,609 \$7,609 \$0 53030 PHOTO COPIES/SUPPLIES \$6,750 \$1,415 \$4,600 \$4,600 \$0 53110 COMPUTER SUPPLIES \$1,983 \$99 \$3,300 \$3,300 \$0 54020 DUES \$763 \$307 \$748 \$748 \$0 54030 PUBLICATIONS \$6,215 \$2,292 \$6,300 \$6,300 \$0 64030 PUBLICATIONS \$6,215 \$2,292 \$6,300 \$6,300 \$0 64030 PUBLICATIONS \$6,215 \$2,292 \$6,300 \$50 \$50 \$0 62935 INTERNET SAND BINDING \$0 \$0 \$50 \$50 \$0 \$0 \$0 \$0 \$0 \$0 \$0 \$0	51920	GROUP INSURANCE	\$33,606	\$11,238	\$31,225	\$31,225	\$0
51950 FEDERAL/STATE UNEMPLOYMENT \$690 \$285 \$767 \$780 \$13 53020 GENERAL OFFICE SUPPLIES \$10,942 \$2,275 \$7,609 \$7,609 \$0 53030 PHOTO COPIES/SUPPLIES \$6,750 \$1,415 \$4,600 \$4,600 \$0 53110 COMPUTER SUPPLIES \$1,983 \$99 \$3,300 \$3,300 \$0 54020 DUES \$763 \$307 \$748 \$748 \$0 54030 PUBLICATIONS \$6,215 \$2,292 \$6,300 \$6,300 \$0 64030 BOOK REPAIRS AND BINDING \$0 \$0 \$50 \$50 \$0 62630 FIRE & SECURITY SERVICES \$1,149 \$314 \$1,960 \$1,960 \$0 63951 INTERNET SERVICES \$4,435 \$1,843 \$6,000 \$7,800 \$1,800 63952 INTERNET SERVICES \$1,955 \$1,945 \$7,280 \$7,280 \$0 63920 MISCELLANEOUS \$1,955 \$179 \$1,000<	51930	RETIREMENT	\$30,051	\$11,795	\$37,837	\$39,083	\$1,246
53020 GENERAL OFFICE SUPPLIES \$10,942 \$2,275 \$7,609 \$7,609 \$0 53030 PHOTO COPIES/SUPPLIES \$6,750 \$1,415 \$4,600 \$0 \$0 53110 COMPUTER SUPPLIES \$1,983 \$99 \$3,300 \$3,300 \$0 54020 DUES \$763 \$307 \$748 \$748 \$0 54030 PUBLICATIONS \$6,215 \$2,292 \$6,300 \$0 \$0 64303 BOOK REPAIRS AND BINDING \$0 \$0 \$50 \$50 \$0 62630 FIRE & SECURITY SERVICES \$1,149 \$314 \$1,960 \$1,960 \$0 62955 INTERNET SERVICES \$4,435 \$1,843 \$6,000 \$7,800 \$1,800 63920 MACHINE MAINTENANCE \$5,237 \$449 \$7,280 \$7,280 \$0 63920 MISCELLANEOUS \$1,955 \$179 \$1,000 \$0 \$0 64790 POSTAGE \$568 \$46 \$500 \$500	51940	WORKMENS COMPENSATION	\$596	\$223	\$633	\$610	(\$23)
53030 PHOTO COPIES/SUPPLIES \$6,750 \$1,415 \$4,600 \$4,600 \$0 53110 COMPUTER SUPPLIES \$1,983 \$99 \$3,300 \$3,300 \$0 54020 DUES \$763 \$307 \$748 \$748 \$0 54030 PUBLICATIONS \$6,215 \$2,292 \$6,300 \$6,300 \$0 64030 BOOK REPAIRS AND BINDING \$0 \$0 \$50 \$50 \$0 62630 FIRE & SECURITY SERVICES \$1,149 \$314 \$1,960 \$1,960 \$0 62955 INTERNET SERVICES \$1,419 \$314 \$1,960 \$1,800 \$0 63500 MACHINE MAINTENANCE \$5,237 \$449 \$7,280 \$7,280 \$0 63920 MISCELLANEOUS \$1,955 \$179 \$1,000 \$0 64790 POSTAGE \$558 \$46 \$500 \$500 \$0 64790 PROGRAMS: SUMMER/AUTHOR VISITS \$2,890 \$1,332 \$2,800 \$4,300 \$1,5	51950	FEDERAL/STATE UNEMPLOYMENT	\$690	\$285	\$767	\$780	\$13
53110 COMPUTER SUPPLIES \$1,983 \$99 \$3,300 \$3,300 \$0 54020 DUES \$763 \$307 \$748 \$748 \$0 54030 PUBLICATIONS \$6,215 \$2,292 \$6,300 \$0 60430 BOOK REPAIRS AND BINDING \$0 \$0 \$50 \$50 \$0 62630 FIRE & SECURITY SERVICES \$1,149 \$314 \$1,960 \$1,960 \$0 62955 INTERNET SERVICES \$1,449 \$314 \$1,960 \$1,800 63500 MACHINE MAINTENANCE \$4,435 \$1,843 \$6,000 \$7,800 \$1,800 63500 MISCELLANEOUS \$1,955 \$179 \$1,000 \$0 64790 POSTAGE \$558 \$46 \$500 \$500 \$0 64970 PROGRAMS: SUMMER/AUTHOR VISITS \$2,890 \$1,332 \$2,800 \$4,300 \$1,500 65474 REPAIRS-MIN LIBRARY \$836 \$300 \$1,000 \$0 65478 REPAIR	53020	GENERAL OFFICE SUPPLIES	\$10,942	\$2,275	\$7,609	\$7,609	\$ 0
\$4020 DUES \$763 \$307 \$748 \$748 \$0 \$4030 PUBLICATIONS \$6,215 \$2,292 \$6,300 \$6,300 \$0 \$60430 BOOK REPAIRS AND BINDING \$0 \$0 \$50 \$50 \$0 \$62630 FIRE & SECURITY SERVICES \$1,149 \$314 \$1,960 \$1,960 \$0 \$62955 INTERNET SERVICES \$4,435 \$1,843 \$6,000 \$7,800 \$1,800 \$63500 MACHINE MAINTENANCE \$5,237 \$449 \$7,280 \$7,280 \$0 \$63920 MISCELLANEOUS \$1,955 \$179 \$1,000 \$1,000 \$0 \$64790 POSTAGE \$558 \$46 \$500 \$500 \$0 \$6490 PROGRAMS: SUMMER/AUTHOR VISITS \$2,890 \$1,332 \$2,800 \$4,300 \$1,500 \$65470 REPAIRS-MAIN LIBRARY \$11,578 \$830 \$13,000 \$13,000 \$0 \$65474 REPAIRS-PORT OCONNOR LIBRARY \$836 \$300 \$1,000 \$1,000 \$0 \$65475 REPAIRS-SEADRIFT LIBRARY \$836 \$300 \$1,000 \$1,000 \$0 \$65476 REPAIRS-SEADRIFT LIBRARY \$836 \$300 \$1,000 \$1,000 \$0 \$65477 REPAIRS-SEADRIFT LIBRARY \$836 \$300 \$1,000 \$1,000 \$0 \$65478 REPAIRS-SEADRIFT LIBRARY \$836 \$300 \$1,000 \$1,000 \$0 \$65476 TRAVEL IN COUNTY \$0 \$0 \$1,000 \$1,000 \$0	53030	PHOTO COPIES/SUPPLIES	\$6,750	\$1,415	\$4,600	\$4,600	\$ 0
54030 PUBLICATIONS \$6,215 \$2,292 \$6,300 \$6,300 \$0 60430 BOOK REPAIRS AND BINDING \$0 \$0 \$50 \$50 \$0 62630 FIRE & SECURITY SERVICES \$1,149 \$314 \$1,960 \$1,960 \$0 62955 INTERNET SERVICES \$4,435 \$1,843 \$6,000 \$7,800 \$1,800 63500 MACHINE MAINTENANCE \$5,237 \$449 \$7,280 \$7,280 \$0 63920 MISCELLANEOUS \$1,955 \$179 \$1,000 \$1,000 \$0 64790 POSTAGE \$558 \$46 \$500 \$500 \$0 64970 PROGRAMS: SUMMER/AUTHOR VISITS \$2,890 \$1,332 \$2,800 \$4,300 \$1,500 65470 REPAIRS-MAIN LIBRARY \$11,578 \$830 \$13,000 \$1,000 \$0 65474 REPAIRS-PORT OCONNOR LIBRARY \$836 \$300 \$1,000 \$3,000 \$0 65478 REPAIRS-SEADRIFT LIBRARY \$6,740 \$1,73	53110	COMPUTER SUPPLIES	\$1,983	\$99	\$3,300	\$3,300	\$0
60430 BOOK REPAIRS AND BINDING \$0 \$50 \$50 \$0 62630 FIRE & SECURITY SERVICES \$1,149 \$314 \$1,960 \$1,960 \$0 62955 INTERNET SERVICES \$4,435 \$1,843 \$6,000 \$7,800 \$1,800 63500 MACHINE MAINTENANCE \$5,237 \$449 \$7,280 \$7,280 \$0 63920 MISCELLANEOUS \$1,955 \$179 \$1,000 \$1,000 \$0 64790 POSTAGE \$558 \$46 \$500 \$500 \$0 64970 PROGRAMS: SUMMER/AUTHOR VISITS \$2,890 \$1,332 \$2,800 \$4,300 \$1,500 65470 REPAIRS-MAIN LIBRARY \$11,578 \$830 \$13,000 \$13,000 \$0 65474 REPAIRS-PORT OCONNOR LIBRARY \$836 \$300 \$1,000 \$0 65478 REPAIRS-SEADRIFT LIBRARY \$6,740 \$1,736 \$3,000 \$3,000 \$0 66192 TELEPHONE SERVICES \$8,410 \$2,725 \$8,000	54020	DUES	\$763	\$307	\$748	\$748	\$0
62630 FIRE & SECURITY SERVICES \$1,149 \$314 \$1,960 \$1,960 \$0 62955 INTERNET SERVICES \$4,435 \$1,843 \$6,000 \$7,800 \$1,800 63500 MACHINE MAINTENANCE \$5,237 \$449 \$7,280 \$0 63920 MISCELLANEOUS \$1,955 \$179 \$1,000 \$1,000 \$0 64790 POSTAGE \$558 \$46 \$500 \$500 \$0 64970 PROGRAMS: SUMMER/AUTHOR VISITS \$2,890 \$1,332 \$2,800 \$4,300 \$1,500 65470 REPAIRS-MAIN LIBRARY \$11,578 \$830 \$13,000 \$1,000 \$0 65474 REPAIRS-PORT OCONNOR LIBRARY \$836 \$300 \$1,000 \$0 65478 REPAIRS-SEADRIFT LIBRARY \$6,740 \$1,736 \$3,000 \$3,000 \$0 66192 TELEPHONE SERVICES \$8,410 \$2,725 \$8,000 \$0 66476 TRAVEL IN COUNTY \$0 \$0 \$1,000 \$1,000 <td>54030</td> <td>PUBLICATIONS</td> <td>\$6,215</td> <td>\$2,292</td> <td>\$6,300</td> <td>\$6,300</td> <td>\$0</td>	54030	PUBLICATIONS	\$6,215	\$2,292	\$6,300	\$6,300	\$0
62955 INTERNET SERVICES \$4,435 \$1,843 \$6,000 \$7,800 \$1,800 63500 MACHINE MAINTENANCE \$5,237 \$449 \$7,280 \$0 63920 MISCELLANEOUS \$1,955 \$179 \$1,000 \$1,000 \$0 64790 POSTAGE \$558 \$46 \$500 \$500 \$0 64970 PROGRAMS: SUMMER/AUTHOR VISITS \$2,890 \$1,332 \$2,800 \$4,300 \$1,500 65470 REPAIRS-MAIN LIBRARY \$11,578 \$830 \$13,000 \$13,000 \$0 65474 REPAIRS-PORT OCONNOR LIBRARY \$836 \$300 \$1,000 \$1,000 \$0 65478 REPAIRS-SEADRIFT LIBRARY \$6,740 \$1,736 \$3,000 \$3,000 \$0 66192 TELEPHONE SERVICES \$8,410 \$2,725 \$8,000 \$8,000 \$0 66476 TRAVEL IN COUNTY \$0 \$0 \$1,000 \$1,000 \$0	60430	BOOK REPAIRS AND BINDING	\$0	\$0	\$50	\$50	\$0
63500 MACHINE MAINTENANCE \$5,237 \$449 \$7,280 \$7,280 \$0 63920 MISCELLANEOUS \$1,955 \$179 \$1,000 \$1,000 \$0 64790 POSTAGE \$558 \$46 \$500 \$500 \$0 64970 PROGRAMS: SUMMER/AUTHOR VISITS \$2,890 \$1,332 \$2,800 \$4,300 \$1,500 65470 REPAIRS-MAIN LIBRARY \$11,578 \$830 \$13,000 \$0 65474 REPAIRS-PORT OCONNOR LIBRARY \$836 \$300 \$1,000 \$1,000 \$0 65478 REPAIRS-SEADRIFT LIBRARY \$6,740 \$1,736 \$3,000 \$3,000 \$0 66192 TELEPHONE SERVICES \$8,410 \$2,725 \$8,000 \$8,000 \$0 66476 TRAVEL IN COUNTY \$0 \$0 \$1,000 \$1,000 \$0	62630	FIRE & SECURITY SERVICES	\$1,149	\$314	\$1,960	\$1,960	\$0
63920 MISCELLANEOUS \$1,955 \$179 \$1,000 \$1,000 \$0 64790 POSTAGE \$558 \$46 \$500 \$500 \$0 64970 PROGRAMS: SUMMER/AUTHOR VISITS \$2,890 \$1,332 \$2,800 \$4,300 \$1,500 65470 REPAIRS-MAIN LIBRARY \$11,578 \$830 \$13,000 \$13,000 \$0 65474 REPAIRS-PORT OCONNOR LIBRARY \$836 \$300 \$1,000 \$1,000 \$0 65478 REPAIRS-SEADRIFT LIBRARY \$6,740 \$1,736 \$3,000 \$3,000 \$0 66192 TELEPHONE SERVICES \$8,410 \$2,725 \$8,000 \$0 \$0 66476 TRAVEL IN COUNTY \$0 \$0 \$1,000 \$1,000 \$0	62955	INTERNET SERVICES	\$4,435	\$1,843	\$6,000	\$7,800	\$1,800
64790 POSTAGE \$558 \$46 \$500 \$500 \$0 64970 PROGRAMS: SUMMER/AUTHOR VISITS \$2,890 \$1,332 \$2,800 \$4,300 \$1,500 65470 REPAIRS-MAIN LIBRARY \$11,578 \$830 \$13,000 \$13,000 \$0 65474 REPAIRS-PORT OCONNOR LIBRARY \$836 \$300 \$1,000 \$1,000 \$0 65478 REPAIRS-SEADRIFT LIBRARY \$6,740 \$1,736 \$3,000 \$3,000 \$0 66192 TELEPHONE SERVICES \$8,410 \$2,725 \$8,000 \$8,000 \$0 66476 TRAVEL IN COUNTY \$0 \$0 \$1,000 \$1,000 \$0	63500	MACHINE MAINTENANCE	\$5,237	\$449	\$7,280	\$7,280	\$0
64970 PROGRAMS: SUMMER/AUTHOR VISITS \$2,890 \$1,332 \$2,800 \$4,300 \$1,500 65470 REPAIRS-MAIN LIBRARY \$11,578 \$830 \$13,000 \$13,000 \$0 65474 REPAIRS-PORT OCONNOR LIBRARY \$836 \$300 \$1,000 \$1,000 \$0 65478 REPAIRS-SEADRIFT LIBRARY \$6,740 \$1,736 \$3,000 \$3,000 \$0 66192 TELEPHONE SERVICES \$8,410 \$2,725 \$8,000 \$0 66476 TRAVEL IN COUNTY \$0 \$0 \$1,000 \$1,000 \$0	63920	MISCELLANEOUS	\$1,955	\$179	\$1,000	\$1,000	\$0
65470 REPAIRS-MAIN LIBRARY \$11,578 \$830 \$13,000 \$13,000 \$0 65474 REPAIRS-PORT OCONNOR LIBRARY \$836 \$300 \$1,000 \$1,000 \$0 65478 REPAIRS-SEADRIFT LIBRARY \$6,740 \$1,736 \$3,000 \$3,000 \$0 66192 TELEPHONE SERVICES \$8,410 \$2,725 \$8,000 \$8,000 \$0 66476 TRAVEL IN COUNTY \$0 \$0 \$1,000 \$1,000 \$0	64790	POSTAGE	\$558	\$46	\$500	\$500	\$0
65474 REPAIRS-PORT OCONNOR LIBRARY \$836 \$300 \$1,000 \$1,000 \$0 65478 REPAIRS-SEADRIFT LIBRARY \$6,740 \$1,736 \$3,000 \$3,000 \$0 66192 TELEPHONE SERVICES \$8,410 \$2,725 \$8,000 \$8,000 \$0 66476 TRAVEL IN COUNTY \$0 \$0 \$1,000 \$1,000 \$0	64970	PROGRAMS: SUMMER/AUTHOR VISITS	\$2,890	\$1,332	\$2,800	\$4,300	\$1,500
65478 REPAIRS-SEADRIFT LIBRARY \$6,740 \$1,736 \$3,000 \$3,000 \$0 66192 TELEPHONE SERVICES \$8,410 \$2,725 \$8,000 \$8,000 \$0 66476 TRAVEL IN COUNTY \$0 \$0 \$1,000 \$1,000 \$0	65470	REPAIRS-MAIN LIBRARY	\$11,578	\$830	\$13,000	\$13,000	\$0
66192 TELEPHONE SERVICES \$8,410 \$2,725 \$8,000 \$8,000 \$0 66476 TRAVEL IN COUNTY \$0 \$0 \$1,000 \$1,000 \$0	65474	REPAIRS-PORT OCONNOR LIBRARY	\$836	\$300	\$1,000	\$1,000	\$0
66476 TRAVEL IN COUNTY \$0 \$0 \$1,000 \$1,000 \$0	65478	REPAIRS-SEADRIFT LIBRARY	\$6,740	\$1,736	\$3,000	\$3,000	\$0
66476 TRAVEL IN COUNTY \$0 \$0 \$1,000 \$1,000 \$0	66192	TELEPHONE SERVICES	\$8,410	\$2,725	\$8,000	\$8,000	\$0
	66476	TRAVEL IN COUNTY				• •	
· · · · · · · · · · · · · · · · · · ·	66498	TRAVEL OUT OF COUNTY	\$84	\$0	\$500		\$0
66610 UTILITIES-MAIN LIBRARY \$18,793 \$4,188 \$37,343 \$37,343 \$0	66610	UTILITIES-MAIN LIBRARY	\$18,793			•	
66618 UTILITIES-POINT COMFORT LIBRARY \$4,968 \$1,128 \$8,919 \$8,919 \$0	66618	UTILITIES-POINT COMFORT LIBRARY				• •	

Tuesday, August 10, 2021 Page 62 of 225

FUND NUMBER: FUND NAME: GENERAL FUND

DEDARTMENT NUMBER 140 DEDARTMENT NAME LIBRARY

DEPAKIMENI NUMB	EK: 14U	DEPARIMENT NAME: LIBRARY					
ACCOUN NUMBE	40001111711414	<u> </u>	2020 ACTUAL	2021 ACTUAL TO DATE	2021 BUDGET	2022 BUDGET	2022 INCREASE (DECREASE)
6662	0 UTILITIES-PORT O'CONNOR LIB	RARY	\$2,190	\$661	\$10,000	\$10,000	\$0
6662	2 UTILITIES-SEADRIFT LIBRARY		\$6,491	\$1,016	\$15,449	\$15,449	\$0
7045	6 AUDIO/DVD/OTHER MATL-LIBRA	ARY	\$4,366	\$542	\$5,000	\$5,000	\$0
7055	0 BOOKS-LIBRARY		\$36,109	\$6,820	\$35,493	\$38,493	\$3,000
7075	0 CAPITAL OUTLAY		\$2,975	\$2,800	\$9,500	\$9,500	\$0
7082	5 CAPITAL OUTLAY-ROOF(S)					\$400,900	\$400,900
7114	6 E-FORMAT/DIGITAL MATL-LIBRA	ARY	\$13,440	\$4,412	\$9,000	\$9,000	\$0
7134	5 EQUIPMENT-A/C/HEAT-LIBRARY	,	\$3,050	\$0	\$500	\$500	\$0
7165	0 EQUIPMENT		\$9,106	\$0	\$12,100	\$12,100	\$0
7235	0 EQUIPMENT-OFFICE		\$0	\$0	\$500	\$500	\$0
TOTAL LIBRARY			\$573,895	\$194,155	\$641,170	\$1,056,203	\$415,033

Tuesday, August 10, 2021 Page 63 of 225

FUND NUMBER: 1000 FUND NAME: GENERAL FUND

DEPARTMENT NUMBER: 280 DEPARTMENT NAME: MISCELLANEOUS

DELAKTMENT HOMOET	N. 200 DEPARTMENT NAME. MIGE	ILLLANLUUJ				
ACCOUNT NUMBER	A COCUME NAME	2020 ACTUAL	2021 ACTUAL TO DATE	2021 BUDGET	2022 BUDGET	2022 INCREASE (DECREASE)
60368	BANK SERVICE CHARGES	(\$1,928)	(\$2,932)	\$22,000	\$22,000	\$0
60638	BANK SERVICE CHARGES	\$1,500	\$0	\$0	\$0	\$0
60910	COMMUNITY ALERT NETWORK	\$7,153	\$7,153	\$9,000	\$9,000	\$0
61364	CONSULTANT-INSURANCE/RISK MANAGEMENT	\$4,000	\$0	\$15,000	\$15,000	\$0
62862	INSURANCE-AMB MALPRACTICE	\$0	\$0	\$10	\$10	\$0
62866	INSURANCE-ERRORS AND OMISSIONS	\$0	\$0	\$1,000	\$1,000	\$0
62870	INSURANCE-LAW ENFORCEMENT LIAB	\$24,279	\$24,639	\$25,000	\$25,000	\$0
62872	INSURANCE-LIABILITY AND PROPERTY	\$617,433	\$67,427	\$725,000	\$725,000	\$0
62874	INSURANCE-NOTARY BONDS	\$71	\$71	\$500	\$500	\$0
62878	INSURANCE-SURETY BONDS	\$4,311	\$1,448	\$5,000	\$5,000	\$0
62884	INSURANCE-VEHICLE AND EQUIPMENT	\$82,508	\$85,144	\$86,000	\$86,000	\$0
62886	INSURANCE VOL FIREMEN & EMS COMP	\$10,383	\$10,381	\$11,000	\$11,000	\$0
66192	TELEPHONE SERVICES	\$28,733	\$9,452	\$40,000	\$40,000	\$0
MISCELLANEOU	S	\$778,443	\$202,782	\$939,510	\$939,510	\$0

Tuesday, August 10, 2021 Page 64 of 225

FUND NUMBER: 1000 FUND NAME: GENERAL FUND

DEPARTMENT NUMBER: 150 DEPARTMENT NAME: MUSEUM

ACCOUNT NUMBER	ACCOUNT NAME	2020 ACTUAL	2021 ACTUAL TO DATE	2021 BUDGET	2022 BUDGET	2022 INCREASE (DECREASE)
50750	MUSEUM DIRECTOR	\$40,799	\$16,077	\$41,799	\$43,053	\$1,254
51540	TEMPORARY	\$0	\$0	\$1,108	\$1,108	\$0
51545	PART-TIME EMPLOYEES	\$14,710	\$5,548	\$11,877	\$11,877	\$0
51613	OVERTIME BASE PAY	\$0	\$0	\$4	\$4	\$0
51616	OVERTIME PREMIUM PAY	\$0	\$0	\$2	\$2	\$0
51910	SOCIAL SECURITY	\$4,075	\$1,589	\$4,191	\$4,287	\$96
51920	GROUP INSURANCE	\$8,384	\$2,803	\$11,387	\$11,387	\$0
51930	RETIREMENT	\$6,266	\$2,459	\$6,229	\$6,960	\$731
51940	WORKMENS COMPENSATION	\$106	\$39	\$104	\$101	(\$3)
51950	FEDERAL/STATE UNEMPLOYMENT	\$122	\$50	\$126	\$129	\$3
53020	GENERAL OFFICE SUPPLIES	\$900	\$129	\$2,000	\$2,000	\$0
53920	BOOKS	\$0	\$0	\$600	\$600	\$0
53992	SUPPLIES-MISCELLANEOUS	\$403	\$0	\$3,000	\$3,000	\$0
54020	DUES	\$258	\$118	\$500	\$500	\$0
63210	LASALLE ODYSSEY	\$0	\$0	\$1,500	\$1,500	\$0
63500	MACHINE MAINTENANCE	\$0	\$0	\$1,500	\$1,500	\$0
63920	MISCELLANEOUS	\$1,321	\$770	\$1,700	\$1,700	\$0
65472	REPAIRS-MUSEUM	\$0	\$0	\$2,000	\$2,000	\$0
66190	TELEPHONE	\$812	\$285	\$1,500	\$1,500	\$0
66322	TRAINING-REGISTRATION FEES	\$0	\$0	\$500	\$500	\$0
66498	TRAVEL OUT OF COUNTY	\$238	\$0	\$500	\$500	\$0
66612	UTILITIES-MUSEUM	\$5,725	\$1,309	\$8,000	\$8,000	\$0
70750	CAPITAL OUTLAY	\$0	\$0	\$1,200	\$1,200	\$0
71650	EQUIPMENT	\$154	\$0	\$2,500	\$2,500	\$0
MUSEUM		\$84,273	\$31,175	\$103,827	\$105,908	\$2,081

Tuesday, August 10, 2021 Page 65 of 225

FUND NUMBER: FUND NAME: GENERAL FUND 1000 **DEPARTMENT NUMBER: 725 DEPARTMENT NAME: NUISANCE ORDINANCE ENFORCEMENT ACCOUNT** 2020 2021 ACTUAL 2021 2022 2022 INCREASE **ACCOUNT NAME** (DECREASE) **NUMBER ACTUAL** TO DATE **BUDGET BUDGET** 50755 NUISANCE OFFICER \$56.181 \$21.993 \$57.181 \$58,896 \$1,715 51700 MEAL ALLOWANCE \$0 \$0 \$100 \$100 \$0 51710 AUTO ALLOWANCE \$0 \$7,700 \$2.962 \$7,700 \$7,700 51740 VACATION PAY ON TERMINATION \$1 \$0 \$4,980 \$0 \$1 51910 SOCIAL SECURITY \$4.935 \$1.851 \$4,970 \$5.102 \$132 51920 GROUP INSURANCE \$8,470 \$2,803 \$9,537 \$9,537 \$0 51930 RETIREMENT \$7,767 \$2,837 \$7,387 \$8,450 \$1,063 51940 WORKMENS COMPENSATION \$874 \$304 \$825 \$814 (\$11)51950 FEDERAL/STATE UNEMPLOYMENT \$57 \$150 \$3 \$152 \$153 53992 SUPPLIES-MISCELLANEOUS \$702 \$69 \$1,400 \$1,400 \$0 64790 POSTAGE \$263 \$50 \$0 \$600 \$600 66192 TELEPHONE SERVICES \$909 \$0 \$1,100 \$0 \$1,100 \$0 66308 TRAINING \$0 \$0 \$1 \$1 70750 CAPITAL OUTLAY \$0 \$0 \$1 \$1 \$0

\$963

\$93,896

\$0

\$32,927

\$1

\$90,954

\$1

\$93,856

\$0

\$2,902

71648 EQUIPMENT-COMPUTER

TOTAL NUISANCE ORDINANCE ENFORCEMENT

Tuesday, August 10, 2021 Page 66 of 225

FUND NUMBER: 1000 FUND NAME: GENERAL FUND

DEPARTMENT NUMBER: 520 DEPARTMENT NAME: OTHER FINANCING

DEI AINTIMENT NOMBEI	1. 020	LI ANTIMENT NAME. OTHER TIMANGING				
ACCOUNT NUMBER		2020 ACTUAL	2021 ACTUAL TO DATE	2021 BUDGET	2022 BUDGET	2022 INCREASE (DECREASE)
90005	GAIN/LOSS ON SALE OF ASSETS	(\$118,206)	(\$61,500)	(\$62,500)	(\$1,000)	\$61,500
91075	PROCEEDS FROM CAPITAL LEASES	(\$420,184)	\$0	(\$1)	(\$1)	\$0
OTAL OTHER FINANCII	NG	(\$538,390)	(\$61,500)	(\$62,501)	(\$1,001)	\$61,500

Tuesday, August 10, 2021 Page 67 of 225

FUND NUMBER: 1000 FUND NAME: GENERAL FUND **DEPARTMENT NUMBER: 530** DEPARTMENT NAME: PARKS AND RECREATION 2022 INCREASE **ACCOUNT** 2020 2021 ACTUAL 2021 2022 **ACCOUNT NAME** (DECREASE) **NUMBER ACTUAL** TO DATE **BUDGET BUDGET** 53590 SIGNS \$0 \$0 \$5,000 \$0 \$5,000 53992 SUPPLIES-MISCELLANEOUS \$0 \$0 \$1 \$1 \$0 63920 MISCELLANEOUS \$0 \$0 \$1 \$1 \$0 66614 UTILITIES-PARKS \$0 \$0 \$1 \$1 \$0 70750 CAPITAL OUTLAY \$0 \$0 \$0 \$1 \$1 TOTAL PARKS AND RECREATION \$0 \$0 \$5,004 \$5,004 \$0

Tuesday, August 10, 2021

FUND NUMBER: 1000 FUND NAME: GENERAL FUND

DEPARTMENT NUMBER: 540 DEPARTMENT NAME: ROAD AND BRIDGE-PRECINCT #1

ACCOUNT	L. DEI AKTRIEKT WARE. KOA	2020	2021 ACTUAL	2021	2022	2022 INCREASE
NUMBER	ACCOUNT NAME	ACTUAL	TO DATE	BUDGET	BUDGET	(DECREASE)
50075	ASSISTANT FOREMAN	\$48,827	\$7,666	\$49,827	\$51,322	\$1,495
50235	COUNTY COMMISSIONER	\$67,822	\$26,470	\$68,822	\$70,887	\$2,065
50525	FOREMAN	\$51,605	\$21,200	\$52,605	\$54,183	\$1,578
50565	HEAVY EQUIPMENT OPERATOR (PRECINCTS)	\$139,359	\$54,447	\$142,359	\$146,630	\$4,271
50715	LIGHT EQUIPMENT OPERATOR	\$45,866	\$18,025	\$46,866	\$48,272	\$1,406
50765	OFFICE MANAGER - COUNTY COMMISSIONER	\$44,500	\$17,500	\$45,500	\$46,865	\$1,365
50900	SPECIAL LICENSE	\$2,340	\$907	\$2,100	\$2,100	\$0
51540	TEMPORARY	\$14,603	\$2,477	\$37,057	\$37,057	\$0
51545	PART-TIME EMPLOYEES	\$16,098	\$7,309	\$6,639	\$6,639	\$0
51603	OVERTIME BASE PAY-COVID-19	\$1,805	\$0	\$0	\$0	\$0
51604	OVERTIME PREMIUM PAY-COVID-19	\$833	\$0	\$0	\$0	\$0
51613	OVERTIME BASE PAY	\$343	\$0	\$1	\$1	\$0
51616	OVERTIME PREMIUM PAY	\$171	\$0	\$1	\$1	\$0
51630	COMP TIME PAY	\$2,547	\$3,073	\$3,073	\$1	(\$3,072)
51700	MEAL ALLOWANCE	\$0	\$0	\$1	\$1	\$0
51720	CELL PHONE ALLOWANCE	\$1,800	\$692	\$1,800	\$1,800	\$0
51740	VACATION PAY ON TERMINATION	\$0	\$16,601	\$16,602	\$1	(\$16,601)
51910	SOCIAL SECURITY	\$31,215	\$12,921	\$34,698	\$35,631	\$933
51920	GROUP INSURANCE	\$102,862	\$21,000	\$93,394	\$93,394	\$0
51922	GROUP INSUR. CORR. SUSPENSE		\$157	\$0	\$0	\$0
51930	RETIREMENT	\$47,917	\$19,782	\$51,571	\$54,316	\$2,745
51940	WORKMENS COMPENSATION	\$7,336	\$2,874	\$7,642	\$7,555	(\$87)
51950	FEDERAL/STATE UNEMPLOYMENT	\$812	\$343	\$881	\$904	\$23
53020	GENERAL OFFICE SUPPLIES	\$1,978	\$977	\$3,670	\$3,670	\$0
53210	MACHINERY PARTS/SUPPLIES	\$11,814	\$3,020	\$11,039	\$11,039	\$0
53510	ROAD & BRIDGE SUPPLIES	\$87,108	\$14,936	\$61,094	\$87,108	\$26,014
53520	TIRES AND TUBES	\$8,214	\$184	\$8,680	\$8,680	\$0
53540	GASOLINE/OIL/DIESEL/GREASE	\$21,005	\$4,670	\$40,560	\$40,560	\$0
53550	LUMBER	\$883	\$56	\$3,000	\$3,000	\$0
53580	PIPE	\$1,993	\$2,584	\$5,000	\$5,000	\$0
53590	SIGNS	\$2,142	\$85	\$7,280	\$7,280	\$0
53595	TOOLS	\$2,128	\$3,241	\$4,052	\$4,052	\$0
53597	TREES	\$0	\$0	\$234	\$234	\$0
53610	BUILDING SUPPLIES/PARTS	\$914	\$33	\$1,780	\$1,780	\$0
53630	INSECTICIDES/PESTICIDES	\$965	\$26	\$4,411	\$4,411	\$0
53640	JANITOR SUPPLIES	\$6,554	\$1,292	\$4,000	\$4,000	\$0
53992	SUPPLIES-MISCELLANEOUS	\$5,527	\$1,128	\$8,821	\$8,821	\$0
53995	UNIFORMS	\$4,231	\$863	\$2,262	\$2,262	\$0

Tuesday, August 10, 2021 Page 69 of 225

FUND NUMBER: 1000 FUND NAME: GENERAL FUND

DEPARTMENT NUMBER: 540 DEPARTMENT NAME: ROAD AND BRIDGE-PRECINCT #1

ACCOUNT NUMBER	ACCOUNT NAME	2020 ACTUAL	2021 ACTUAL TO DATE	2021 BUDGET	2022 BUDGET	2022 INCREASE (DECREASE)
60370	BLDG REPAIRS-PARKS	\$713	\$2,087	\$6,793	\$6,793	\$0
60520	BUILDING REPAIRS	\$704	\$0	\$1,560	\$1,560	\$0
60525	BUILDING REPAIRS-INSURANCE RECOVERY	\$0	\$0	\$1	\$1	\$0
60820	CLEANING-CHOC. BAYOU PARK	\$0	\$0	\$2,808	\$2,808	\$0
60850	CLEANING-INDIANOLA PARKS	\$0	\$0	\$1,560	\$1,560	\$0
62510	EQUIPMENT RENTAL	\$2,580	\$871	\$2,653	\$2,653	\$0
62660	GARBAGE COLL-MAGNOLIA BEACH	\$12,632	\$4,252	\$22,911	\$22,911	\$0
62680	GATE KEEPING-CHOC. BAYOU PARK	\$0	\$0	\$1	\$1	\$0
63350	LEGAL SERVICES	\$0	\$0	\$1	\$1	\$0
63500	MACHINE MAINTENANCE	\$11	\$0	\$300	\$300	\$0
63530	MACHINERY/EQUIPMENT REPAIRS	\$10,888	\$861	\$15,000	\$15,000	\$0
63920	MISCELLANEOUS	\$15,186	\$753	\$4,282	\$4,282	\$0
64370	OUTSIDE MAINTENANCE	\$4,268	\$3,492	\$17,496	\$17,496	\$0
64790	POSTAGE	\$49	\$22	\$156	\$156	\$0
65180	RADIO MAINTENANCE	\$0	\$0	\$390	\$390	\$0
65458	REPAIRS-FAIRGROUNDS BALL PARK	\$0	\$0	\$6,240	\$6,240	\$0
65468	REPAIRS-MAGN BEACH BOAT RAMP	\$0	\$0	\$1,872	\$1,872	\$0
65476	REPAIRS-RODEO ARENA	\$2,246	\$0	\$4,424	\$4,424	\$0
66192	TELEPHONE SERVICES	\$4,227	\$1,387	\$4,175	\$4,175	\$0
66476	TRAVEL IN COUNTY	\$363	\$94	\$936	\$936	\$0
66498	TRAVEL OUT OF COUNTY	\$3,484	\$697	\$3,354	\$3,354	\$0
66600	UTILITIES	\$3,457	\$1,977	\$2,340	\$2,340	\$0
66614	UTILITIES-PARKS	\$7,899	\$2,399	\$10,000	\$10,000	\$0
70650	BUILDING	\$9,968	\$0	\$15,000	\$15,000	\$0
70750	CAPITAL OUTLAY	\$60,460	\$0	\$59,281	\$59,281	\$0
72400	EQUIPMENT-PARKS	\$97	\$1,168	\$7,224	\$7,224	\$0
73250	IMPROVEMENTS-MAGNOLIA BEACH BOAT RAMP	\$0	\$0	\$3,275	\$3,275	\$0
73400	MACHINERY AND EQUIPMENT	\$386,045	\$0	\$54,252	\$54,252	\$0
ROAD AND BRID	GE-PRECINCT #1	\$1,309,395	\$286,600	\$1,075,607	\$1,097,742	\$22,135

Tuesday, August 10, 2021 Page 70 of 225

FUND NUMBER: 1000 FUND NAME: GENERAL FUND

DEPARTMENT NUMBER: 550 DEPARTMENT NAME: ROAD AND BRIDGE-PRECINCT #2

ACCOUNT DEPARIMENT NAME: RUAD AND BRIDGE-PRECINCT #2										
ACCOUNT NUMBER	ACCOUNT NAME	2020 ACTUAL	2021 ACTUAL TO DATE	2021 BUDGET	2022 BUDGET	2022 INCREASE (DECREASE)				
					BUDGET					
	COUNTY COMMISSIONER	\$67,822	\$26,470	\$68,822	\$70,887	\$2,065				
	FOREMAN	\$51,605	\$20,408	\$53,061	\$54,653	\$1,592				
50565	HEAVY EQUIPMENT OPERATOR (PRECINCTS)	\$126,764	\$56,535	\$144,118	\$148,442	\$4,324				
50568	HEAVY EQUIPMENT OPER.(PCTS)/ASSISTANT FOREMAN	\$48,827	\$4,791	\$49,827	\$51,322	\$1,495				
50765	OFFICE MANAGER - COUNTY COMMISSIONER	\$44,500	\$17,500	\$45,500	\$46,865	\$1,365				
	SPECIAL LICENSE	\$3,000	\$1,154	\$2,700	\$2,700	\$0				
	TEMPORARY	\$21,963	\$3,692	\$17,072	\$17,072	\$0				
51545	PART-TIME EMPLOYEES	\$3,832	\$7,670	\$13,275	\$13,275	\$0				
51613	OVERTIME BASE PAY	\$1,706	\$0	\$261	\$261	\$0				
51616	OVERTIME PREMIUM PAY	\$853	\$0	\$131	\$131	\$0				
51630	COMP TIME PAY	\$1,514	\$979	\$979	\$979	\$0				
51700	MEAL ALLOWANCE	\$0	\$0	\$1	\$1	\$0				
51720	CELL PHONE ALLOWANCE	\$1,800	\$692	\$1,800	\$1,800	\$0				
51740	VACATION PAY ON TERMINATION	\$0	\$308	\$423	\$423	\$0				
51910	SOCIAL SECURITY	\$26,937	\$10,217	\$30,446	\$31,274	\$828				
51920	GROUP INSURANCE	\$83,470	\$22,080	\$71,790	\$71,790	\$0				
51930	RETIREMENT	\$40,239	\$15,521	\$45,248	\$49,633	\$4,385				
51940	WORKMENS COMPENSATION	\$7,277	\$2,615	\$6,428	\$6,359	(\$69)				
51950	FEDERAL/STATE UNEMPLOYMENT	\$670	\$260	\$754	\$773	\$19				
53020	GENERAL OFFICE SUPPLIES	\$1,872	\$346	\$1,200	\$1,200	\$0				
53210	MACHINERY PARTS/SUPPLIES	\$9,098	\$12,924	\$20,000	\$20,000	\$0				
53510	ROAD & BRIDGE SUPPLIES	\$260,551	\$4,774	\$177,100	\$180,000	\$2,900				
53520	TIRES AND TUBES	\$79	\$1,236	\$10,000	\$10,000	\$0				
53540	GASOLINE/OIL/DIESEL/GREASE	\$20,400	\$5,051	\$38,700	\$38,700	\$0				
53550	LUMBER	\$58	\$120	\$1,500	\$1,500	\$0				
53580	PIPE	\$27,081	\$5,460	\$17,500	\$17,500	\$0				
53590	SIGNS	\$1,989	\$98	\$6,855	\$6,855	\$0				
53595	TOOLS	\$1,240	\$191	\$1,400	\$1,400	\$0				
53597	TREES	\$0	\$0	\$100	\$100	\$0				
53610	BUILDING SUPPLIES/PARTS	\$28	\$8	\$1,000	\$1,000	\$0				
53630	INSECTICIDES/PESTICIDES	\$2,464	\$525	\$14,000	\$14,000	\$0				
53640	JANITOR SUPPLIES	\$291	\$270	\$700	\$700	\$0				
53992	SUPPLIES-MISCELLANEOUS	\$5,836	\$2,174	\$7,395	\$7,395	\$0				
53995	UNIFORMS	\$4,223	\$1,367	\$4,500	\$4,500	\$0				
60520	BUILDING REPAIRS	\$1,033	\$688	\$688	\$1,000	\$312				
62510	EQUIPMENT RENTAL	\$9,033	\$552	\$7,100	\$7,100	\$0				
63290	LEGAL NOTICES	\$0	\$0	\$1	\$1	\$0				
63500	MACHINE MAINTENANCE	\$0	\$0	\$1	\$1	\$0				

Tuesday, August 10, 2021 Page 71 of 225

FUND NUMBER: 1000 FUND NAME: GENERAL FUND

DEPARTMENT NUMBER: 550 DEPARTMENT NAME: ROAD AND BRIDGE-PRECINCT #2

ACCOUNT NUMBER	ACCOUNT NAME	2020 ACTUAL	2021 ACTUAL TO DATE	2021 BUDGET	2022 BUDGET	2022 INCREASE (DECREASE)
63530	MACHINERY/EQUIPMENT REPAIRS	\$10,578	\$3,842	\$3,811	\$4,000	\$189
63920	MISCELLANEOUS	\$24,109	\$191	\$12,037	\$12,037	\$0
64370	OUTSIDE MAINTENANCE	\$5,102	\$6,401	\$12,500	\$12,500	\$0
64670	PHYSICALS	\$0	\$0	\$1	\$1	\$0
64790	POSTAGE	\$35	\$0	\$51	\$51	\$0
65180	RADIO MAINTENANCE	\$0	\$0	\$1	\$1	\$0
65463	REPAIRS-INS.RECOVERY-PIERS/BULKHEAD	\$0	\$0	\$1	\$1	\$0
66192	TELEPHONE SERVICES	\$5,934	\$2,326	\$4,000	\$6,000	\$2,000
66476	TRAVEL IN COUNTY	\$944	\$305	\$1,500	\$1,500	\$0
66498	TRAVEL OUT OF COUNTY	\$1,673	\$447	\$5,000	\$5,000	\$0
66600	UTILITIES	\$4,461	\$1,541	\$4,500	\$4,500	\$0
66614	UTILITIES-PARKS	\$1,490	\$511	\$4,300	\$4,300	\$0
70653	BUILDING-EQUIPMENT SHED/POLE BARN	\$0	\$0	\$1	\$1	\$0
70850	CAPITAL OUTLAY-PRECINCT #2	\$15,966	\$52,033	\$51,739	\$52,000	\$261
72400	EQUIPMENT-PARKS	\$0	\$0	\$500	\$500	\$0
73400	MACHINERY AND EQUIPMENT	\$8,600	\$0	\$1	\$1	\$0
73445	RENOVATION-BUILDING	\$0	\$0	\$3,815	\$3,815	\$0
ROAD AND BRID	GE-PRECINCT #2	\$956,948	\$294,274	\$966,134	\$987,800	\$21,666

Tuesday, August 10, 2021 Page 72 of 225

FUND NUMBER: 1000 FUND NAME: GENERAL FUND

DEPARTMENT NUMBER: 560 DEPARTMENT NAME: ROAD AND BRIDGE-PRECINCT #3

AKIMENI NUMBER: 560 DEPARIMENI NAME: RUAD AND BRIDGE-PRECINCI #3										
ACCOUNT NUMBER	ACCOUNT NAME	2020 ACTUAL	2021 ACTUAL TO DATE	2021 BUDGET	2022 BUDGET	2022 INCREASE (DECREASE)				
50235	COUNTY COMMISSIONER	\$68,865	\$25,411	\$68,822	\$70,887	\$2,065				
50525	FOREMAN	\$53,403	\$19,454	\$53,395	\$54,997	\$1,602				
50565	HEAVY EQUIPMENT OPERATOR (PRECINCTS)	\$119,957	\$42,473	\$140,598	\$144,816	\$4,218				
50568	HEAVY EQUIPMENT OPER.(PCTS)/ASSISTANT FOREMAN	\$48,827	\$19,047	\$49,827	\$51,322	\$1,495				
50765	OFFICE MANAGER - COUNTY COMMISSIONER	\$44,500	\$17,500	\$45,500	\$46,865	\$1,365				
50900	SPECIAL LICENSE	\$369	\$704	\$4,800	\$4,800	\$0				
51540	TEMPORARY	\$4,620	\$1,461	\$20,354	\$20,354	\$0				
51545	PART-TIME EMPLOYEES	\$0	\$0	\$11,064	\$11,064	\$0				
51613	OVERTIME BASE PAY	\$4	\$0	\$466	\$466	\$0				
51616	OVERTIME PREMIUM PAY	\$2	\$0	\$233	\$233	\$0				
51630	COMP TIME PAY	\$1,080	\$184	\$243	\$243	\$0				
51700	MEAL ALLOWANCE	\$12	\$0	\$50	\$50	\$0				
51720	CELL PHONE ALLOWANCE	\$1,800	\$658	\$1,800	\$1,800	\$0				
51740	VACATION PAY ON TERMINATION	\$0	\$2,069	\$2,069	\$1	(\$2,068)				
51910	SOCIAL SECURITY	\$25,377	\$9,678	\$30,381	\$31,204	\$823				
51920	GROUP INSURANCE	\$52,423	\$8,548	\$55,902	\$55,902	\$0				
51930	RETIREMENT	\$38,373	\$14,497	\$45,156	\$49,102	\$3,946				
51940	WORKMENS COMPENSATION	\$5,273	\$2,379	\$6,403	\$6,335	(\$68)				
51950	FEDERAL/STATE UNEMPLOYMENT	\$601	\$237	\$752	\$771	\$19				
53020	GENERAL OFFICE SUPPLIES	\$3,518	\$837	\$3,000	\$3,000	\$0				
53210	MACHINERY PARTS/SUPPLIES	\$6,981	\$3,534	\$10,000	\$10,000	\$0				
53510	ROAD & BRIDGE SUPPLIES	\$59,275	\$13,144	\$97,186	\$122,186	\$25,000				
53520	TIRES AND TUBES	\$2,524	\$668	\$5,000	\$5,000	\$0				
53540	GASOLINE/OIL/DIESEL/GREASE	\$26,512	\$4,697	\$25,500	\$35,000	\$9,500				
53550	LUMBER	\$0	\$1,096	\$1,000	\$3,500	\$2,500				
53580	PIPE	\$174	\$11,997	\$12,813	\$16,813	\$4,000				
53590	SIGNS	\$149	\$343	\$2,487	\$2,487	\$0				
53595	TOOLS	\$42	\$535	\$2,500	\$2,500	\$0				
53610	BUILDING SUPPLIES/PARTS	\$129	\$43	\$3,000	\$3,000	\$0				
53630	INSECTICIDES/PESTICIDES	\$2,398	\$128	\$5,000	\$5,000	\$0				
53640	JANITOR SUPPLIES	\$0	\$0	\$2,000	\$2,000	\$0				
53992	SUPPLIES-MISCELLANEOUS	\$2,949	\$6,515	\$8,000	\$8,000	\$0				
53995	UNIFORMS	\$4,357	\$1,204	\$7,500	\$7,500	\$0				
60520	BUILDING REPAIRS	\$522	\$611	\$6,705	\$6,705	\$0				
62510	EQUIPMENT RENTAL	\$1,037	\$830	\$2,495	\$17,495	\$15,000				
62672	GARBAGE COLL-OLIVIA	\$0	\$105	\$105	\$105	\$0				
63290	LEGAL NOTICES	\$0	\$0	\$100	\$100	\$0				
63350	LEGAL SERVICES	\$0	\$0	\$5,000	\$5,000	\$0				

Tuesday, August 10, 2021 Page 73 of 225

FUND NUMBER: 1000 FUND NAME: GENERAL FUND

DEPARTMENT NUMBER: 500 DEPARTMENT NAME: POAD AND RRIDGE-PRECINCT #3

ACCOUNT NUMBER	ACCOUNT NAME	2020 ACTUAL	2021 ACTUAL TO DATE	2021 BUDGET	2022 BUDGET	2022 INCREASE (DECREASE)
63500	MACHINE MAINTENANCE	\$320	\$320	\$5,000	\$5,000	\$0
63530	MACHINERY/EQUIPMENT REPAIRS	\$12,299	\$1,881	\$8,875	\$8,875	\$0
63920	MISCELLANEOUS	\$9,341	\$250	\$5,380	\$5,380	\$0
64640	PERMITS	\$205	\$109	\$855	\$855	\$0
64670	PHYSICALS	\$0	\$0	\$100	\$100	\$0
64790	POSTAGE	\$0	\$0	\$500	\$500	\$0
65180	RADIO MAINTENANCE	\$0	\$0	\$800	\$800	\$0
66192	TELEPHONE SERVICES	\$5,177	\$1,890	\$6,500	\$6,500	\$0
66476	TRAVEL IN COUNTY	\$476	\$0	\$1,000	\$1,000	\$0
66498	TRAVEL OUT OF COUNTY	\$1,596	\$466	\$4,300	\$4,300	\$0
66600	UTILITIES	\$6,246	\$2,557	\$6,000	\$6,000	\$0
66614	UTILITIES-PARKS	\$728	\$255	\$2,000	\$2,000	\$0
70750	CAPITAL OUTLAY	\$283,183	\$2,823	\$58,961	\$58,961	\$0
72400	EQUIPMENT-PARKS	\$0	\$0	\$10,000	\$10,000	\$0
ROAD AND BRID	GE-PRECINCT #3	\$895,627	\$221,138	\$847,477	\$916,874	\$69,397

Tuesday, August 10, 2021 Page 74 of 225

FUND NUMBER: 1000 FUND NAME: GENERAL FUND

DEPARTMENT NUMBER: 570 DEPARTMENT NAME: ROAD AND BRIDGE-PRECINCT #4

AK IMENI NUMBEK	(: 5/U DEPARTMENT NAME: RUAD AND	DKIDUE-PKELINLI #4				
ACCOUNT NUMBER	ACCOUNT NAME	2020 ACTUAL	2021 ACTUAL TO DATE	2021 BUDGET	2022 BUDGET	2022 INCREASE (DECREASE)
50235	COUNTY COMMISSIONER	\$67,822	\$26,470	\$68,822	\$70,887	\$2,065
50525	FOREMAN	\$52,061	\$20,408	\$53,061	\$54,653	\$1,592
50565	HEAVY EQUIPMENT OPERATOR (PRECINCTS)	\$154,304	\$62,976	\$189,265	\$194,943	\$5,678
50568	HEAVY EQUIPMENT OPER.(PCTS)/ASSISTANT FOREMAN				\$50,127	\$50,127
50715	LIGHT EQUIPMENT OPERATOR	\$176,680	\$69,492	\$182,640	\$235,149	\$52,509
50745	MECHANIC	\$44,660	\$17,562	\$45,660	\$47,030	\$1,370
50765	OFFICE MANAGER - COUNTY COMMISSIONER	\$44,500	\$17,500	\$45,500	\$46,865	\$1,365
50900	SPECIAL LICENSE	\$3,961	\$1,565	\$5,040	\$5,760	\$720
51540	TEMPORARY	\$52,819	\$6,974	\$33,185	\$33,185	\$0
51545	PART-TIME EMPLOYEES	\$0	\$0	\$19,532	\$19,532	\$0
51613	OVERTIME BASE PAY	\$61	\$0	\$40	\$40	\$0
51616	OVERTIME PREMIUM PAY	\$30	\$0	\$20	\$20	\$0
51630	COMP TIME PAY	\$7,839	\$0	\$376	\$376	\$0
51720	CELL PHONE ALLOWANCE	\$1,800	\$692	\$1,800	\$1,800	\$0
51740	VACATION PAY ON TERMINATION	\$0	\$0	\$1,053	\$1,053	\$0
51910	SOCIAL SECURITY	\$44,662	\$16,424	\$49,416	\$58,249	\$8,833
51920	GROUP INSURANCE	\$76,368	\$25,537	\$140,993	\$157,993	\$17,000
51930	RETIREMENT	\$62,464	\$24,635	\$73,449	\$92,267	\$18,818
51940	WORKMENS COMPENSATION	\$10,888	\$3,837	\$11,533	\$13,465	\$1,932
51950	FEDERAL/STATE UNEMPLOYMENT	\$1,181	\$452	\$1,325	\$1,584	\$259
53020	GENERAL OFFICE SUPPLIES	\$1,477	\$348	\$3,500	\$3,500	\$0
53210	MACHINERY PARTS/SUPPLIES	\$29,186	\$9,146	\$42,000	\$42,000	\$0
53510	ROAD & BRIDGE SUPPLIES	\$584,937	\$19,066	\$400,685	\$357,125	(\$43,560)
53520	TIRES AND TUBES	\$3,433	\$1,489	\$6,000	\$6,000	\$0
53540	GASOLINE/OIL/DIESEL/GREASE	\$42,490	\$11,091	\$90,100	\$46,541	(\$43,559)
53550	LUMBER	\$2,760	\$666	\$3,692	\$3,692	\$0
53580	PIPE	\$19,576	\$428	\$40,200	\$40,200	\$0
53590	SIGNS	\$15,460	\$2,491	\$7,812	\$7,812	\$0
53595	TOOLS	\$550	\$91	\$1,500	\$1,500	\$0
53610	BUILDING SUPPLIES/PARTS	\$7,795	\$0	\$5,305	\$5,305	\$0
53630	INSECTICIDES/PESTICIDES	\$240	\$0	\$30,000	\$30,000	\$0
53640	JANITOR SUPPLIES	\$0	\$0	\$250	\$250	\$0
53992	SUPPLIES-MISCELLANEOUS	\$16,079	\$4,099	\$15,000	\$15,000	\$0
60520	BUILDING REPAIRS	\$918	\$10,000	\$13,132	\$13,132	\$0
60525	BUILDING REPAIRS-INSURANCE RECOVERY	\$0	\$0	\$1	\$1	\$0
60790	CLEANING/MOWING-POC PARK	\$2,500	\$0	\$2,500	\$2,500	\$0
62510	EQUIPMENT RENTAL	\$57,835	\$22,816	\$43,459	\$43,459	\$0
62664	GARBAGE COLL-POC PARKS	\$3,663	\$1,284	\$5,640	\$5,640	\$0

Tuesday, August 10, 2021 Page 75 of 225

FUND NUMBER: 1000 FUND NAME: GENERAL FUND

DEPARTMENT NUMBER: 570 DEPARTMENT NAME: ROAD AND BRIDGE-PRECINCT #4

ACCOUNT NUMBER	ACCOUNT NAME	2020 ACTUAL	2021 ACTUAL TO DATE	2021 BUDGET	2022 BUDGET	2022 INCREASE (DECREASE)
62676	GARBAGE COLL-SEADRIFT	\$6,593	\$2,311	\$6,060	\$6,060	\$0
63350	LEGAL SERVICES	\$0	\$0	\$3,500	\$3,500	\$0
63500	MACHINE MAINTENANCE	\$0	\$0	\$500	\$500	\$0
63530	MACHINERY/EQUIPMENT REPAIRS	\$7,624	\$2,912	\$23,541	\$23,541	\$0
63635	MAINTENANCE-PARKS	\$4,839	\$2,720	\$8,160	\$8,160	\$0
63920	MISCELLANEOUS	\$3,483	\$1,418	\$3,088	\$3,088	\$0
64370	OUTSIDE MAINTENANCE	\$0	\$0	\$2,500	\$2,500	\$0
64400	OUTSIDE SERVICES	\$75,053	\$8,644	\$32,801	\$32,801	\$0
64790	POSTAGE	\$0	\$69	\$80	\$80	\$0
65180	RADIO MAINTENANCE	\$0	\$0	\$1,000	\$1,000	\$0
65464	REPAIRS-INSURANCE RECOVERY	\$0	\$0	\$5,118	\$5,118	\$0
65490	REPEATER TOWER RENTAL	\$0	\$0	\$2,000	\$2,000	\$0
66192	TELEPHONE SERVICES	\$7,425	\$2,487	\$8,000	\$8,000	\$0
66476	TRAVEL IN COUNTY	\$973	\$0	\$1,200	\$1,200	\$0
66498	TRAVEL OUT OF COUNTY	\$1,274	\$3,927	\$6,555	\$6,555	\$0
66590	UNIFORMS	\$3,049	\$1,102	\$4,000	\$4,000	\$0
66600	UTILITIES	\$21,409	\$5,645	\$25,000	\$25,000	\$0
66614	UTILITIES-PARKS	\$245	\$43	\$1,200	\$1,200	\$0
70750	CAPITAL OUTLAY	\$9,249	\$15,626	\$32,132	\$32,132	\$0
73400	MACHINERY AND EQUIPMENT	\$488,971	\$125,937	\$365,869	\$322,310	(\$43,559)
ROAD AND BRID	GE-PRECINCT #4	\$2,221,187	\$550,378	\$2,165,790	\$2,197,380	\$31,590

Tuesday, August 10, 2021 Page 76 of 225

FUND NUMBER: 1000 FUND NAME: GENERAL FUND

DEPARTMENT NUMBER: 760 DEPARTMENT NAME: SHERIFF

AK IMENI NUMBEK	: 76U DEPARIMENT NAME: SHERIFF					
ACCOUNT NUMBER	ACCOUNT NAME	2020 ACTUAL	2021 ACTUAL TO DATE	2021 BUDGET	2022 BUDGET	2022 INCREASE (DECREASE)
						• •
	ADMINISTRATIVE ASSISTANT-SHERIFF'S DEPT	\$85,292	\$33,297	\$86,572	\$89,169	\$2,597
	ADMINISTRATIVE CLERK-SHERIFF'S DEPT	\$34,446	\$13,774	\$35,813	\$36,887	\$1,074
50165	CHIEF DEPUTY SHERIFF	\$66,804	\$25,877	\$67,279	\$69,297	\$2,018
50365	DEPUTY SHERIFF	\$716,317	\$260,399	\$791,895	\$815,652	\$23,757
50415	DISPATCHER	\$310,731	\$118,906	\$334,304	\$344,333	\$10,029
50585	INVESTIGATOR (SHERIFF)	\$266,559	\$103,545	\$269,960	\$278,059	\$8,099
50705	LIEUTENANT - SHERIFF	\$58,394	\$22,667	\$58,933	\$60,701	\$1,768
50855	PATROL SERGEANT	\$188,897	\$83,065	\$215,968	\$222,447	\$6,479
50895	SHERIFF	\$70,258	\$27,195	\$70,706	\$72,827	\$2,121
50900	SPECIAL LICENSE	\$2,418	\$923	\$2,400	\$2,400	\$0
51540	TEMPORARY	\$0	\$0	\$8,748	\$8,748	\$0
51545	PART-TIME EMPLOYEES	\$19,538	\$9,107	\$9,796	\$9,796	\$0
51613	OVERTIME BASE PAY	\$15,455	\$10,675	\$28,910	\$29,777	\$867
51615	OVERTIME BASE PAY-OP STONE GARDEN	\$1,594	\$0	\$1	\$1	\$0
51616	OVERTIME PREMIUM PAY	\$7,727	\$5,337	\$13,446	\$13,849	\$403
51617	OVERTIME PREMIUM PAY-OP STONE GARDEN	\$797	\$0	\$1	\$1	\$0
51620	ADDITIONAL PAY-REGULAR RATE	\$59,617	\$56,312	\$62,163	\$64,028	\$1,865
51630	COMP TIME PAY	\$910	\$969	\$1,764	\$4,487	\$2,723
51700	MEAL ALLOWANCE	\$25	\$14	\$78	\$78	\$0
51740	VACATION PAY ON TERMINATION	\$14,331	\$10,677	\$10,678	\$4,538	(\$6,140)
51899	WORKERS COMP ADJUSTMENTS	\$0	\$0	\$1	\$1	\$0
51910	SOCIAL SECURITY	\$137,929	\$56,715	\$158,046	\$162,721	\$4,675
51920	GROUP INSURANCE	\$353,299	\$109,298	\$345,093	\$345,093	\$0
51930	RETIREMENT	\$217,159	\$89,011	\$234,910	\$268,392	\$33,482
51940	WORKMENS COMPENSATION	\$22,471	\$8,701	\$21,267	\$21,077	(\$190)
51950	FEDERAL/STATE UNEMPLOYMENT	\$4,086	\$1,738	\$4,581	\$4,725	\$144
51965	BENEFITS PAID BY GRANT	\$0	\$0	\$1	\$1	\$0
53020	GENERAL OFFICE SUPPLIES	\$10,699	(\$333)	\$9,805	\$10,000	\$195
53030	PHOTO COPIES/SUPPLIES	\$2,182	\$543	\$1,467	\$1,467	\$0
53210	MACHINERY PARTS/SUPPLIES	\$0	\$0	\$1,863	\$1,863	\$0
53430	LAW ENFORCEMENT SUPPLIES	\$9,183	\$1,759	\$17,966	\$17,966	\$0
	TIRES AND TUBES	\$9,998	\$332	\$7,000	\$9,000	\$2,000
	GASOLINE/OIL/DIESEL/GREASE	\$69,013	\$29,610	\$75,000	\$90,000	\$15,000
	FILM SUPPLIES	\$0	\$0	\$459	\$459	\$0
	SUPPLIES-MISCELLANEOUS	\$916	\$1	\$4,000	\$4,000	\$0 \$0
	UNIFORMS	\$5,371	\$403	\$7,500	\$7,500 \$7,500	\$0 \$0
54020		\$50	\$0	\$800	\$800	\$0 \$0
	AUTOMOTIVE REPAIRS	\$83,218	\$17,468	\$30,000	\$42.000	\$12,000
00300	AUTOMOTIVE INEL AIRO	ψυυ,2 10	Ψ11,400	ψου,υυυ	φ4∠,000	Ψ12,000

Tuesday, August 10, 2021 Page 77 of 225

FUND NUMBER: 1000 FUND NAME: GENERAL FUND

DEPARTMENT NUMBER: 760 DEPARTMENT NAME: SHERIFF

ACCOUNT NUMBER	ACCOUNT NAME	2020 ACTUAL	2021 ACTUAL TO DATE	2021 BUDGET	2022 BUDGET	2022 INCREASE (DECREASE)
60490	BUILDING RENTAL	\$0	\$0	\$2,800	\$2,800	\$0
60580	BUY MONEY	\$6,000	\$6,000	\$6,001	\$6,000	(\$1)
61310	COPIER RENTALS	\$3,477	\$100	\$5,000	\$5,000	\$0
61610	DARE PROGRAM	\$0	\$0	\$1	\$1	\$0
62150	DRUG TESTING	\$0	\$0	\$1,500	\$1,500	\$0
62420	EMERGENCY MEDICAL SERVICES	\$54	\$0	\$2,500	\$2,500	\$0
62570	FAX RENTALS	\$0	\$0	\$480	\$480	\$0
62640	FORENSIC TESTING	\$0	\$0	\$4,000	\$4,000	\$0
63150	K-9 SERVICES/SUPPLIES	\$6,325	\$432	\$10,000	\$10,000	\$0
63160	LAB FEES-DWI	\$0	\$0	\$100	\$100	\$0
63500	MACHINE MAINTENANCE	\$365	\$174	\$1,848	\$1,848	\$0
63530	MACHINERY/EQUIPMENT REPAIRS	\$1,833	\$0	\$1,000	\$1,000	\$0
63740	MEAL ALLOWANCE	\$52	\$65	\$3,485	\$3,485	\$0
63920	MISCELLANEOUS	\$2,290	\$1,554	\$1,595	\$1,595	\$0
64670	PHYSICALS	\$529	\$212	\$1,275	\$1,275	\$0
64790	POSTAGE	\$5,477	\$264	\$3,300	\$5,000	\$1,700
65180	RADIO MAINTENANCE	\$2,457	\$0	\$3,000	\$3,000	\$0
65464	REPAIRS-INSURANCE RECOVERY	\$11,902	\$0	\$11,593	\$11,593	\$0
65725	SECURITY SERVICES-SHERIFF	\$0	\$0	\$1	\$1	\$0
65835	SOFTWARE MAINTENANCE (ANNUAL)	\$19,987	\$0	\$18,000	\$18,000	\$0
66192	TELEPHONE SERVICES	\$8,826	\$2,958	\$13,000	\$13,000	\$0
66310	TRAINING REGISTRATION FEES/TRAVEL	\$2,551	\$655	\$4,000	\$4,000	\$0
66316	TRAINING TRAVEL OUT OF COUNTY	\$4,809	\$783	\$10,000	\$10,000	\$0
66466	TRAVEL REIMBURSEMENT-DEPUTIES	\$0	\$0	\$1,000	\$1,000	\$0
66498	TRAVEL OUT OF COUNTY	\$4,302	\$1,552	\$4,085	\$4,085	\$0
70750	CAPITAL OUTLAY	\$66,988	\$2,750	\$36,328	\$36,000	(\$328)
72660	EQUIPMENT-SOFTWARE	\$806	\$0	\$7,482	\$7,482	\$0
74055	VEHICLES	\$240,792	\$0	\$166,890	\$166,890	\$0
SHERIFF		\$3,235,502	\$1,115,482	\$3,309,438	\$3,435,775	\$126,337

Tuesday, August 10, 2021 Page 78 of 225

FUND NUMBER: 1000 FUND NAME: GENERAL FUND

DEPARTMENT NUMBER: 120 DEPARTMENT NAME: SOIL AND WATER CONSERVATION

		.=-					
	ACCOUNT NUMBER	ACCOUNT NAME	2020 ACTUAL	2021 ACTUAL TO DATE	2021 BUDGET	2022 BUDGET	2022 INCREASE (DECREASE)
	61280 C	CONTRIBUTION TO EXPENSE	\$7,750	\$7,750	\$7,750	\$7,750	\$0
OTAL SO	IL AND WATER	CONSERVATION	\$7,750	\$7,750	\$7,750	\$7,750	\$0

Tuesday, August 10, 2021 Page 79 of 225

FUND NUMBER: 1000 FUND NAME: GENERAL FUND

DEPARTMENT NUMBER: 220 DEPARTMENT NAME: TAX APPRAISAL DISTRICT

DEI AKTINERT ROMBER. ZZO		DEI ARTITERI MAITE. TAX ALT MAIDAE DIGINIGI				
ACCOUNT NUMBER	ACCOUNT NAME	2020 ACTUAL	2021 ACTUAL TO DATE	2021 BUDGET	2022 BUDGET	2022 INCREASE (DECREASE)
66100 TAX A	PPRAISAL SERVICES	\$231,984	\$133,907	\$267,814	\$267,814	\$0
66130 TAX C	OLLECTION SERVICES	\$88,010	\$51,756	\$103,513	\$103,513	\$0
AL TAX APPRAISAL DISTRI	CT	\$319.994	\$185,663	\$371.327	\$371.327	\$0

Tuesday, August 10, 2021 Page 80 of 225

FUND NUMBER: 1000 FUND NAME: GENERAL FUND

DEPARTMENT NUMBER: 800 DEPARTMENT NAME: TRANSFERS

DELAKIMENI UNWREK	: 800	DEPARTMENT NAME: TRANSFERS					
ACCOUNT NUMBER	ACCOUNT NAME		2020 ACTUAL	2021 ACTUAL TO DATE	2021 BUDGET	2022 BUDGET	2022 INCREASE (DECREASE)
97005	TRANSFER FROM R&B GENERAL		(\$600,000)	(\$600,000)	(\$600,000)	(\$600,000)	\$0
97540	TRANSFERS FROM GRANTS FUND)	\$0	\$0	(\$1)	(\$1)	\$0
98010	TRANSFERS TO AIRPORT FUND		\$46,200	\$30,000	\$30,000	\$30,000	\$0
98053	TRANSFER TO GRANTS FUND		\$0	\$0	\$1	\$1	\$0
98084	TRANSFER TO CPRJ-MMC LOANS		\$3,000,000	\$0	\$0	\$0	\$0
98097	TRANS. TO CAP.PROJCOUNTY E	NERGY TRZ#1		\$22,180	\$22,180	\$1	(\$22,179)
98405	TRANSFER TO CAPITAL IMPROVE	MENT PROJECTS	\$0	\$0	\$1	\$1	\$0
98648	TRANS. TO P.O.C. COMMUNITY CE	ENTER FUND	\$39,850	\$0	\$10,000	\$10,000	\$0
98722	TRANS.TO MEM.MED.CENTER-IND	IGENT HEALTHCARE	\$162,947	\$38,535	\$600,000	\$600,000	\$0
98723	TRANS.TO MMC-INDIG.HEALTHCA	RE PAYROLL	\$0	\$0	\$50,000	\$50,000	\$0
AL TRANSFERS			\$2,648,997	(\$509,285)	\$112,181	\$90,002	(\$22,179)

Tuesday, August 10, 2021 Page 81 of 225

FUND NUMBER: 1000 FUND NAME: GENERAL FUND

DEPARTMENT NUMBER: 790 DEPARTMENT NAME: VETERANS SERVICES

ACCOUNT NUMBER	ACCOUNT NAME	2020 ACTUAL	2021 ACTUAL TO DATE	2021 BUDGET	2022 BUDGET	2022 INCREASE (DECREASE)
50920	VETERANS' SERVICE OFFICER	\$14,380	\$5,813	\$13,939	\$15,000	\$1,061
51910	SOCIAL SECURITY	\$1,100	\$445	\$1,066	\$1,148	\$82
51930	RETIREMENT	\$1,622	\$661	\$1,585	\$1,901	\$316
51940	WORKMENS COMPENSATION	\$32	\$13	\$31	\$33	\$2
51950	FEDERAL/STATE UNEMPLOYMENT	\$32	\$13	\$32	\$35	\$3
53020	GENERAL OFFICE SUPPLIES	\$335	\$60	\$550	\$550	\$0
63920	MISCELLANEOUS	\$319	\$0	\$361	\$361	\$0
64790	POSTAGE	\$0	\$0	\$150	\$150	\$0
66316	TRAINING TRAVEL OUT OF COUNTY	\$0	\$0	\$2,940	\$2,940	\$0
66476	TRAVEL IN COUNTY	\$285	\$0	\$600	\$600	\$0
72660	EQUIPMENT-SOFTWARE	\$0	\$0	\$500	\$500	\$0
ETERANS SERV	/ICES	\$18,104	\$7,005	\$21,754	\$23,218	\$1,464

Tuesday, August 10, 2021 Page 82 of 225

FUND NUMBER: 1000 FUND NAME: GENERAL FUND

DEPARTMENT NUMBER: 380 DEPARTMENT NAME: WASTE MANAGEMENT

ACCOUNT NUMBER	ACCOUNT NAME	2020 ACTUAL	2021 ACTUAL TO DATE	2021 BUDGET	2022 BUDGET	2022 INCREASE (DECREASE)
51540	TEMPORARY	\$1,056	\$0	\$2,649	\$2,649	\$0
51545	PART-TIME EMPLOYEES	\$9,512	\$3,746	\$12,218	\$19,718	\$7,500
51910	SOCIAL SECURITY	\$808	\$287	\$1,137	\$1,711	\$574
51930	RETIREMENT	\$1,073	\$426	\$1,690	\$2,498	\$808
51940	WORKMENS COMPENSATION	\$225	\$77	\$316	\$461	\$145
51950	FEDERAL/STATE UNEMPLOYMENT	\$23	\$9	\$34	\$51	\$17
53020	GENERAL OFFICE SUPPLIES	\$289	\$249	\$1,000	\$1,000	\$0
53210	MACHINERY PARTS/SUPPLIES	\$558	\$41	\$500	\$500	\$0
53540	GASOLINE/OIL/DIESEL/GREASE	\$0	\$0	\$200	\$200	\$0
53595	TOOLS	\$0	\$0	\$400	\$400	\$0
53610	BUILDING SUPPLIES/PARTS	\$0	\$138	\$200	\$200	\$0
53640	JANITOR SUPPLIES	\$74	\$20	\$60	\$60	\$0
60012	ADVERTISING	\$0	\$0	\$1	\$100	\$99
60520	BUILDING REPAIRS	\$2,548	\$0	\$1,600	\$1,600	\$0
63530	MACHINERY/EQUIPMENT REPAIRS	\$1,887	\$0	\$2,400	\$2,400	\$0
63920	MISCELLANEOUS	\$0	\$0	\$380	\$380	\$0
64190	OIL FILTER RECYCLING	\$0	\$0	\$100	\$100	\$0
64610	PERMIT FEES-TEXAS DEPT OF HEALTH	\$0	\$0	\$1	\$1	\$0
64670	PHYSICALS	\$0	\$0	\$1	\$1	\$0
65464	REPAIRS-INSURANCE RECOVERY	\$0	\$0	\$936	\$1	(\$935)
66192	TELEPHONE SERVICES	\$2,094	\$1,004	\$2,400	\$2,620	\$220
66316	TRAINING TRAVEL OUT OF COUNTY	\$0	\$0	\$1	\$1	\$0
66476	TRAVEL IN COUNTY	\$70	\$65	\$150	\$150	\$0
66590	UNIFORMS	\$0	\$0	\$1	\$1	\$0
66600	UTILITIES	\$1,835	\$676	\$2,000	\$2,000	\$0
66830	WASTE DISPOSAL FEES	\$49,374	\$17,414	\$48,000	\$50,000	\$2,000
70750	CAPITAL OUTLAY	\$468	\$0	\$60,000	\$1,000	(\$59,000)
70760	CAPITAL OUTLAY-INSURANCE RECOVERY	\$0	\$0	\$1	\$1	\$0
OTAL WASTE MANAGE	MENT	\$71,895	\$24,150	\$138,376	\$89,804	(\$48,572)

Tuesday, August 10, 2021 Page 83 of 225

FUND NUMBER:

1000

FUND NAME:

General Fund

Sum

\$781,731

(\$13,827,349)

(\$18,122,032)

(\$18,880,564)

(\$758,532)

Tuesday, August 10, 2021 Page 84 of 225

FUND NUMBER: 2610 FUND NAME: AIRPORT FUND **DEPARTMENT NUMBER: 1 DEPARTMENT NAME: *REVENUE* ACCOUNT** 2020 2021 ACTUAL 2021 2022 2022 INCREASE **ACCOUNT NAME** (DECREASE) NUMBER **ACTUAL** TO DATE **BUDGET BUDGET** 40010 ESTIMATED BEGINNING CASH \$0 \$0 (\$49,196)(\$804) (\$50,000) 43075 STATE GRANT (\$49,995)\$0 \$0 (\$1) (\$1) 43186 FEDERAL STIMULUS (\$30,000) \$0 \$0 \$0 \$0 46010 INT INC-GENERAL GOVERNMENT (\$483) (\$640) (\$500)(\$500) \$0 47080 LEASE-AIRPORT (\$1,200)(\$500) (\$1,200)(\$1,200) \$0 TOTAL *REVENUE* (\$81,678) (\$1,140) (\$50,897) (\$51,701) (\$804)

Tuesday, August 10, 2021

FUND NUMBER: 2610 FUND NAME: AIRPORT FUND

DEPARTMENT NUMBER: 999 DEPARTMENT NAME: NO DEPARTMENT

ACCOUNT NUMBER	ACCOUNT NAME	2020 ACTUAL	2021 ACTUAL TO DATE	2021 BUDGET	2022 BUDGET	2022 INCREASE (DECREASE)
53210	MACHINERY PARTS/SUPPLIES	\$1,329	\$0	\$1,541	\$1,541	\$0
53905	OTHER SUPPLIES	\$522	\$0	\$569	\$600	\$31
60520	BUILDING REPAIRS	\$9,475	\$0	\$5,445	\$6,000	\$555
62510	EQUIPMENT RENTAL	\$107	\$0	\$201	\$201	\$0
62860	INSURANCE-AIRPORT LIABILITY	\$2,300	\$0	\$4,600	\$4,600	\$0
63530	MACHINERY/EQUIPMENT REPAIRS	\$43,503	\$0	\$6,614	\$6,614	\$0
64320	OTHER SERVICES	\$9,029	\$3,959	\$7,020	\$7,020	\$0
65180	RADIO MAINTENANCE	\$6,276	\$0	\$3,049	\$4,000	\$951
65620	RUNWAY REPAIRS	\$0	\$340	\$3,193	\$3,193	\$0
66192	TELEPHONE SERVICES	\$1,285	\$425	\$1,500	\$1,500	\$0
66600	UTILITIES	\$4,460	\$1,027	\$5,029	\$5,029	\$0
70750	CAPITAL OUTLAY	\$5,578	\$0	\$3,494	\$4,000	\$506
72055	EQUIPMENT-FUEL SYSTEM	\$1,210	\$0	\$2,000	\$2,000	\$0
73150	IMPROVEMENTS-AIRPORT	\$36,292	\$0	\$0	\$0	\$0
91010	TRANSFERS FROM GENERAL FUND	(\$46,200)	(\$30,000)	(\$30,000)	(\$30,000)	\$0
97720	TRANSFER FROM CAP.PROJAIRPORT RUNWAY	\$0	\$0	(\$1)	(\$1)	\$0
NO DEPARTMEN	Т	\$75,168	(\$24,249)	\$14,254	\$16,297	\$2,043

Tuesday, August 10, 2021 Page 86 of 225

FUND NUMBER: Sum 2610

FUND NAME:

AIRPORT FUND

(\$6,510)

(\$25,389)

(\$36,643)

(\$35,404)

\$1,239

Tuesday, August 10, 2021 Page 87 of 225

FUND NUMBER: 2620 FUND NAME: APPELATE JUDICIAL SYSTEM FUND

DEPARTMENT NUMBER: 1 DEPARTMENT NAME: *REVENUE*

DEI AKTIMENT NUMBEN.		DEI ANTMENT NAME. NEVENUE					
ACCOUNT NUMBER	ACCOUNT NAME		2020 ACTUAL	2021 ACTUAL TO DATE	2021 BUDGET	2022 BUDGET	2022 INCREASE (DECREASE)
40010	ESTIMATED BEGINNING CASH		\$0	\$0	\$0	\$0	\$0
44030	FEES-COUNTY CLERK-GEN GOVT		(\$795)	(\$220)	(\$1,000)	(\$1,000)	\$0
44055	FEES-DISTRICT COURT-JUDICIAL		(\$1,038)	(\$305)	(\$800)	(\$800)	\$0
45055	FINES-DISTRICT COURT		\$0	\$0	(\$1)	(\$1)	\$0
46010	INT INC-GENERAL GOVERNMENT		(\$1)	(\$2)	\$0	\$0	\$0
46020	INT INC-JUSTICE SYSTEM		(\$9)	(\$1)	(\$3)	(\$3)	\$0
TOTAL *REVENUE*			(\$1,843)	(\$528)	(\$1,804)	(\$1,804)	\$0

Tuesday, August 10, 2021 Page 88 of 225

FUND NUMBER: 2620 FUND NAME: APPELATE JUDICIAL SYSTEM FUND

DEPARTMENT NUMBER: 999 DEPARTMENT NAME: NO DEPARTMENT

	ACCOUNT NUMBER	ACCOUNT NAME	2020 ACTUAL	2021 ACTUAL TO DATE	2021 BUDGET	2022 BUDGET	2022 INCREASE (DECREASE)
	60195 A	PPELATE JUDICIAL SYSTEM EXPENDITURES	\$1,818	\$0	\$1,804	\$1,804	\$0
AL NO	DEPARTMENT		\$1,818	\$0	\$1,804	\$1,804	\$0

Tuesday, August 10, 2021 Page 89 of 225

FUND NUMBER: Sum 2620

FUND NAME:

Appelate Judicial System Fund

(\$25)

(\$528)

\$0

\$0

\$0

Tuesday, August 10, 2021 Page 90 of 225

FUND NUMBER: 2660 FUND NAME: COASTAL PROTECTION FUND **DEPARTMENT NUMBER: 1**

NEPARTMENT NAME: *REVENUE*

DEI ARTIMERT ROMBEI	ti I	DEI ARTIFICITI HAIFE. RETERDE						
ACCOUNT NUMBER	A COCUME NAME		2020 TUAL	2021 ACTUAL TO DATE	2021 BUDGET	2022 BUDGET	2022 INCREASE (DECREASE)	
40010	ESTIMATED BEGINNING CASH		\$0	\$0	(\$1,944,710)	(\$2,000,000)	(\$55,290)	
43188	FEDERAL REVENUE SHARING	(\$1	,034,676)	(\$731,264)	(\$500,000)	(\$500,000)	\$0	
46010	INT INC-GENERAL GOVERNMENT	1	(\$18,504)	(\$11,663)	(\$10,000)	(\$10,000)	\$0	
TOTAL *REVENUE*		(\$^	1,053,180)	(\$742,927)	(\$2,454,710)	(\$2,510,000)	(\$55,290)	

Tuesday, August 10, 2021 Page 91 of 225

FUND NUMBER: 2660 FUND NAME: COASTAL PROTECTION FUND

DEPARTMENT NUMBER: 999 DEPARTMENT NAME: NO DEPARTMENT

Automician monder	t. 555	DEI AIKIPIERI				
ACCOUNT NUMBER	400011117 114117	2020 ACTUAL	2021 ACTUAL TO DATE	2021 BUDGET	2022 BUDGET	2022 INCREASE (DECREASE)
62083	DREDGING-BOAT RAMPS	\$72,000	\$263,183	\$40,000	\$1,000	(\$39,000)
62454	ENGINEERING SERVICES	\$59,343	\$2,338	\$17,100	\$1,000	(\$16,100)
62540	EROSION STUDY	\$0	\$0	\$48,166	\$1,000	(\$47,166)
62740	GRANT SERVICES	\$30,000	\$0	\$100	\$100	\$0
64640	PERMITS	\$0	\$0	\$100	\$100	\$0
73180	IMPROVEMENTS-EROSION CONTROL	\$0	\$0	\$70,000	\$1,000	(\$69,000)
98060	TRANS.TO CPRJ BOGGY BAYOU NATURE PARK	\$7,256	\$28,620	\$28,620	\$1	(\$28,619)
NO DEPARTMEN	Т	\$168.599	\$294.141	\$204.086	\$4.201	(\$199.885)

Tuesday, August 10, 2021 Page 92 of 225

FUND NUMBER: Sum *2660*

FUND NAME:

COASTAL PROTECTION FUND

TNUILLIIUN TUNU

(\$884,582)

(\$448,786)

(\$2,250,624)

(\$2,505,799)

(\$255,175)

Tuesday, August 10, 2021 Page 93 of 225

FUND NUMBER: 2663 DEPARTMENT NUMBER		DISTRICT COURT TECHNOLOGY FUND Department name: *revenue*					
ACCOUNT NUMBER	40001111711414		2020 ACTUAL	2021 ACTUAL TO DATE	2021 BUDGET	2022 BUDGET	2022 INCREASE (DECREASE)
40010	ESTIMATED BEGINNING CASH		\$0	\$0	(\$7,103)	(\$7,500)	(\$397)
44030	FEES-COUNTY CLERK-GEN GOVT	-	(\$606)	(\$105)	(\$500)	(\$500)	\$0
44050	FEES-DISTRICT CLERK		(\$210)	(\$70)	(\$100)	(\$100)	\$0
46010	INT INC-GENERAL GOVERNMENT		(\$68)	(\$43)	(\$100)	(\$100)	\$0
TOTAL *REVENUE*			(\$884)	(\$219)	(\$7.803)	(\$8,200)	(\$397)

Tuesday, August 10, 2021 Page 94 of 225

FUND NUMBER: Sum *2663*

FUND NAME:

COUNTY AND DISTRICT COURT TECHNOLOGY FUND

(\$884)

(\$219)

(\$7,803)

(\$8,200)

(\$397)

Tuesday, August 10, 2021 Page 95 of 225

FUND NUMBER: 2667 FUND NAME: COUNTY CHILD ABUSE PREVENTION FUND **DEPARTMENT NUMBER: 1** DEPARTMENT NAME: *REVENUE* 2021 2022 INCREASE **ACCOUNT** 2020 2021 ACTUAL 2022 **ACCOUNT NAME** (DECREASE) NUMBER **ACTUAL** TO DATE **BUDGET BUDGET** 40010 ESTIMATED BEGINNING CASH \$0 \$0 (\$676)(\$24)(\$700) (\$4) (\$4) 44055 FEES-DISTRICT COURT-JUDICIAL (\$10) (\$10) \$0 46010 INT INC-GENERAL GOVERNMENT (\$7) (\$4) \$0 (\$10) (\$10) TOTAL *REVENUE* (\$11) (\$696) (\$720) (\$24) (\$8)

Tuesday, August 10, 2021 Page 96 of 225

FUND NUMBER: Sum *2667*

FUND NAME:

COUNTY CHILD ABUSE PREVENTION FUND

(\$11)

(\$8)

(\$696)

(\$720)

(\$24)

Tuesday, August 10, 2021 Page 97 of 225

FUND NUMBER: 2668 FUND NAME: COUNTY CHILD WELFARE BOARD FUND

DEPARTMENT NUMBER: 1 DEPARTMENT NAME: *REVENUE*

DEI AILIMEITI HOMB	LN. I	DEI ARTHERT HAME. RETEROL					
ACCOUN' NUMBE			2020 ACTUAL	2021 ACTUAL TO DATE	2021 BUDGET	2022 BUDGET	2022 INCREASE (DECREASE)
40010	0 ESTIMATED BEGINNING CASH		\$0	\$0	(\$6,097)	(\$6,400)	(\$303)
46010	0 INT INC-GENERAL GOVERNMENT		(\$61)	(\$36)	(\$10)	(\$10)	\$0
4905	5 JUROR DONATIONS		(\$336)	(\$196)	(\$500)	(\$500)	\$0
AL *REVENUE*			(\$397)	(\$232)	(\$6,607)	(\$6,910)	(\$303)

Tuesday, August 10, 2021 Page 98 of 225

FUND NUMBER: 2668 FUND NAME: COUNTY CHILD WELFARE BOARD FUND

DEPARTMENT NUMBER: 999 DEPARTMENT NAME: NO DEPARTMENT

DEI AINTHERT HOMBEI	1. 000	DEI ARTHERT HANE. NO DEI ARTHERT				
ACCOUNT NUMBER	ACCOUNT NAME	2020 ACTUAL	2021 ACTUAL TO DATE	2021 BUDGET	2022 BUDGET	2022 INCREASE (DECREASE)
63920	MISCELLANEOUS	\$0	\$0	\$5,197	\$6,000	\$803
AL NO DEPARTMEN	T	\$0	\$0	\$5.197	\$6.000	\$803

Tuesday, August 10, 2021 Page 99 of 225

FUND NUMBER: Sum *2668*

FUND NAME:

COUNTY CHILD WELFARE BOARD FUND

(\$397)

(\$232)

(\$1,410)

(\$910)

\$500

Tuesday, August 10, 2021 Page 100 of 225

FUND NUMBER: 2669 FUND NAME: COUNTY JURY FUND

DEPARTMENT NUMBER: 1 DEPARTMENT NAME: *REVENUE*

DEPARTMENT NUMBER	C I DEPARTMENT NAME: REVENUE					
ACCOUNT NUMBER	ACCOUNT NAME	2020 ACTUAL	2021 ACTUAL TO DATE	2021 BUDGET	2022 BUDGET	2022 INCREASE (DECREASE)
40010	ESTIMATED BEGINNING CASH		\$0	(\$158)	(\$350)	(\$192)
44030	FEES-COUNTY CLERK-GEN GOVT	(\$55)	(\$23)	(\$10)	(\$10)	\$0
44050	FEES-DISTRICT CLERK	(\$6)	(\$8)	\$0	\$0	\$0
44061	FEES-JUSTICE OF PEACE-PRECINCT #1	(\$54)	(\$29)	(\$10)	(\$10)	\$0
44062	FEES-JUSTICE OF PEACE-PRECINCT #2	(\$33)	(\$18)	(\$10)	(\$10)	\$0
44063	FEES-JUSTICE OF PEACE-PRECINCT #3	(\$15)	(\$12)	(\$10)	(\$10)	\$0
44064	FEES-JUSTICE OF PEACE-PRECINCT #4	(\$7)	(\$4)	(\$10)	(\$10)	\$0
44065	FEES-JUSTICE OF PEACE-PRECINCT #5	(\$11)	(\$3)	(\$10)	(\$10)	\$0
46010	INT INC-GENERAL GOVERNMENT	\$0	(\$1)	\$0	\$0	\$0
AL *REVENUE*		(\$181)	(\$99)	(\$218)	(\$410)	(\$192)

Tuesday, August 10, 2021 Page 101 of 225

FUND NUMBER: Sum 2669

FUND NAME:

COUNTY JURY FUND

עוטר דאטע דאטע

(\$181)

(\$99)

(\$218)

(\$410)

(\$192)

Tuesday, August 10, 2021

FUND NUMBER: 2670 FUND NAME: COURTHOUSE SECURITY FUND

DEPARTMENT NUMBER: 1 DEPARTMENT NAME: *REVENUE*

DEPART	IWENI NOWREK	: 1 UEPARIMENT NAME: *REVENUE	-				
	ACCOUNT NUMBER	ACCOUNT NAME	2020 ACTUAL	2021 ACTUAL TO DATE	2021 BUDGET	2022 BUDGET	2022 INCREASE (DECREASE)
_	40010	ESTIMATED BEGINNING CASH	\$0	\$0	(\$273,844)	(\$290,000)	(\$16,156)
	44030	FEES-COUNTY CLERK-GEN GOVT	(\$6,684)	(\$2,142)	(\$4,000)	(\$4,000)	\$0
	44055	FEES-DISTRICT COURT-JUDICIAL	(\$1,859)	(\$577)	(\$1,000)	(\$1,000)	\$0
	44061	FEES-JUSTICE OF PEACE-PRECINCT #1	(\$3,281)	(\$1,539)	(\$2,000)	(\$2,000)	\$0
	44062	FEES-JUSTICE OF PEACE PRECINCT #2	(\$2,397)	(\$1,032)	(\$1,500)	(\$1,500)	\$0
	44063	FEES-JUSTICE OF PEACE PRECINCT #3	(\$1,048)	(\$661)	(\$1,000)	(\$1,000)	\$0
	44064	FEES-JUSTICE OF PEACE PRECINCT #4	(\$591)	(\$295)	(\$800)	(\$800)	\$0
	44065	FEES-JUSTICE OF PEACE PRECINCT #5	(\$668)	(\$202)	(\$300)	(\$300)	\$0
	46010	INT INC-GENERAL GOVERNMENT	(\$2,782)	(\$1,647)	(\$3,000)	(\$3,000)	\$0
TOTAL *REV	/ENUE*		(\$19,310)	(\$8,094)	(\$287,444)	(\$303,600)	(\$16,156)

Tuesday, August 10, 2021 Page 103 of 225

FUND NUMBER: 2670 FUND NAME: COURTHOUSE SECURITY FUND

DEPARTMENT NUMBER: 999 DEPARTMENT NAME: NO DEPARTMENT

DEL VIVINEUL MOMPEN	C. 333 BELANIMENT NAME. NO.	JEI AN IMENI				
ACCOUNT NUMBER	ACCOUNT NAME	2020 ACTUAL	2021 ACTUAL TO DATE	2021 BUDGET	2022 BUDGET	2022 INCREASE (DECREASE)
63637	MAINTENANCE/REPAIRS-SECURITY SYSTEM	\$3,745	\$0	\$10,000	\$10,000	\$0
63640	MAINTSECURITY/CAMERAS/INTERCOM SYSTEMS	\$0	\$0	\$1,500	\$1,500	\$0
66310	TRAINING REGISTRATION FEES/TRAVEL	\$0	\$0	\$3,000	\$3,000	\$0
72545	EQUIPMENT SECURITY	\$0	\$0	\$130,500	\$130,500	\$0
TAL NO DEPARTMEN	Т	\$3,745	\$0	\$145,000	\$145,000	\$0

Tuesday, August 10, 2021 Page 104 of 225

FUND NUMBER: Sum 2670

FUND NAME:

COURTHOUSE SECURITY FUND

(\$15,565)

(\$8,094)

(\$142,444)

(\$158,600)

(\$16,156)

Tuesday, August 10, 2021 Page 105 of 225

FUND NUMBER: 2672 FUND NAME: COURT-INITIATED GUARDIANSHIP FUND **DEPARTMENT NUMBER: 1** DEPARTMENT NAME: *REVENUE* 2022 INCREASE **ACCOUNT** 2020 2021 ACTUAL 2021 2022 **ACCOUNT NAME** (DECREASE) NUMBER **ACTUAL** TO DATE **BUDGET BUDGET** 40010 ESTIMATED BEGINNING CASH \$0 \$0 (\$11,451) (\$1,049)(\$12,500) 44030 FEES-COUNTY CLERK-GEN GOVT (\$1,620)(\$540)(\$1,000)(\$1,000) \$0 46010 INT INC-GENERAL GOVERNMENT (\$69) (\$10) \$0 (\$108) (\$10) TOTAL *REVENUE* (\$1,728) (\$12,461) (\$13,510) (\$1,049)

(\$609)

Tuesday, August 10, 2021 Page 106 of 225

FUND NUMBER: Sum *2672*

FUND NAME:

COURT-INITIATED GUARDIANSHIP FUND

(\$1,728)

(\$609)

(\$12,461)

(\$13,510)

(\$1,049)

Tuesday, August 10, 2021 Page 107 of 225

FUND NUMBER: 2673 FUND NAME: COURT RECORD PRESERVATION FUND

DEPARTMENT NUMBER: 1 DEPARTMENT NAME: *REVENUE*

ACCOUNT 2020 2021 ACTUAL 2021 2022 2022 INCREASE **ACCOUNT NAME** (DECREASE) NUMBER **ACTUAL** TO DATE **BUDGET BUDGET** 40010 ESTIMATED BEGINNING CASH \$0 \$0 (\$35,654)(\$3,346)(\$39,000) 44030 FEES-COUNTY CLERK-GEN GOVT (\$1,570)(\$440)(\$1,000)\$0

(\$1,000) 44055 FEES-DISTRICT COURT-JUDICIAL (\$2,982)(\$879)(\$2,000)\$0 (\$2,000) 46010 INT INC-GENERAL GOVERNMENT (\$342)(\$215)(\$400)(\$400) \$0 TOTAL *REVENUE* (\$4,895) (\$1,534) (\$39,054) (\$42,400) (\$3,346)

Tuesday, August 10, 2021 Page 108 of 225

FUND NUMBER: Sum *2673*

FUND NAME:

COURT RECORD PRESERVATION FUND

(\$4,895)

(\$1,534)

(\$39,054)

(\$42,400)

(\$3,346)

Tuesday, August 10, 2021 Page 109 of 225

FUND NUMBER: 2674 FUND NAME: COURT REPORTER SERVICE FUND

DEPARTMENT NUMBER: 1 DEPARTMENT NAME: *REVENUE*

DEI AKTIMENT	NOMBEK.	. !	DEI ARTHERT HAME. RETEROL					
	OUNT IMBER	ACCOUNT NAME		2020 ACTUAL	2021 ACTUAL TO DATE	2021 BUDGET	2022 BUDGET	2022 INCREASE (DECREASE)
	40010	ESTIMATED BEGINNING CASH			\$0	(\$158)	(\$270)	(\$112)
	44030	FEES-COUNTY CLERK-GEN GOVT		(\$164)	(\$69)	(\$50)	(\$50)	\$0
	46010	INT INC-GENERAL GOVERNMENT		\$0	(\$1)	\$0	\$0	\$0
TAL *REVENU	E*			(\$164)	(\$70)	(\$208)	(\$320)	(\$112)

Tuesday, August 10, 2021 Page 110 of 225

FUND NUMBER: Sum 2674

FUND NAME:

COURT REPORTER SERVICE FUND

(\$164)

(\$70)

(\$208)

(\$320)

(\$112)

Tuesday, August 10, 2021 Page 111 of 225

FUND NUMBER: 2675 FUND NAME: COUNTY CLERK RECORDS ARCHIVE FUND **DEPARTMENT NUMBER: 1** DEPARTMENT NAME: *REVENUE* 2022 INCREASE **ACCOUNT** 2020 2021 ACTUAL 2021 2022 **ACCOUNT NAME** (DECREASE) NUMBER **ACTUAL** TO DATE **BUDGET BUDGET** 40010 ESTIMATED BEGINNING CASH \$0 \$0 (\$265,729) \$15,729 (\$250,000) 44030 FEES-COUNTY CLERK-GEN GOVT (\$47,740) (\$16,100) (\$40,000) (\$40,000) \$0 46010 INT INC-GENERAL GOVERNMENT \$0 (\$2,563)(\$1,614) (\$3,400)(\$3,400) **TOTAL *REVENUE*** (\$50,303) (\$17,714) (\$309,129) (\$293,400) \$15,729

Tuesday, August 10, 2021 Page 112 of 225

FUND NUMBER: 2675 FUND NAME: COUNTY CLERK RECORDS ARCHIVE FUND

DEPARTMENT NUMBER: 999 DEPARTMENT NAME: NO DEPARTMENT

	ACCOUNT NUMBER	ACCOUNT NAME		2021 ACTUAL TO DATE	2021 BUDGET	2022 BUDGET	2022 INCREASE (DECREASE)
_	60256 AR	CHIVE SERVICES-HISTORICAL RECORDS	\$50,908	\$0	\$50,000	\$50,000	\$0
AL NO D	DEPARTMENT		\$50,908	\$0	\$50,000	\$50,000	\$0

Tuesday, August 10, 2021 Page 113 of 225

FUND NUMBER: Sum *2675*

FUND NAME:

COUNTY CLERK RECORDS ARCHIVE FUND

\$605

(\$17,714)

(\$259,129)

(\$243,400)

\$15,729

Tuesday, August 10, 2021 Page 114 of 225

FUND NUMBER: 2676 FUND NAME: COUNTY SPECIALTY COURT FUND

DEPARTMENT NUMBER: 1 DEPARTMENT NAME: *REVENUE*

DEI AKTINENT NOMBEN	l. I	DEI ARTMENT NAME. KETENDE					
ACCOUNT NUMBER	ACCOUNT NAME		2020 ACTUAL	2021 ACTUAL TO DATE	2021 BUDGET	2022 BUDGET	2022 INCREASE (DECREASE)
40010	ESTIMATED BEGINNING CASH			\$0	(\$1,122)	(\$2,000)	(\$878)
44030	FEES-COUNTY CLERK-GEN GOVT		(\$1,092)	(\$459)	(\$500)	(\$1,000)	(\$500)
44050	FEES-DISTRICT CLERK		(\$149)	(\$196)	\$0	(\$500)	(\$500)
46010	INT INC-GENERAL GOVERNMENT		(\$2)	(\$8)	\$0	(\$10)	(\$10)
OTAL *REVENUE*			(\$1,243)	(\$663)	(\$1,622)	(\$3,510)	(\$1,888)

Tuesday, August 10, 2021 Page 115 of 225

FUND NUMBER: Sum 2676

FUND NAME:

COUNTY SPECIALTY COURT FUND

(\$1,243)

(\$663)

(\$1,622)

(\$3,510)

(\$1,888)

Tuesday, August 10, 2021 Page 116 of 225

FUND NUMBER: 2690 FUND NAME: D A FORFEITED PROPERTY FUND

DEPARTMENT NUMBER: 1 DEPARTMENT NAME: *REVENUE*

DEI A	KIMENT NOMBER	A. I	DEI ARTIFIERT HAME. KETERUE					
	ACCOUNT NUMBER	ACCOUNT NAME		2020 ACTUAL	2021 ACTUAL TO DATE	2021 BUDGET	2022 BUDGET	2022 INCREASE (DECREASE)
	40010	ESTIMATED BEGINNING CASH		\$0	\$0	(\$25,024)	(\$22,000)	\$3,024
	45060	FORFEITURES-OTHER		(\$6,575)	\$0	(\$1)	(\$1)	\$0
	46010	INT INC-GENERAL GOVERNMENT		(\$112)	(\$15)	(\$30)	(\$30)	\$0
TOTAL *RE	VENUE*			(\$6,687)	(\$15)	(\$25,055)	(\$22,031)	\$3,024

Tuesday, August 10, 2021 Page 117 of 225

FUND NUMBER: 2690 FUND NAME: D A FORFEITED PROPERTY FUND

DEPARTMENT NUMBER: 999 DEPARTMENT NAME: NO DEPARTMENT

DEFARIMENT NUMBER	333	DEPARTMENT NAME: NO DEPARTMENT				
ACCOUNT NUMBER	ACCOUNT NAME	2020 ACTUAL	2021 ACTUAL TO DATE	2021 BUDGET	2022 BUDGET	2022 INCREASE (DECREASE)
63920	MISCELLANEOUS	\$14,834	\$14,619	\$23,130	\$20,000	(\$3,130)
64280	OTHER	\$75	\$75	\$1,900	\$1,900	\$0
72100	EQUIPMENT-FURNITURE	\$0	\$0	\$1	\$1	\$0
74050	VEHICLE	\$5,183	\$0	\$0	\$0	\$0
L NO DEPARTMENT	1	\$20,09	2 \$14,694	\$25,031	\$21,901	(\$3,130)

Tuesday, August 10, 2021 Page 118 of 225

FUND NUMBER: Sum

2690

FUND NAME:

D A FORFEITED PROPERTY FUND

\$13,404

\$14,679

(\$24)

(\$130)

(\$106)

Tuesday, August 10, 2021 Page 119 of 225

FUND NUMBER: 2698 FUND NAME: DRUG/DW COURT PROGRAMS FUND

DEPARTMENT NUMBER: 1 DEPARTMENT NAME: *REVENUE*

DEFAIL MUN	IULN. I	DEFAILMENT NAME. KEVENUE						
ACCOU NUMB		20: ACTU	_	2021 ACTUAL TO DATE	2021 BUDGET	2022 BUDGET	2022 INCREASE (DECREASE)	
400	010 ESTIMATED BEGINNING CASH		\$0	\$0	(\$24,807)	(\$26,000)	(\$1,193)	
440	30 FEES-COUNTY CLERK-GEN GOV	Ţ (\$	\$2,090)	(\$218)	(\$2,000)	(\$2,000)	\$0	
440	055 FEES-DISTRICT COURT-JUDICIAL		\$0	\$0	(\$10)	(\$10)	\$0	
442	253 FEES-DRUG COURT PROGRAM		\$0	\$0	(\$10)	(\$10)	\$0	
460	010 INT INC-GENERAL GOVERNMENT		(\$244)	(\$149)	(\$250)	(\$250)	\$0	
TOTAL *REVENUE*	_		(\$2,334)	(\$367)	(\$27,077)	(\$28,270)	(\$1,193)	

Tuesday, August 10, 2021 Page 120 of 225

FUND NUMBER: 2698 FUND NAME: DRUG/DWI COURT PROGRAMS FUND

DEPARTMENT NUMBER: 999 DEPARTMENT NAME: NO DEPARTMENT

DEI AKTIMENT NUMBEN		DEI AKTIMENT NAME. NO DEI AKTIMENT				
ACCOUNT NUMBER	ACCOUNT NAME	2020 ACTUAL	2021 ACTUAL TO DATE	2021 BUDGET	2022 BUDGET	2022 INCREASE (DECREASE)
53310	PROGRAM SUPPLIES	\$0	\$0	\$10	\$10	\$0
63920	MISCELLANEOUS	\$0	\$0	\$10	\$10	\$0
65740	SERVICES	\$0	\$0	\$10	\$10	\$0
70750	CAPITAL OUTLAY	\$0	\$0	\$10	\$10	\$0
L NO DEPARTMEN	Т	\$0	\$0	\$40	\$40	\$0

Tuesday, August 10, 2021 Page 121 of 225

FUND NUMBER: Sum *2698*

FUND NAME:

Drug/Dwi Court Programs fund

(\$2,334)

(\$367)

(\$27,037)

(\$28,230)

(\$1,193)

Tuesday, August 10, 2021 Page 122 of 225

FUND NUMBER: 2699 FUND NAME: JUVENILE CASE MANAGER FUND

DEPARTMENT NUMBER: 1 DEPARTMENT NAME: *REVENUE*

DEPARIMENT NUMBER	: I DEPARIMENT NAME: "REVENU	E				
ACCOUNT NUMBER	ACCOUNT NAME	2020 ACTUAL	2021 ACTUAL TO DATE	2021 BUDGET	2022 BUDGET	2022 INCREASE (DECREASE)
40010	ESTIMATED BEGINNING CASH	\$0	\$0	(\$19,998)	(\$19,000)	\$998
44033	FEES-COUNTY COURT-JUSTICE SYSTEM	\$0	\$0	(\$10)	\$0	\$10
44061	FEES-JUSTICE OF PEACE PRECINCT #1	(\$1,289)	(\$140)	(\$1,500)	(\$500)	\$1,000
44062	FEES-JUSTICE OF PEACE PRECINCT #2	(\$1,155)	(\$192)	(\$1,000)	(\$500)	\$500
44063	FEES-JUSTICE OF PEACE PRECINCT #3	(\$430)	(\$105)	(\$1,500)	(\$500)	\$1,000
44064	FEES-JUSTICE OF PEACE PRECINCT #4	(\$242)	(\$72)	(\$500)	(\$250)	\$250
44065	FEES-JUSTICE OF PEACE PRECINCT #5	(\$155)	(\$25)	(\$500)	(\$250)	\$250
44368	FEE-TRUANCY PREVENTION/DIVERSION	(\$1,299)	(\$52)	(\$2,000)	(\$250)	\$1,750
46010	INT INC-GENERAL GOVERNMENT	(\$227)	(\$118)	(\$150)	(\$150)	\$0
TAL *REVENUE*		(\$4,797)	(\$703)	(\$27,158)	(\$21,400)	\$5,758

Tuesday, August 10, 2021 Page 123 of 225

FUND NUMBER: 2699 FUND NAME: JUVENILE CASE MANAGER FUND

DEPARTMENT NUMBER: 999 DEPARTMENT NAME: NO DEPARTMENT

DEPARIMENT NUMBER:	. 333	DEPARIMENT NAME: NU DEPARIMENT					
ACCOUNT NUMBER	ACCOUNT NAME	2020 ACTUA		2021 ACTUAL TO DATE	2021 BUDGET	2022 BUDGET	2022 INCREASE (DECREASE)
50630	JUVENILE CASE MANAGER	\$4,	000	\$1,539	\$4,000	\$4,000	\$0
51795	SALARIES		\$0	\$0	\$1	\$1	\$0
51910	SOCIAL SECURITY	\$	290	\$112	\$306	\$306	\$0
51920	GROUP INSURANCE	\$	808	\$264	\$800	\$800	\$0
51930	RETIREMENT	\$	1 51	\$175	\$455	\$507	\$52
51940	WORKMENS COMPENSATION		\$9	\$3	\$9	\$9	\$0
51950	FEDERAL/STATE UNEMPLOYMENT		\$9	\$4	\$9	\$9	\$0
51963	BENEFITS		\$0	\$0	\$1	\$1	\$0
TAL NO DEPARTMENT	ſ	\$5	,568	\$2,096	\$5,581	\$5,633	\$52

Tuesday, August 10, 2021 Page 124 of 225

FUND NUMBER: Sum 2699

FUND NAME:

JUVENILE CASE MANAGER FUND

\$771

\$1,393

(\$21,577)

(\$15,767)

\$5,810

Tuesday, August 10, 2021 Page 125 of 225

FUND NUMBER: 2706 FUND NAME: FAMILY PROTECTION FUND **DEPARTMENT NUMBER: 1 DEPARTMENT NAME: *REVENUE* ACCOUNT** 2020 2021 ACTUAL 2021 2022 2022 INCREASE **ACCOUNT NAME** (DECREASE) NUMBER **ACTUAL** TO DATE **BUDGET BUDGET** 40010 ESTIMATED BEGINNING CASH \$0 \$0 (\$13,179) (\$821) (\$14,000) 44030 FEES-COUNTY CLERK-GEN GOVT (\$375) (\$105)(\$300)\$0 (\$300)

(\$255) (\$400)\$0 (\$840)(\$400) 46010 INT INC-GENERAL GOVERNMENT (\$129)(\$79)(\$100)(\$100) \$0 TOTAL *REVENUE* (\$1,344) (\$439) (\$13,979) (\$14,800) (\$821)

44055 FEES-DISTRICT COURT-JUDICIAL

Tuesday, August 10, 2021 Page 126 of 225

FUND NUMBER: Sum 2706

FUND NAME:

Family protection fund

(\$1,344)

(\$439)

(\$13,979)

(\$14,800)

(\$821)

Tuesday, August 10, 2021 Page 127 of 225

FUND NUMBER: 2715 FUND NAME: JUVENILE DELINQUENCY PREVENTION FUND **DEPARTMENT NUMBER: 1** DEPARTMENT NAME: *REVENUE* ACCOUNT 2020 2021 ACTUAL 2022 INCREASE 2021 2022 **ACCOUNT NAME** (DECREASE) **ACTUAL** NUMBER TO DATE **BUDGET BUDGET** \$0 40010 ESTIMATED BEGINNING CASH \$0 (\$9,051) (\$149) (\$9,200) (\$94) 46010 INT INC-GENERAL GOVERNMENT (\$54)(\$100) (\$100) \$0

(\$94)

(\$54)

(\$9,151)

(\$9,300)

(\$149)

TOTAL *REVENUE*

Tuesday, August 10, 2021 Page 128 of 225

FUND NUMBER: Sum 2715

FUND NAME:

JUVENILE DELINQUENCY PREVENTION FUND

(\$94)

(\$54)

(\$9,151)

(\$9,300)

(\$149)

Tuesday, August 10, 2021 Page 129 of 225

FUND NUMBER: 2719 FUND NAME: JUSTICE COURT TECHNOLOGY FUND

DEPARTMENT NUMBER: 1 DEPARTMENT NAME: *REVENUE*

DEPARIMEN	II NUMREK	K: I DEPARTMENT NAME: "REVENUE"					
	COUNT UMBER	40001017 114447	2020 ACTUAL	2021 ACTUAL TO DATE	2021 BUDGET	2022 BUDGET	2022 INCREASE (DECREASE)
	40010	ESTIMATED BEGINNING CASH	\$0	\$0	(\$92,575)	\$0	\$92,575
	44061	FEES-JUSTICE OF PEACE-PRECINCT #1	(\$3,014)	(\$1,308)	(\$931)	(\$1)	\$930
	44062	FEES-JUSTICE OF PEACE PRECINCT #2	(\$2,354)	(\$924)	(\$593)	(\$1)	\$592
	44063	FEES-JUSTICE OF PEACE PRECINCT #3	(\$1,023)	(\$576)	(\$408)	(\$1)	\$407
	44064	FEES-JUSTICE OF PEACE PRECINCT #4	(\$612)	(\$290)	(\$121)	(\$1)	\$120
	44065	FEES-JUSTICE OF PEACE PRECINCT #5	(\$610)	(\$182)	(\$111)	(\$1)	\$110
	46010	INT INC-GENERAL GOVERNMENT	(\$115)	(\$412)	\$0	\$0	\$0
	46020	INT INC-JUSTICE SYSTEM	(\$822)	(\$146)	(\$557)	(\$1)	\$556
TOTAL *REVEN	UE*		(\$8,550)	(\$3,838)	(\$95,296)	(\$6)	\$95,290

Tuesday, August 10, 2021 Page 130 of 225

FUND NUMBER: 2719 FUND NAME: JUSTICE COURT TECHNOLOGY FUND

DEPARTMENT NUMBER: 999 DEPARTMENT NAME: NO DEPARTMENT

DEPARTMENT NUMBER	. 333	DEPARTMENT NAME: NU DEPARTMENT				
ACCOUNT NUMBER	ACCOUNT NAME	2020 ACTUAL	2021 ACTUAL TO DATE	. 2021 BUDGET	2022 BUDGET	2022 INCREASE (DECREASE)
63500	MACHINE MAINTENANCE	\$	0 \$0	\$1	\$1	\$0
70751	CAPITAL OUTLAY-JP PCT #1	\$	0 \$0	\$19,708	\$1	(\$19,707)
70752	CAPITAL OUTLAY-JP PCT #2	\$1,04	1 \$0	\$26,925	\$1	(\$26,924)
70753	CAPITAL OUTLAY-JP PCT #3	\$1,07	6 \$7,538	\$23,929	\$1	(\$23,928)
70754	CAPITAL OUTLAY-JP PCT #4	\$	0 \$0	\$14,831	\$1	(\$14,830)
70755	CAPITAL OUTLAY-JP PCT #5	\$	0 \$0	\$9,902	\$1	(\$9,901)
L NO DEPARTMEN	Т	\$2,1	17 \$7,538	\$95,296	\$6	(\$95,290)

Tuesday, August 10, 2021 Page 131 of 225

FUND NUMBER: Sum 2719

FUND NAME:

JUSTICE COURT TECHNOLOGY FUND

(\$6,433)

\$3,700

\$0

\$0

\$0

Tuesday, August 10, 2021 Page 132 of 225

FUND NUMBER: 2720 FUND NAME: JUSTICE COURT BUILDING SECURITY FUND

DEPARTMENT NUMBER: 1 DEPARTMENT NAME: *REVENUE*

ACCOUNT NUMBER	ACCOUNT NAME	2020 ACTUAL	2021 ACTUAL TO DATE	2021 BUDGET	2022 BUDGET	2022 INCREASE (DECREASE)
40010	ESTIMATED BEGINNING CASH	\$0	\$0	(\$6,460)	(\$6,800)	(\$340)
44061	FEES-JUSTICE OF PEACE-PRECINCT #1	(\$220)	(\$34)	(\$400)	(\$300)	\$100
44062	FEES-JUSTICE OF PEACE PRECINCT #2	(\$257)	(\$53)	(\$400)	(\$300)	\$100
44063	FEES-JUSTICE OF PEACE PRECINCT #3	(\$107)	(\$23)	(\$400)	(\$200)	\$200
44064	FEES-JUSTICE OF PEACE PRECINCT #4	(\$83)	(\$32)	(\$300)	(\$100)	\$200
44065	FEES-JUSTICE OF PEACE PRECINCT #5	(\$42)	(\$11)	(\$100)	(\$50)	\$50
46010	INT INC-GENERAL GOVERNMENT	(\$65)	(\$39)	(\$50)	(\$50)	\$0
REVENUE		(\$773)	(\$192)	(\$8,110)	(\$7,800)	\$310

Tuesday, August 10, 2021 Page 133 of 225

FUND NUMBER: 2720 FUND NAME: JUSTICE COURT BUILDING SECURITY FUND

DEPARTMENT NUMBER: 999 DEPARTMENT NAME: NO DEPARTMENT

ACCOUNT NUMBER	ACCOUNT NAME	2020 ACTUAL	2021 ACTUAL TO DATE	2021 BUDGET	2022 BUDGET	2022 INCREASE (DECREASE)
63920	MISCELLANEOUS	\$275	\$275	\$275	\$275	\$0
72545	EQUIPMENT SECURITY	\$0	\$0	\$5,725	\$5,725	\$0
TAL NO DEPARTMEN	Т	\$275	\$275	\$6,000	\$6,000	\$0

Tuesday, August 10, 2021 Page 134 of 225

FUND NUMBER: Sum 2720

FUND NAME:

JUSTICE COURT BUILDING SECURITY FUND

(\$498)

\$83

(\$2,110)

(\$1,800)

\$310

Tuesday, August 10, 2021 Page 135 of 225

FUND NUMBER: 2721 FUND NAME: LATERAL ROAD FUND PRECINCT #1

DEPARTMENT NUMBER: 1 DEPARTMENT NAME: *REVENUE*

DEFARIMENT NUMBER:	· I	DEFARTMENT NAME: REVENUE					
ACCOUNT NUMBER	ACCOUNT NAME		2020 ACTUAL	2021 ACTUAL TO DATE	2021 BUDGET	2022 BUDGET	2022 INCREASE (DECREASE)
40010	ESTIMATED BEGINNING CASH		\$0	\$0	(\$4,313)	\$0	\$4,313
41320	TAXES-GASOLINE		(\$4,304)	\$0	(\$4,410)	(\$4,410)	\$0
46010	INT INC-GENERAL GOVERNMENT		(\$6)	(\$19)	\$0	\$0	\$0
46070	INT INC-ROAD & TRANSPORTATION		(\$38)	(\$7)	(\$50)	(\$50)	\$0
TOTAL *REVENUE*			(\$4,348)	(\$26)	(\$8,773)	(\$4,460)	\$4,313

Tuesday, August 10, 2021 Page 136 of 225

FUND NUMBER: 2721 FUND NAME: LATERAL ROAD FUND PRECINCT #1

DEPARTMENT NUMBER: 999 DEPARTMENT NAME: NO DEPARTMENT

	ACCOUNT NUMBER	ACCOUNT NAME	2020 ACTUAL	2021 ACTUAL TO DATE	2021 BUDGET	2022 BUDGET	2022 INCREASE (DECREASE)
	53991 S	SUPPLIES-ROAD AND BRIDGE	\$4,398	\$0	\$4,460	\$4,460	\$0
TAL NO	DEPARTMENT		\$4,39	3 \$0	\$4,460	\$4,460	\$0

Tuesday, August 10, 2021 Page 137 of 225

FUND NUMBER: Sum

2721

FUND NAME:

LATERAL ROAD FUND PRECINCT #1

\$50

(\$26)

(\$4,313)

\$0

\$4,313

Tuesday, August 10, 2021 Page 138 of 225

FUND NUMBER: 2722 FUND NAME: LATERAL ROAD FUND PRECINCT #2

DEPARTMENT NUMBER: 1 DEPARTMENT NAME: *REVENUE*

DEFARIMENT NUMBER:	· I	DEFARTMENT NAME: REVENUE					
ACCOUNT NUMBER	ACCOUNT NAME		2020 ACTUAL	2021 ACTUAL TO DATE	2021 BUDGET	2022 BUDGET	2022 INCREASE (DECREASE)
40010	ESTIMATED BEGINNING CASH		\$0	\$0	(\$4,313)	\$0	\$4,313
41320	TAXES-GASOLINE		(\$4,304)	\$0	(\$4,410)	(\$4,410)	\$0
46010	INT INC-GENERAL GOVERNMENT		(\$6)	(\$19)	\$0	\$0	\$0
46070	INT INC-ROAD & TRANSPORTATION		(\$38)	(\$7)	(\$50)	(\$50)	\$0
TOTAL *REVENUE*			(\$4,348)	(\$26)	(\$8,773)	(\$4,460)	\$4,313

Tuesday, August 10, 2021 Page 139 of 225

FUND NUMBER: 2722 FUND NAME: LATERAL ROAD FUND PRECINCT #2

DEPARTMENT NUMBER: 999 DEPARTMENT NAME: NO DEPARTMENT

ACCOUNT NUMBER	ACCOUNT NAME	2020 ACTUAL	2021 ACTUAL TO DATE	2021 BUDGET	2022 BUDGET	2022 INCREASE (DECREASE)
53991	SUPPLIES-ROAD AND BRIDGE	\$4,398	\$0	\$4,460	\$4,460	\$0
NO DEPARTMENT		\$4.398	\$0	\$4,460	\$4,460	\$0

Tuesday, August 10, 2021 Page 140 of 225

FUND NUMBER: Sum

2722

FUND NAME:

LATERAL ROAD FUND PRECINCT #2

\$50

(\$26)

(\$4,313)

\$0

\$4,313

Tuesday, August 10, 2021 Page 141 of 225

FUND NUMBER: 2723 FUND NAME: LATERAL ROAD FUND PRECINCT #3

DEPARTMENT NUMBER: 1 DEPARTMENT NAME: *REVENUE*

DEFARIMENT NUMBER:	· I	DEFARTMENT NAME: REVENUE					
ACCOUNT NUMBER	ACCOUNT NAME		2020 ACTUAL	2021 ACTUAL TO DATE	2021 BUDGET	2022 BUDGET	2022 INCREASE (DECREASE)
40010	ESTIMATED BEGINNING CASH		\$0	\$0	(\$4,313)	\$0	\$4,313
41320	TAXES-GASOLINE		(\$4,304)	\$0	(\$4,410)	(\$4,410)	\$0
46010	INT INC-GENERAL GOVERNMENT		(\$6)	(\$19)	\$0	\$0	\$0
46070	INT INC-ROAD & TRANSPORTATION		(\$38)	(\$7)	(\$50)	(\$50)	\$0
TOTAL *REVENUE*			(\$4,348)	(\$26)	(\$8,773)	(\$4,460)	\$4,313

Tuesday, August 10, 2021 Page 142 of 225

FUND NUMBER: 2723 FUND NAME: LATERAL ROAD FUND PRECINCT #3

DEPARTMENT NUMBER: 999 DEPARTMENT NAME: NO DEPARTMENT

	ACCOUNT NUMBER	ACCOUNT NAME	2020 ACTUAL	2021 ACTUAL TO DATE	2021 BUDGET	2022 BUDGET	2022 INCREASE (DECREASE)
	53991 S	SUPPLIES-ROAD AND BRIDGE	\$4,398	\$0	\$4,460	\$4,460	\$0
TAL NO	DEPARTMENT		\$4,39	3 \$0	\$4,460	\$4,460	\$0

Tuesday, August 10, 2021 Page 143 of 225

FUND NUMBER: Sum 2723

FUND NAME:

LATERAL ROAD FUND PRECINCT #3

\$50

(\$26)

(\$4,313)

\$0

\$4,313

Tuesday, August 10, 2021 Page 144 of 225

FUND NUMBER: 2724 FUND NAME: LATERAL ROAD FUND PRECINCT #4

DEPARTMENT NUMBER: 1 DEPARTMENT NAME: *REVENUE*

DEI AKTIMENT NUMBEK	. !	DEI ARTMENT NAME. REVENUE					
ACCOUNT NUMBER	ACCOUNT NAME		2020 ACTUAL	2021 ACTUAL TO DATE	2021 BUDGET	2022 BUDGET	2022 INCREASE (DECREASE)
40010	ESTIMATED BEGINNING CASH		\$0	\$0	(\$4,313)	\$0	\$4,313
41320	TAXES-GASOLINE		(\$4,304)	\$0	(\$4,410)	(\$4,410)	\$0
46010	INT INC-GENERAL GOVERNMENT		(\$6)	(\$19)	\$0	\$0	\$0
46070	INT INC-ROAD & TRANSPORTATION	l	(\$38)	(\$7)	(\$50)	(\$50)	\$0
TAL *REVENUE*			(\$4,348)	(\$26)	(\$8,773)	(\$4,460)	\$4,313

Tuesday, August 10, 2021 Page 145 of 225

FUND NUMBER: 2724 FUND NAME: LATERAL ROAD FUND PRECINCT #4

DEPARTMENT NUMBER: 999 DEPARTMENT NAME: NO DEPARTMENT

	ACCOUNT NUMBER	ACCOUNT NAME	2020 ACTUAL	2021 ACTUAL TO DATE	2021 BUDGET	2022 BUDGET	2022 INCREASE (DECREASE)
	53991	SUPPLIES-ROAD AND BRIDGE	\$4,398	\$0	\$4,460	\$4,460	\$0
TOTAL NO	DEPARTMENT		\$4,398	\$0	\$4,460	\$4,460	\$0

Tuesday, August 10, 2021 Page 146 of 225

FUND NUMBER: Sum 2724

FUND NAME:

LATERAL ROAD FUND PRECINCT #4

\$50

(\$26)

(\$4,313)

\$0

\$4,313

Tuesday, August 10, 2021 Page 147 of 225

FUND NUMBER: 2726 FUND NAME: JURDR DONATIONS COUNTY HUMANE SOCIETY **DEPARTMENT NUMBER: 1** DEPARTMENT NAME: *REVENUE* 2022 INCREASE **ACCOUNT** 2020 2021 ACTUAL 2021 2022 **ACCOUNT NAME** (DECREASE) NUMBER **ACTUAL** TO DATE **BUDGET BUDGET** \$0 40010 ESTIMATED BEGINNING CASH \$0 (\$3,150)(\$450) (\$3,600) 46010 INT INC-GENERAL GOVERNMENT (\$14) \$0 \$0 \$0 49055 JUROR DONATIONS \$0 (\$320)(\$292) (\$500) (\$500) TOTAL *REVENUE* (\$320) (\$306) (\$3,650) (\$4,100) (\$450)

Tuesday, August 10, 2021 Page 148 of 225

FUND NUMBER: 2726 FUND NAME: JUROR DONATIONS COUNTY HUMANE SOCIETY

DEPARTMENT NUMBER: 999 DEPARTMENT NAME: NO DEPARTMENT

						
ACCOUNT NUMBER	ACCOUNT NAME	2020 ACTUAL	2021 ACTUAL TO DATE	2021 BUDGET	2022 BUDGET	2022 INCREASE (DECREASE)
63920 MIS	CELLANEOUS	\$0	\$0	\$3,150	\$3,600	\$450
AL NO DEPARTMENT		\$0.	\$0	\$3 150	\$3,600	\$450

Tuesday, August 10, 2021 Page 149 of 225

FUND NUMBER: Sum 2726

FUND NAME:

JURDR DONATIONS COUNTY HUMANE SOCIETY

(\$320)

(\$306)

(\$500)

(\$500)

\$0

Tuesday, August 10, 2021 Page 150 of 225

FUND NUMBER: 2729 FUND NAME: PRETRIAL SERVICES FUND

DEPARTMENT NUMBER: 1 DEPARTMENT NAME: *REVENUE*

DEI ARTIMERT ROMBEI	C. I BELANDEN NAME. REVENUE						
ACCOUNT NUMBER	ACCOUNT NAME	2020 ACTUAL	2021 ACTUAL TO DATE	2021 BUDGET	2022 BUDGET	2022 INCREASE (DECREASE)	
40010	ESTIMATED BEGINNING CASH	\$0	\$0	(\$82,979)	(\$84,000)	(\$1,021)	
44034	FEES-COUNTY COURT-GEN GOVERNMENT	(\$1,753)	\$0	(\$1,000)	(\$1,000)	\$0	
46010	INT INC-GENERAL GOVERNMENT	(\$850)	(\$496)	(\$1,000)	(\$1,000)	\$0	
TOTAL *REVENUE*		(\$2,603)	(\$496)	(\$84,979)	(\$86,000)	(\$1,021)	

Tuesday, August 10, 2021 Page 151 of 225

FUND NUMBER: Sum 2729

FUND NAME:

Pretrial Services fund

(\$2,603)

(\$496)

(\$84,979)

(\$86,000)

(\$1,021)

Tuesday, August 10, 2021 Page 152 of 225

FUND NUMBER: 2730 FUND NAME: LOCAL TRUANCY PREVENTION/DIVERSION FUND

DEPARTMENT NUMBER: 1 DEPARTMENT NAME: *REVENUE*

DEI AIKTHEITT HOMBET	C. I DEL ATTRETT NAME. REVENDE					
ACCOUNT NUMBER	ACCOUNT NAME	2020 ACTUAL	2021 ACTUAL TO DATE	2021 BUDGET	2022 BUDGET	2022 INCREASE (DECREASE)
40010	ESTIMATED BEGINNING CASH		\$0	(\$5,157)	(\$10,000)	(\$4,843)
44061	FEES-JUSTICE OF PEACE-PRECINCT #1	(\$2,676)	(\$1,466)	(\$1,000)	(\$2,500)	(\$1,500)
44062	FEES-JUSTICE OF PEACE-PRECINCT #2	(\$1,660)	(\$892)	(\$800)	(\$2,000)	(\$1,200)
44063	FEES-JUSTICE OF PEACE-PRECINCT #3	(\$741)	(\$603)	(\$500)	(\$1,000)	(\$500)
44064	FEES-JUSTICE OF PEACE-PRECINCT #4	(\$351)	(\$203)	(\$100)	(\$500)	(\$400)
44065	FEES-JUSTICE OF PEACE-PRECINCT #5	(\$552)	(\$172)	(\$100)	(\$500)	(\$400)
46010	INT INC-GENERAL GOVERNMENT	(\$11)	(\$36)	\$0	(\$100)	(\$100)
L *REVENUE*		(\$5.990)	(\$3,372)	(\$7.657)	(\$16,600)	(\$8.943)

Tuesday, August 10, 2021 Page 153 of 225

FUND NUMBER: 2730 FUND NAME: LOCAL TRUANCY PREVENTION/DIVERSION FUND

DEPARTMENT NUMBER: 999 DEPARTMENT NAME: NO DEPARTMENT

DEI AKTIMENT NOMBEN. L	300	DEI AKTIMENT NAME. NO DEI AKTIMENT				
ACCOUNT NUMBER	ACCOUNT NAME	2020 ACTUAL	2021 ACTUAL TO DATE	2021 BUDGET	2022 BUDGET	2022 INCREASE (DECREASE)
51795 SA	ALARIES		\$0	\$0	\$1	\$1
51965 BE	ENEFITS		\$0	\$0	\$1	\$1
AL NO DEPARTMENT			\$0	\$0	\$2	\$2

Tuesday, August 10, 2021 Page 154 of 225

FUND NUMBER: Sum 2730

FUND NAME:

LOCAL TRUANCY PREVENTION/DIVERSION FUND

(\$5,990)

(\$3,372)

(\$7,657)

(\$16,598)

(\$8,941)

Tuesday, August 10, 2021 Page 155 of 225

FUND NUMBER: 2731 FUND NAME: LAW LIBRARY FUND

DEPARTMENT NUMBER: 1 DEPARTMENT NAME: *REVENUE*

DEI AN INENT NUMBER	• •	DEI AKTIMENT NAME. KETENDE					
ACCOUNT NUMBER	ACCOUNT NAME		2020 ACTUAL	2021 ACTUAL TO DATE	2021 BUDGET	2022 BUDGET	2022 INCREASE (DECREASE)
40010	ESTIMATED BEGINNING CASH		\$0	\$0	(\$210,958)	(\$220,000)	(\$9,042)
44030	FEES-COUNTY CLERK-GEN GOVT		(\$5,320)	(\$1,400)	(\$5,000)	(\$5,000)	\$0
44055	FEES-DISTRICT COURT-JUDICIAL		(\$7,268)	(\$2,137)	(\$5,000)	(\$5,000)	\$0
46010	INT INC-GENERAL GOVERNMENT		(\$273)	(\$941)	\$0	\$0	\$0
46020	INT INC-JUSTICE SYSTEM		(\$1,946)	(\$332)	(\$2,000)	(\$2,000)	\$0
TOTAL *REVENUE*		_	(\$14,807)	(\$4,809)	(\$222,958)	(\$232,000)	(\$9,042)

Tuesday, August 10, 2021 Page 156 of 225

FUND NUMBER: 2731 FUND NAME: LAW LIBRARY FUND

DEPARTMENT NUMBER: 999 DEPARTMENT NAME: NO DEPARTMENT

DEI AINTIMENT NUMBE	N. 000	DEI ANTMENT NAME. NO DEI ANTMENT				
ACCOUNT NUMBER		2020 ACTUAL	2021 ACTUAL TO DATE	2021 BUDGET	2022 BUDGET	2022 INCREASE (DECREASE)
53020	GENERAL OFFICE SUPPLIES	\$0	\$0	\$600	\$600	\$0
53110	COMPUTER SUPPLIES	\$0	\$0	\$200	\$200	\$0
70500	BOOKS-LAW	\$12,977	\$3,461	\$25,000	\$25,000	\$0
71650	EQUIPMENT	\$0	\$0	\$600	\$600	\$0
AL NO DEPARTMEN	IT	\$12,977	\$3,461	\$26,400	\$26,400	\$0

Tuesday, August 10, 2021 Page 157 of 225

FUND NUMBER: Sum

2731

FUND NAME:

LAW LIBRARY FUND

(\$1,831)

(\$1,348)

(\$196,558)

(\$205,600)

(\$9,042)

Tuesday, August 10, 2021 Page 158 of 225

FUND NUMBER: 2736 FUND NAME: POC COMMUNITY CENTER

DEPARTMENT NUMBER: 1 DEPARTMENT NAME: *REVENUE*

DEI ANTINENT NOMBEN	EL AKTITEKT NAME: KEV	LINUL				
ACCOUNT NUMBER	ACCOUNT NAME	2020 ACTUAL	2021 ACTUAL TO DATE	2021 BUDGET	2022 BUDGET	2022 INCREASE (DECREASE)
40010	ESTIMATED BEGINNING CASH	\$0	\$0	(\$21,175)	(\$23,000)	(\$1,825)
46010	INT INC-GENERAL GOVERNMENT	(\$411)	(\$128)	(\$600)	(\$600)	\$0
47055	RENT INCOME-POC COMMUNITY CENTER	(\$18,350)	(\$5,150)	(\$17,000)	(\$17,000)	\$0
49082	CONTRIBUTION-PUBLIC	\$0	\$0	(\$1)	(\$1)	\$0
TAL *REVENUE*		(\$18,761)	(\$5,278)	(\$38,776)	(\$40,601)	(\$1,825)

Tuesday, August 10, 2021 Page 159 of 225

FUND NUMBER: 2736 FUND NAME: POC COMMUNITY CENTER

DEPARTMENT NUMBER: 999 DEPARTMENT NAME: NO DEPARTMENT

ACCOUNT NUMBER	ACCOUNT NAME	2020 ACTUAL	2021 ACTUAL TO DATE	2021 BUDGET	2022 BUDGET	2022 INCREASE (DECREASE)
50013	ADMIN. ASSISTANT-POC COMMUNITY CENTER	\$1,231	\$474	\$1,231	\$1,650	\$419
51540	TEMPORARY	\$0	\$0	\$1	\$1	\$0
51545	PART-TIME EMPLOYEES	\$0	\$0	\$420	\$1	(\$419)
51910	SOCIAL SECURITY	\$87	\$34	\$126	\$126	\$0
51920	GROUP INSURANCE	\$228	\$75	\$171	\$210	\$39
51930	RETIREMENT	\$139	\$54	\$188	\$209	\$21
51940	WORKMENS COMPENSATION	\$3	\$1	\$14	\$4	(\$10)
51950	FEDERAL/STATE UNEMPLOYMENT	\$3	\$1	\$4	\$4	\$0
60870	CLEANING-P.O.C. COMMUNITY CENTER	\$7,200	\$2,400	\$7,200	\$7,200	\$0
62560	EXTERMINATION	\$0	\$0	\$250	\$250	\$0
62743	GROUNDS MAINTENANCE	\$0	\$0	\$1	\$1	\$0
63920	MISCELLANEOUS	\$301	\$258	\$964	\$964	\$0
65482	REPAIRS-P.O.C. COMMUNITY CENTER	\$49,407	\$627	\$17,169	\$17,169	\$0
66616	UTILITIES-POC COMMUNITY CENTER	\$16,351	\$5,415	\$17,505	\$17,505	\$0
70750	CAPITAL OUTLAY	\$0	\$0	\$3,532	\$3,532	\$0
91010	TRANSFERS FROM GENERAL FUND	(\$39,850)	\$0	(\$10,000)	(\$10,000)	\$0
NO DEPARTMEN	Т	\$35,099	\$9,337	\$38,776	\$38,826	\$50

Tuesday, August 10, 2021 Page 160 of 225

FUND NUMBER:

2736

FUND NAME:

POC COMMUNITY CENTER

Sum

\$16,338

\$4,060

\$0

(\$1,775)

(\$1,775)

Tuesday, August 10, 2021 Page 161 of 225

FUND NUMBER: 2737 FUND NAME: RECORDS MGMT/PRESERVATION DISTRICT CLERK **DEPARTMENT NUMBER: 1 DEPARTMENT NAME: *REVENUE*** 2022 INCREASE **ACCOUNT** 2020 2021 ACTUAL 2021 2022 **ACCOUNT NAME** (DECREASE) NUMBER **ACTUAL** TO DATE **BUDGET BUDGET** 40010 ESTIMATED BEGINNING CASH \$0 \$0 (\$9,916) \$416 (\$9,500) (\$779) 44055 FEES-DISTRICT COURT-JUDICIAL (\$2,693)(\$1,500)(\$1,500) \$0 46010 INT INC-GENERAL GOVERNMENT (\$93) (\$59) (\$100) \$0 (\$100)

(\$2,785)

(\$838)

(\$11,516)

(\$11,100)

\$416

TOTAL *REVENUE*

Tuesday, August 10, 2021 Page 162 of 225

FUND NUMBER: 2737 FUND NAME: RECORDS MGMT/PRESERVATION DISTRICT CLERK

DEPARTMENT NUMBER: 999 DEPARTMENT NAME: NO DEPARTMENT

ACCOUNT NUMBER	ACCOUNT NAME	2020 ACTUAL	2021 ACTUAL TO DATE	2021 BUDGET	2022 BUDGET	2022 INCREASE (DECREASE)
65300	MACHINE MAINTENANCE	\$0	\$0	\$10,000	\$10,000	\$0
65835	SOFTWARE MAINTENANCE (ANNUAL)	\$2,750	\$2,750	\$2,750	\$2,750	\$0
NO DEPARTMEN	Т	\$2,750	\$2,750	\$12,750	\$12,750	\$0

Tuesday, August 10, 2021 Page 163 of 225

FUND NUMBER: Sum 2737

FUND NAME:

RECORDS MGMT/PRESERVATION DISTRICT CLERK

(\$35)

\$1,912

\$1,234

\$1,650

\$416

Tuesday, August 10, 2021 Page 164 of 225

FUND NUMBER: 2738 FUND NAME: RECORDS MANAGEMENT FUND COUNTY CLERK **DEPARTMENT NUMBER: 1** DEPARTMENT NAME: *REVENUE* 2022 INCREASE **ACCOUNT** 2020 2021 ACTUAL 2021 2022 **ACCOUNT NAME** (DECREASE) NUMBER **ACTUAL** TO DATE **BUDGET BUDGET** 40010 ESTIMATED BEGINNING CASH \$0 \$0 (\$182,597) (\$42,403) (\$225,000) 44380 RECORDS MANAGEMENT FEES-COUNTY CLERK (\$48,342) (\$16,198) (\$35,000) (\$35,000) \$0 \$0 46010 INT INC-GENERAL GOVERNMENT (\$1,719)(\$1,117) (\$2,000)(\$2,000) (\$219,597) (\$42,403) **TOTAL** *REVENUE* (\$50,061) (\$17,316) (\$262,000)

Tuesday, August 10, 2021 Page 165 of 225

FUND NUMBER: 2738 FUND NAME: RECORDS MANAGEMENT FUND COUNTY CLERK

NEPARTMENT NUMBER: 999 REPARTMENT NAME: NO DEPARTMENT

LEAKIMENT NUMBER	I. JJJ DLFAI	IMENINAME. NO DEFANIMENT				
ACCOUNT NUMBER	ACCOUNT NAME	2020 ACTUAL	2021 ACTUAL TO DATE	2021 BUDGET	2022 BUDGET	2022 INCREASE (DECREASE)
51540	TEMPORARY	\$0	\$0	\$2,126	\$2,126	\$0
51545	PART-TIME EMPLOYEES	\$0	\$0	\$1,935	\$1,935	\$0
51910	SOCIAL SECURITY	\$0	\$0	\$311	\$311	\$0
51930	RETIREMENT	\$0	\$0	\$462	\$245	(\$217)
51940	WORKMENS COMPENSATION	\$0	\$0	\$9	\$9	\$0
51950	FEDERAL/STATE UNEMPLOYMENT	\$0	\$0	\$9	\$9	\$0
53020	GENERAL OFFICE SUPPLIES	\$0	\$0	\$2,500	\$2,500	\$0
65835	SOFTWARE MAINTENANCE (ANNUAL)	\$19,470	\$6,013	\$20,000	\$20,000	\$0
72660	EQUIPMENT-SOFTWARE	\$0	\$0	\$14,000	\$14,000	\$0
NO DEPARTMEN	т	\$19.470	\$6.013	\$41 352	\$41 13 5	(\$217)

Tuesday, August 10, 2021 Page 166 of 225

FUND NUMBER: Sum 2738

FUND NAME:

RECORDS MANAGEMENT FUND COUNTY CLERK

(\$30,591)

(\$11,303)

(\$178,245)

(\$220,865)

(\$42,620)

Tuesday, August 10, 2021 Page 167 of 225

FUND NUMBER: 2739 FUND NAME: RECORDS MANAGEMENT AND PRESERVATION FUND DEPARTMENT NUMBER: 1 DEPARTMENT NAME: *REVENUE*

ACCOUNT NUMBER	DEI AKTIMENT NOMBET	E I AKIMENI NAME	. ILTEROL					
44030 FEES-COUNTY CLERK-GEN GOVT (\$2,992) (\$291) (\$3,000) (\$3,000) \$0 44055 FEES-DISTRICT COURT-JUDICIAL (\$2,005) (\$637) (\$1,000) (\$2,000) (\$1,000) 44380 RECORDS MANAGEMENT FEES-COUNTY CLERK (\$1,365) (\$574) (\$200) (\$200) \$0 46010 INT INC-GENERAL GOVERNMENT (\$290) (\$194) (\$300) (\$300) \$0		ACCOUNT NAME						
44055 FEES-DISTRICT COURT-JUDICIAL (\$2,005) (\$637) (\$1,000) (\$2,000) (\$1,000) 44380 RECORDS MANAGEMENT FEES-COUNTY CLERK (\$1,365) (\$574) (\$200) (\$200) \$0 46010 INT INC-GENERAL GOVERNMENT (\$290) (\$194) (\$300) (\$300) \$0	40010	ESTIMATED BEGINNING CASH		\$0	\$0	(\$32,046)	(\$37,000)	(\$4,954)
44380 RECORDS MANAGEMENT FEES-COUNTY CLERK (\$1,365) (\$574) (\$200) (\$200) \$0 46010 INT INC-GENERAL GOVERNMENT (\$290) (\$194) (\$300) (\$300) \$0	44030	FEES-COUNTY CLERK-GEN GOVT	(\$	\$2,992)	(\$291)	(\$3,000)	(\$3,000)	\$0
46010 INT INC-GENERAL GOVERNMENT (\$290) (\$194) (\$300) (\$300) \$0	44055	FEES-DISTRICT COURT-JUDICIAL	(\$	\$2,005)	(\$637)	(\$1,000)	(\$2,000)	(\$1,000)
	44380	RECORDS MANAGEMENT FEES-COUNTY CLERK	(\$	\$1,365)	(\$574)	(\$200)	(\$200)	\$0
AL *REVENUE* (\$6,651) (\$1,696) (\$36,546) (\$42,500) (\$5,954)	46010	INT INC-GENERAL GOVERNMENT		(\$290)	(\$194)	(\$300)	(\$300)	\$0
	AL *REVENUE*			(\$6,651)	(\$1,696)	(\$36,546)	(\$42,500)	(\$5,954)

Tuesday, August 10, 2021 Page 168 of 225

FUND NUMBER: 2739 FUND NAME: RECORDS MANAGEMENT AND PRESERVATION FUND

DEPARTMENT NUMBER: 999 DEPARTMENT NAME: NO DEPARTMENT

ACCOUNT NUMBER	ACCOUNT NAME	2020 ACTUAL	2021 ACTUAL TO DATE	2021 BUDGET	2022 BUDGET	2022 INCREASE (DECREASE)
53988	SUPPLIES RECORDS MGMT PRESERVATION	\$0	\$0	\$1,000	\$1,000	\$0
65835	SOFTWARE MAINTENACE (ANNUAL)	\$0	\$0	\$1,000	\$1,000	\$0
AL NO DEPARTMEN	Т	\$0	\$0	\$2,000	\$2,000	\$0

Tuesday, August 10, 2021 Page 169 of 225

FUND NUMBER: Sum 2739

FUND NAME:

RECORDS MANAGEMENT AND PRESERVATION FUND

(\$6,651)

(\$1,696)

(\$34,546)

(\$40,500)

(\$5,954)

Tuesday, August 10, 2021 Page 170 of 225

FUND NUMBER: 2740 FUND NAME: ROAD AND BRIDGE FUND GENERAL

DEPARTMENT NUMBER: 1 DEPARTMENT NAME: *REVENUE*

DEPARIMENT NUMBER	K: I DEPAKIMENI NAME: "KEVENUE"					
ACCOUNT NUMBER	ACCOUNT NAME	2020 ACTUAL	2021 ACTUAL TO DATE	2021 BUDGET	2022 BUDGET	2022 INCREASE (DECREASE)
40010	ESTIMATED BEGINNING CASH	\$0	\$0	(\$1,716,599)	(\$1,560,000)	\$156,599
40055	MOTOR VEHICLES-SPECIAL-R&B COLLS.	(\$236,420)	(\$93,770)	(\$200,000)	(\$200,000)	\$0
42050	PERMITS-MOTOR VEHICLES	(\$266,930)	(\$262,428)	(\$265,000)	(\$265,000)	\$0
43190	STATE FEES-GROSS WT/AXLE WT	(\$29,145)	\$0	(\$15,000)	(\$15,000)	\$0
44055	FEES-DISTRICT COURT-JUDICIAL	(\$144)	\$0	\$0	\$0	\$0
45040	FINES-COUNTY COURT	(\$49,471)	(\$10,503)	(\$30,000)	(\$30,000)	\$0
45050	BOND FORFEITURES	(\$3,506)	\$0	(\$100)	(\$100)	\$0
45055	FINES-DISTRICT COURT	(\$4,618)	(\$2,533)	(\$7,000)	(\$7,000)	\$0
46010	INT INC-GENERAL GOVERNMENT	(\$6,696)	(\$6,049)	\$0	\$0	\$0
46070	INT INC-ROAD & TRANSPORTATION	(\$9,111)	(\$1,550)	(\$12,000)	(\$12,000)	\$0
REVENUE		(\$606,041)	(\$376,832)	(\$2,245,699)	(\$2,089,100)	\$156,599

Tuesday, August 10, 2021 Page 171 of 225

FUND NUMBER: 2740 FUND NAME: ROAD AND BRIDGE FUND GENERAL

DEPARTMENT NUMBER: 999 DEPARTMENT NAME: NO DEPARTMENT

	ACCOUNT NUMBER	ACCOUNT NAME	2020 ACTUAL	2021 ACTUAL TO DATE	2021 BUDGET	2022 BUDGET	2022 INCREASE (DECREASE)
	98050	TRANSFER TO GENERAL FUND	\$600,000	\$600,000	\$600,000	\$600,000	\$0
OTAL NO	DEPARTMENT		\$600,000	\$600,000	\$600,000	\$600,000	\$0

Tuesday, August 10, 2021 Page 172 of 225

FUND NUMBER: Sum 2740

FUND NAME:

Road and Bridge fund General

(\$6,041)

\$223,168

(\$1,645,699)

(\$1,489,100)

\$156,599

Tuesday, August 10, 2021 Page 173 of 225

FUND NUMBER: 2860 FUND NAME: SHERIFF FORFEITED PROPERTY FUND

DEPARTMENT NUMBER: 1 DEPARTMENT NAME: *REVENUE*

DELAKTMENT MOMOEL	A: I DEFARIMENT NAME:	IVE AFIANT				
ACCOUNT NUMBER	ACCOUNT NAME	2020 ACTUAL	2021 ACTUAL TO DATE	2021 BUDGET	2022 BUDGET	2022 INCREASE (DECREASE)
40010	ESTIMATED BEGINNING CASH	\$0	\$0	(\$37,663)	(\$30,000)	\$7,663
45060	FORFEITURES-OTHER	\$0	(\$3,450)	(\$500)	(\$500)	\$0
46010	INT INC-GENERAL GOVERNMENT	(\$201)	(\$40)	(\$50)	(\$50)	\$0
49010	REBATES-PREVIOUS EXPENSES	(\$2,768)	\$0	(\$1)	(\$1)	\$0
49020	REBATES-RESTITUTION	\$0	\$0	(\$1)	(\$1)	\$0
49086	CONTRIBUTION-INTERGOVERNMENTAL	(\$2,768)	\$0	\$0	\$0	\$0
TAL *REVENUE*		(\$5,737)	(\$3,490)	(\$38,215)	(\$30,552)	\$7,663

Tuesday, August 10, 2021 Page 174 of 225

FUND NUMBER: 2860 FUND NAME: SHERIFF FORFEITED PROPERTY FUND

DEPARTMENT NUMBER: 999 DEPARTMENT NAME: NO DEPARTMENT

DELAKIMENI UNMBEI	K: 333	DEPAKIMENI NAME: NU DEPAKIMENI				
ACCOUNT NUMBER		2020 ACTUAL	2021 ACTUAL TO DATE	. 2021 BUDGET	2022 BUDGET	2022 INCREASE (DECREASE)
53430	LAW ENFORCEMENT SUPPLIES	\$7	70 \$0	\$1,250	\$1,250	\$0
53992	SUPPLIES-MISCELLANEOUS		\$0 \$0	\$1,500	\$1,500	\$0
60360	AUTOMOTIVE REPAIRS		\$0 \$0	\$2,500	\$2,500	\$0
60580	BUY MONEY	\$1,5	\$600	\$1	\$1	\$0
63150	K-9 SERVICES/SUPPLIES		\$0 \$0	\$1	\$1	\$0
63920	MISCELLANEOUS	\$11,1	78 \$3,852	\$3,500	\$3,500	\$0
70750	CAPITAL OUTLAY	\$2,2	75 \$0	\$1,710	\$1,710	\$0
74050	VEHICLE		\$0 \$0	\$1	\$1	\$0
L NO DEPARTMEN	IT	\$15,7	23 \$4,452	\$10,463	\$10,463	\$0

Tuesday, August 10, 2021 Page 175 of 225

FUND NUMBER: Sum *2860*

FUND NAME:

SHERIFF FORFEITED PROPERTY FUND

\$9,986

\$962

(\$27,752)

(\$20,089)

\$7,663

Tuesday, August 10, 2021 Page 176 of 225

FUND NUMBER: 2870 FUND NAME: **GMILE PIER/BOAT RAMP INSUR/MAINT (ALCOA) DEPARTMENT NUMBER: 1** DEPARTMENT NAME: *REVENUE* 2021 2022 INCREASE **ACCOUNT** 2020 2021 ACTUAL 2022 **ACCOUNT NAME** (DECREASE) NUMBER **ACTUAL** TO DATE **BUDGET BUDGET** 40010 ESTIMATED BEGINNING CASH \$0 \$0 (\$38,295)(\$705) (\$39,000) (\$229) 46010 INT INC-GENERAL GOVERNMENT (\$432) (\$500) (\$500) \$0 49150 RECOVERIES-INSURANCE \$0 \$0 (\$1) \$0 (\$1) TOTAL *REVENUE* (\$432) (\$229) (\$38,796) (\$39,501) (\$705)

Tuesday, August 10, 2021 Page 177 of 225

FUND NUMBER: 2870 FUND NAME: GMILE PIER/BOAT RAMP INSUR/MAINT (ALCDA)

DEPARTMENT NUMBER: 999

DEPARTMENT NAME: NO DEPARTMENT

DEI ARTHERT ROMBER. GOL		DEI ARTHERT HAME. NO DEI ARTHERT					
ACCOUNT NUMBER	ACCOUNT NAME		020 ΓUAL	2021 ACTUAL TO DATE	2021 BUDGET	2022 BUDGET	2022 INCREASE (DECREASE)
62635 MAIN	ITENANCE		\$2,265	\$0	\$39,729	\$36,500	(\$3,229)
62871 INSU	RANCE		\$2,568	\$0	\$3,001	\$3,001	\$0
AL NO DEPARTMENT			\$4.833	\$0	\$42 730	\$39 501	(\$3.229)

Tuesday, August 10, 2021 Page 178 of 225

FUND NUMBER: Sum

2870

FUND NAME:

6MILE PIER/BOAT RAMP INSUR/MAINT (ALCOA)

\$4,401

(\$229)

\$3,934

(\$3,934)

\$0

Tuesday, August 10, 2021 Page 179 of 225

FUND NUMBER: FUND NAME: DEBT SERVICE FUND REFUNDING 2010

DEDARTMENT NUMBER 4 DEDARTMENT NAME *DEVENUE*

DELAK <mark>imeni unwrei</mark>	R: 1 UEPARIMENT NAME: *REVENUE*					
ACCOUNT NUMBER	4.0001111711414	2020 ACTUAL	2021 ACTUAL TO DATE	2021 BUDGET	2022 BUDGET	2022 INCREASE (DECREASE)
40010	ESTIMATED BEGINNING CASH	\$0	\$0	(\$24,648)	(\$21,000)	\$3,648
41110	TAXES-CURRENT	(\$488,185)	(\$506,601)	(\$505,800)	(\$497,200)	\$8,600
41115	PENALTY AND INTEREST-CURRENT	(\$2,207)	(\$1,415)	(\$10)	(\$10)	\$0
41120	TAXES-DELINQUENT-GEN GOVT	(\$4,601)	(\$1,429)	(\$10)	(\$10)	\$0
41125	PENALTY AND INTEREST-DELINQUENT-GEN GOVT	(\$1,601)	(\$494)	(\$10)	(\$10)	\$0
41150	TAX ATTORNEY COMMISSIONS	\$0	\$0	(\$10)	(\$10)	\$0
41405	PAYMENTS IN LIEU TAXES-FEDERAL GOVT	(\$23)	\$0	(\$10)	(\$10)	\$0
41410	IN LIEU OF TAXES-GAME REFUGE	(\$523)	\$0	(\$10)	(\$10)	\$0
46010	INT INC-GENERAL GOVERNMENT	(\$2,286)	(\$696)	(\$1,800)	(\$1,800)	\$0
REVENUE		(\$499,425)	(\$510.635)	(\$532,308)	(\$520,060)	\$12,248

Tuesday, August 10, 2021 Page 180 of 225

FUND NUMBER: 4165 FUND NAME: DEBT SERVICE FUND REFUNDING 2010

DEPARTMENT NUMBER: 999 DEPARTMENT NAME: NO DEPARTMENT

DEL VIVINEUL HOMOEN		DEI AKTIMENT NAME. NO DEI AKTIMENT				
ACCOUNT NUMBER	ACCOUNT NAME	2020 ACTUAL	2021 ACTUAL TO DATE	2021 BUDGET	2022 BUDGET	2022 INCREASE (DECREASE)
60368	BANK SERVICE CHARGES	\$35	\$0	\$100	\$100	\$0
62900	INTEREST	\$91,800	\$37,400	\$74,800	\$57,200	(\$17,600)
64580	PAYING AGENT FEES	\$200	\$100	\$900	\$900	\$0
64870	PRINCIPAL-BONDS	\$425,000	\$0	\$440,000	\$460,000	\$20,000
AL NO DEPARTMEN	Т	\$517,035	\$37,500	\$515,800	\$518,200	\$2,400

Tuesday, August 10, 2021 Page 181 of 225

FUND NUMBER: Sum 4165

FUND NAME:

Debt Service fund refunding 2010

\$17,610

(\$473,135)

(\$16,508)

(\$1,860)

\$14,648

Tuesday, August 10, 2021 Page 182 of 225

FUND NUMBER: 4/70 FUND NAME: DEBT SERVICE FUND REFINANCING 2012

DEPARTMENT NUMBER: 1 DEPARTMENT NAME: *REVENUE*

ACCOUNT	ACCOUNT NAME	2020	2021 ACTUAL	2021	2022	2022 INCREASE
NUMBER	ACCOUNT NAME	ACTUAL	TO DATE	BUDGET	BUDGET	(DECREASE)
40010	ESTIMATED BEGINNING CASH	\$0	\$0	(\$33,771)	(\$31,000)	\$2,771
41110	TAXES-CURRENT	(\$639,706)	(\$662,745)	(\$656,550)	(\$642,650)	\$13,900
41115	PENALTY AND INTEREST-CURRENT	(\$2,893)	(\$1,851)	(\$10)	(\$10)	\$0
41120	TAXES-DELINQUENT-GEN GOVT	(\$5,999)	(\$1,873)	(\$10)	(\$10)	\$0
41125	PENALTY AND INTEREST-DELINQUENT-GEN GOVT	(\$2,086)	(\$647)	(\$10)	(\$10)	\$0
41150	TAX ATTORNEY COMMISSIONS	\$0	\$0	(\$10)	(\$10)	\$0
41405	PAYMENTS IN LIEU TAXES-FEDERAL GOVT	(\$30)	\$0	(\$10)	(\$10)	\$0
41410	IN LIEU OF TAXES-GAME REFUGE	(\$685)	\$0	(\$10)	(\$10)	\$0
46010	INT INC-GENERAL GOVERNMENT	(\$3,048)	(\$929)	(\$2,000)	(\$2,000)	\$0
L *REVENUE*		(\$654,446)	(\$668,046)	(\$692,381)	(\$675,710)	\$16,671

Tuesday, August 10, 2021 Page 183 of 225

FUND NUMBER: 4170 FUND NAME: DEBT SERVICE FUND REFINANCING 2012

DEPARTMENT NUMBER: 999 DEPARTMENT NAME: NO DEPARTMENT

DEL VIVILIALI MOMORIA		DEI ANTMENT NAME. NO DEI ANTMENT				
ACCOUNT NUMBER	ACCOUNT NAME	2020 ACTUAL	2021 ACTUAL TO DATE	2021 BUDGET	2022 BUDGET	2022 INCREASE (DECREASE)
60368	BANK SERVICE CHARGES	\$35	\$0	\$100	\$100	\$0
62900	INTEREST	\$59,850	\$20,775	\$41,550	\$22,650	(\$18,900)
64580	PAYING AGENT FEES	\$300	\$150	\$900	\$900	\$0
64870	PRINCIPAL-BONDS	\$610,000	\$0	\$630,000	\$650,000	\$20,000
AL NO DEPARTMEN	Т	\$670,185	\$20,925	\$672,550	\$673,650	\$1,100

Tuesday, August 10, 2021 Page 184 of 225

FUND NUMBER: Sum 4170

FUND NAME:

DEBT SERVICE FUND REFINANCING 2012

\$15,739

(\$647,121)

(\$19,831)

(\$2,060)

\$17,771

Tuesday, August 10, 2021 Page 185 of 225

FUND NUMBER: 5101 FUND NAME: CPROJ-BOGGY BAYOU NATURE PARK

DEPARTMENT NUMBER: 1 DEPARTMENT NAME: *REVENUE*

DEI AKTIMENT NOMBEN	h I	DEI ARTIFICITI MAIFIC. REVENUE						
ACCOUNT NUMBER	ACCOUNT NAME		2020 ACTUAL	2021 ACTUAL TO DATE	2021 BUDGET	2022 BUDGET	2022 INCREASE (DECREASE)	
43075	STATE GRANT		\$0	\$0	\$0	\$0	\$0	
43185	FEDERAL GRANT			\$0	(\$86,280)	\$0	\$86,280	
49082	CONTRIBUTION-PUBLIC			\$0	(\$5,000)	\$0	\$5,000	
49084	CONTRIBUTION-IN-KIND			\$0	(\$33,172)	\$0	\$33,172	
TOTAL *REVENUE*			\$0	\$0	(\$124,452)	\$0	\$124,452	

Tuesday, August 10, 2021 Page 186 of 225

FUND NUMBER: 5101 FUND NAME: CPROJ-BOGGY BAYOU NATURE PARK

DEPARTMENT NUMBER: 999 DEPARTMENT NAME: NO DEPARTMENT

DELAKTMENT NOMBER	A: 333 DEPARTMENT NAME: NO D	LFANIMLMI				
ACCOUNT NUMBER	ACCOUNT NAME	2020 ACTUAL	2021 ACTUAL TO DATE	2021 BUDGET	2022 BUDGET	2022 INCREASE (DECREASE)
51795	SALARIES		\$0	\$5,880	\$0	(\$5,880)
53974	SUPPLIES		\$0	\$24,502	\$0	(\$24,502)
61240	CONTRACT SERVICES		\$0	\$114,900	\$0	(\$114,900)
62454	ENGINEERING SEVICES	\$0	\$0	\$0	\$0	\$0
64280	OTHER		\$0	\$7,790	\$0	(\$7,790)
91045	TRANS.FROM COASTAL PROTECT(GOMESA) FUND	(\$7,256)	(\$28,620)	(\$28,620)	\$0	\$28,620
NO DEPARTMEN		(\$7.256)	(\$28,620)	\$124.452	\$0	(\$124.452)

Tuesday, August 10, 2021 Page 187 of 225

FUND NUMBER: Sum 5101

FUND NAME:

CPROJ-BOGGY BAYOU NATURE PARK

(\$7,256)

(\$28,620)

\$0

\$0

\$0

Tuesday, August 10, 2021 Page 188 of 225

FUND NUMBER: 5111 FUND NAME: CAP.PROJ.-CDBG-DR INFRASTRUCTURE

DEPARTMENT NUMBER: 1 DEPARTMENT NAME: *REVENUE*

2021 ACTUAL ACCOUNT 2020 2021 2022 INCREASE 2022 **ACCOUNT NAME** (DECREASE) **ACTUAL** NUMBER TO DATE **BUDGET BUDGET** 43185 FEDERAL GRANT \$77,205 \$0 \$0

 43185
 FEDERAL GRANT
 (\$1,508,723)
 \$77,205
 \$0
 \$0
 \$0

 TOTAL *REVENUE*
 (\$1,508,723)
 \$77,205
 \$0
 \$0
 \$0

Tuesday, August 10, 2021 Page 189 of 225

FUND NUMBER: 5111 FUND NAME: CAP.PROJ.-COBG-DR INFRASTRUCTURE

DEPARTMENT NUMBER: 999 DEPARTMENT NAME: NO DEPARTMENT

DEL VIVINEUL HOMBEN		DEI AKTMENT NAME. NO DEI AKTMENT				
ACCOUNT NUMBER	ACCOUNT NAME	2020 ACTUAL	2021 ACTUAL TO DATE	2021 BUDGET	2022 BUDGET	2022 INCREASE (DECREASE)
62454	ENGINEERING SEVICES	\$231,125	\$58,650	\$0	\$0	\$0
62475	ENVIRONMENT COSTS	\$40,000	\$0	\$0	\$0	\$0
62740	GRANT SERVICES	\$124,798	\$0	\$0	\$0	\$0
70650	BUILDING	\$0	\$0	\$0	\$0	\$0
72500	EQUIPMENT-RADIO	\$1,112,801	\$0	\$0	\$0	\$0
73153	IMPROVEMENTS-DRAINAGE	\$0	\$0	\$0	\$0	\$0
73252	IMPROVEMENTS-PARK	\$0	\$0	\$0	\$0	\$0
NO DEPARTMEN	Т	\$1,508,723	\$58,650	\$0	\$0	\$0

Tuesday, August 10, 2021 Page 190 of 225

FUND NUMBER: Sum

5111

FUND NAME:

CAP.PROJ.-COBG-DR INFRASTRUCTURE

\$0

\$135,855

\$0

\$0

\$0

Tuesday, August 10, 2021 Page 191 of 225

FUND NUMBER: 5117 FUND NAME: CPROJ-CHOCOLATE BAYOU BOAT RAMP

DEPARTMENT NUMBER: 999 DEPARTMENT NAME: NO DEPARTMENT

DEI AKTIMENT NOMBER. 000		DEI ARTIFIERT HAME. HE DEI ARTIFIERT				
ACCOUNT NUMBER	ACCOUNT NAME	2020 ACTUAI	2021 ACTUAL TO DATE	. 2021 BUDGET	2022 BUDGET	2022 INCREASE (DECREASE)
62454 ENGINE	EERING SEVICES	\$5,7	65 \$0	\$0	\$0	\$0
63920 MISCEL	LANEOUS	9	35 \$0	\$0	\$0	\$0
TAL NO DEPARTMENT		\$5.	300 \$0	\$0	\$0	\$0

Tuesday, August 10, 2021 Page 192 of 225

FUND NUMBER: Sum 5117

FUND NAME:

CPROJ-CHOCOLATE BAYOU BOAT RAMP

\$5,800

\$0

\$0

\$0

\$0

Tuesday, August 10, 2021 Page 193 of 225

2022 CA	LHOUN	COUNTY.	TEXAS	BUDGET
				DODOLI

FUND NUMBER: 5118 FUND NAME: CAPITAL PROJECT-ELECTION MACHINES

DEPARTMENT NUMBER: 1 DEPARTMENT NAME: *REVENUE*

DEFAI	KIMENI NUMBEK	: I	DEPARTMENT NAME:	KEVENUE						
	ACCOUNT NUMBER	ACCOUNT NAME			2020 ACTUAL	2021 ACTUAL TO DATE	2021 BUDGET	2022 BUDGET	2022 INCREASE (DECREASE)	
	43168	FEDERAL GRANT-HAVA				(\$120,000)	\$0	\$0	\$0	
TOTAL *RE	VENUE*					(\$120,000)	\$0	\$0	\$0	

Tuesday, August 10, 2021 Page 194 of 225

FUND NUMBER: Sum 5118

FUND NAME:

CAPITAL PROJECT-ELECTION MACHINES

(\$120,000)

\$0

\$0

\$0

Tuesday, August 10, 2021 Page 195 of 225

2022 CALHOUN	COUNTY.	TEXAS	BUDGET
			DUDUI

FUND NUMBER: 5150 FUND NAME: CAPITAL PROJECT-ROAD BRIDGE INFRASTRUCTURE
DEPARTMENT NUMBER: 1 DEPARTMENT NAME: *REVENUE*

_								
	ACCOUNT NUMBER	ACCOUNT NAME	2020 ACTUAL	2021 ACTUAL TO DATE	2021 BUDGET	2022 BUDGET	2022 INCREASE (DECREASE)	
	43075 STATE G	GRANT	(\$1,250,617)	\$0	\$0	\$0	\$0	
TOTAL	*REVENUE*		(\$1,250,617)	\$0	\$0	\$0	\$0	

Tuesday, August 10, 2021 Page 196 of 225

FUND NUMBER: 5/50 FUND NAME: CAPITAL PROJECT-ROAD BRIDGE INFRASTRUCTURE

DEPARTMENT NUMBER: 999 DEPARTMENT NAME: NO DEPARTMENT

	ACCOUNT NUMBER	ACCOUNT NAME	2020 ACTUAL	2021 ACTUAL TO DATE	2021 BUDGET	2022 BUDGET	2022 INCREASE (DECREASE)
	70620 BR	IDGES-STATE PORTION/PWP	\$1,250,617	\$0	\$0	\$0	\$0
TOTAL NO	DEPARTMENT		\$1,250,617	\$0	\$0	\$0	\$0

Tuesday, August 10, 2021 Page 197 of 225

FUND NUMBER: Sum 5150

FUND NAME:

Capital Project-road Bridge Infrastructure

\$0

\$0

\$0

\$0

\$0

Tuesday, August 10, 2021 Page 198 of 225

2022 CAL	HOUN	COUNTY.	TEXAS	BUDGET
	110011	COULTI,		DUDULI

FUND NUMBER: 5152 FUND NAME: CAPITAL PROJECTS COUNTY ENERGY TRZ #1

DEPARTMENT NUMBER: 1 DEPARTMENT NAME: *REVENUE*

		<u> </u>						
	ACCOUNT NUMBER	ACCOUNT NAME	2020 ACTUAL	2021 ACTUAL TO DATE	2021 BUDGET	2022 BUDGET	2022 INCREASE (DECREASE)	
	43075	STATE GRANT		\$0	(\$199,619)	\$0	\$199,619	
TOTAL *RI	EVENUE*			\$0	(\$199,619)	\$0	\$199,619	

Tuesday, August 10, 2021 Page 199 of 225

FUND NUMBER: 5152 FUND NAME: CAPITAL PROJECTS COUNTY ENERGY TRZ #1

DEPARTMENT NUMBER: 999 DEPARTMENT NAME: NO DEPARTMENT

DEI ARTHERT ROMBER	. ddb DEI AKTHEKT NA	INE. NO DEI AKTRIENT				
ACCOUNT NUMBER	ACCOUNT NAME	2020 ACTUAL	2021 ACTUAL TO DATE	2021 BUDGET	2022 BUDGET	2022 INCREASE (DECREASE)
73731	RECONSTRUCTION WEST KRUSE		\$0	\$55,449	\$0	(\$55,449)
73732	RECONSTRUCTION BAY MEADOW DRIVE		\$0	\$55,452	\$0	(\$55,452)
73733	RECONSTRUCTION CO RD 314		\$0	\$55,449	\$0	(\$55,449)
73734	RECONSTRUCTION FARIK ROAD		\$0	\$55,449	\$0	(\$55,449)
91010	TRANSFERS FROM GENERAL FUND		(\$22,180)	(\$22,180)	\$0	\$22,180
TAL NO DEPARTMENT	Г		(\$22,180)	\$199,619	\$0	(\$199,619)

Tuesday, August 10, 2021 Page 200 of 225

FUND NUMBER: Sum *5152*

FUND NAME:

Capital Projects County Energy TRZ #1

(\$22,180)

\$0

\$0

\$0

Tuesday, August 10, 2021 Page 201 of 225

FUND NUMBER: 5172 FUND NAME: CAP.PRD.J.-AIRPORT RUNWAY IMPROVEMENTS

DEPARTMENT NUMBER: 999 DEPARTMENT NAME: NO DEPARTMENT

DEI AII	MINERI NOMBER. 000	DEL ARTHERT RANG. NO DEL ARTHERT						
	ACCOUNT NUMBER	ACCOUNT NAME		2020 ACTUAL	2021 ACTUAL TO DATE	2021 BUDGET	2022 BUDGET	2022 INCREASE (DECREASE)
	70750 CAPITA	AL OUTLAY		\$63,500	\$0	\$0	\$0	\$0
OTAL NO	DEPARTMENT			\$63 500	\$0	\$0	\$0	\$0

Tuesday, August 10, 2021 Page 202 of 225

FUND NUMBER: Sum *5172*

FUND NAME:

CAP.PROJ.-AIRPORT RUNWAY IMPROVEMENTS

\$63,500

\$0

\$0

\$0

\$0

Tuesday, August 10, 2021 Page 203 of 225

2022 CALHOUN	COUNTY.	TEXAS	BUDGET
			DUDUI

FUND NUMBER: 5178 FUND NAME: CPRJ-MAGNOLIA BEACH EROSION CONTROL/RESTORATION DEPARTMENT NUMBER: 1 DEPARTMENT NAME: *REVENUE*

	ACCOUNT NUMBER	ACCOUNT NAME	2020 ACTUAL	2021 ACTUAL TO DATE	2021 BUDGET	2022 BUDGET	2022 INCREASE (DECREASE)
	49056	MATAGORDA BAY MITIGATION TRUST		\$0	(\$1,000,000)	(\$1,000,000)	\$0
TOTAL *RE	VENUE*			\$0	(\$1,000,000)	(\$1,000,000)	\$0

Tuesday, August 10, 2021 Page 204 of 225

FUND NUMBER: 5178 FUND NAME: CPRJ-MAGNOLIA BEACH EROSION CONTROL/RESTORATION

OFFARTMENT NUMBER: 999 OFFARTMENT NAME: NO DEPARTMENT

DEI ARTHERT ROMBER.	000	EI AKTITERT RAITE. NO DEI AKTITERT				
ACCOUNT NUMBER	ACCOUNT NAME	2020 ACTUAL	2021 ACTUAL TO DATE	2021 BUDGET	2022 BUDGET	2022 INCREASE (DECREASE)
62454 E	NGINEERING SERVICES		\$0	\$200,000	\$200,000	\$0
73180 IN	MPROVEMENTS-EROSION CONTRO	-	\$0	\$800,000	\$800,000	\$0
AL NO DEPARTMENT			\$0	\$1,000,000	\$1,000,000	\$0

Tuesday, August 10, 2021 Page 205 of 225

FUND NUMBER: Sum *5178*

FUND NAME:

CPRJ-MAGNOLIA BEACH EROSION CONTROL/RESTORATION

\$0

\$0

\$0

\$0

Tuesday, August 10, 2021 Page 206 of 225

FUND NUMBER: 5225 FUND NAME: CAPITAL PROJECT-GREEN LAKE PARK

DEPARTMENT NUMBER: 1 DEPARTMENT NAME: *REVENUE*

	ACCOUNT NUMBER	ACCOUNT NAME	2020 ACTUAL	2021 ACTUAL TO DATE	2021 BUDGET	2022 BUDGET	2022 INCREASE (DECREASE)
	49056	MATAGORDA BAY MITIGATION TRUST	\$0	\$0	\$0	(\$2,000,000)	(\$2,000,000)
OTAL *RE	VENUE*		\$0	\$0	\$0	(\$2,000,000)	(\$2,000,000)

Tuesday, August 10, 2021 Page 207 of 225

FUND NUMBER: 5225 FUND NAME: CAPITAL PROJECT-GREEN LAKE PARK

DEPARTMENT NUMBER: 999 DEPARTMENT NAME: NO DEPARTMENT

DEI ARTHERT ROMBER	. ddd Dei Aktivei	III MANE. NO DEI ARTNERI				
ACCOUNT NUMBER	ACCOUNT NAME	2020 ACTUAL	2021 ACTUAL TO DATE	2021 BUDGET	2022 BUDGET	2022 INCREASE (DECREASE)
60030	ADMINISTRATION		\$0	\$120,000	\$120,000	\$0
62454	ENGINEERING SEVICES	\$0	\$0	\$50,000	\$50,000	\$0
62580	FEASIBILITY STUDY		\$0	\$120,000	\$0	(\$120,000)
71045	CONSTRUCTION-GREEN LAKE PARK		\$0	\$1,800,000	\$1,830,000	\$30,000
73180	IMPROVEMENTS-EROSION CONTROL	\$0	\$0	(\$2,090,000)	\$0	\$2,090,000
NO DEPARTMEN	Т	\$0	\$0	\$0	\$2,000,000	\$2,000,000

Tuesday, August 10, 2021 Page 208 of 225

FUND NUMBER: Sum *5225*

FUND NAME:

Capital Project-Green Lake Park

\$0

\$0

\$0

\$0

\$0

Tuesday, August 10, 2021 Page 209 of 225

FUND NUMBER: 5255 FUND NAME: CPROJ-HURRICANE HARVEY DR-4332 FEMA

DEPARTMENT NUMBER: 1 DEPARTMENT NAME: *REVENUE*

DEL PRETITION TO STREET	DEI ARTHERT III	WILL ILLIEUE				
ACCOUNT NUMBER	ACCOUNT NAME	2020 ACTUAL	2021 ACTUAL TO DATE	2021 BUDGET	2022 BUDGET	2022 INCREASE (DECREASE)
43009	FEMA 4332 DR HURRICANE HARVEY	(\$1,722)	\$14,336	\$0	\$0	\$0
43075	STATE GRANT	(\$24,698)	\$0	\$0	\$0	\$0
TOTAL *REVENUE*		(\$26,421)	\$14,336	\$0	\$0	\$0

Tuesday, August 10, 2021 Page 210 of 225

FUND NUMBER: Sum *5255*

FUND NAME:

CPROJ-HURRICANE HARVEY DR-4332 FEMA

(\$26,421)

\$14,336

\$0

\$0

\$0

Tuesday, August 10, 2021 Page 211 of 225

FUND NUMBER: 5260 FUND NAME: CAPITAL IMPROVEMENT PROJECTS

DEPARTMENT NUMBER: 999 DEPARTMENT NAME: NO DEPARTMENT

ACCOUNT NUMBER		2020 ACTUAL	2021 ACTUAL TO DATE	2021 BUDGET	2022 BUDGET	2022 INCREASE (DECREASE)
70750	CAPITAL OUTLAY	\$0	\$0	\$0	\$0	\$0
73347	LIGHTING-LITTLE LEAGUE PARK	\$11,865	\$0	\$0	\$0	\$0
73442	PIERS/BULKHEADS	\$0	\$0	\$0	\$0	\$0
AL NO DEPARTMEN	IT	\$11.865	\$0	\$0	\$0	\$0

Tuesday, August 10, 2021 Page 212 of 225

FUND NUMBER: Sum *5260*

FUND NAME:

Capital improvement projects

\$11,865

\$0

\$0

\$0

\$0

Tuesday, August 10, 2021 Page 213 of 225

FUND NUMBER: 5280 FUND NAME: CAPITAL PROJECT-HOSPITAL IMPROVEMENTS

DEPARTMENT NUMBER: 999 DEPARTMENT NAME: NO DEPARTMENT

DEI AKTIMENT NOMBEK. 000	DEI AKTIMENT NAME. NO DEI AKTIMENT					
ACCOUNT NUMBER	ACCOUNT NAME	2020 ACTUAL	2021 ACTUAL TO DATE	2021 BUDGET	2022 BUDGET	2022 INCREASE (DECREASE)
62450 ENGIN	NEER/SURVEYOR/ARCHITECT	\$7,576	\$0	\$0	\$0	\$0
70750 CAPIT	AL OUTLAY	\$15,897	\$0	\$0	\$0	\$0
AL NO DEPARTMENT		\$23,474	\$0	\$0	\$0	\$0

Tuesday, August 10, 2021 Page 214 of 225

FUND NUMBER: Sum *5280*

FUND NAME:

CAPITAL PROJECT-HOSPITAL IMPROVEMENTS

\$23,474

\$0

\$0

\$0

\$0

Tuesday, August 10, 2021 Page 215 of 225

FUND NUMBER: 5285 FUND NAME: CPROJ-MMC LOANS

DEPARTMENT NUMBER: 999 DEPARTMENT NAME: NO DEPARTMENT

DEFARIMENT NUMBER	1. JJJ DEFAILIMENT	NAME. NO DEFANIMENT				
ACCOUNT NUMBER	ACCOUNT NAME	2020 ACTUAL	2021 ACTUAL TO DATE	2021 BUDGET	2022 BUDGET	2022 INCREASE (DECREASE)
64031	MMC PROGRAM PARTICIPATION LOAN	\$500,000	\$0	\$0	\$0	\$0
91010	TRANSFERS FROM GENERAL FUND	(\$3,000,000)	\$0	\$0	\$0	\$0
TAL NO DEPARTMEN	Т	(\$2,500,000)	\$0	\$0	\$0	\$0

Tuesday, August 10, 2021 Page 216 of 225

FUND NUMBER:

5285

FUND NAME:

CPROJ-MMC LOANS

Sum

(\$2,500,000)

\$0

\$0

\$0

\$0

Tuesday, August 10, 2021 Page 217 of 225

FUND NUMBER: 6010 Department number	FUND NAME: MEMORIAL MEDICAL CENTER OPERATION: 1 DEPARTMENT NAME:	-				
ACCOUNT NUMBER	ACCOUNT NAME	2020 ACTUAL	2021 ACTUAL TO DATE	2021 BUDGET	2022 BUDGET	2022 INCREASE (DECREASE)
40010	ESTIMATED BEGINNING CASH	\$0	\$0	(\$2,400,000)	(\$736,250)	\$1,663,750
40017	LOAN FROM COUNTY	\$0	\$0	(\$4,000,000)	(\$4,000,000)	\$0
49230	PATIENT REVENUES	(\$68,923,762)	(\$19,561,752)	(\$83,695,783)	(\$77,485,920)	\$6,209,863
49235	NURSING HOME RESIDENT REVENUE	(\$51,845,955)	(\$12,549,013)	(\$67,168,202)	(\$64,553,213)	\$2,614,989
49240	NURSING HOME QIPP NET OF IGT		(\$1,299,995)	\$0	(\$5,183,118)	(\$5,183,118)
49426	CONTRACTUAL ADJUSTMENTS	\$42,974,058	\$12,758,020	\$54,261,029	\$48,354,300	(\$5,906,729)
49431	OTHER REVENUES	(\$1,839,431)	(\$576,635)	(\$2,646,640)	(\$2,293,439)	\$353,201
49450	OTHER NON-OP. REVENUES	(\$5,376,686)	(\$22,492)	(\$5,613,748)	(\$25,700)	\$5,588,048
TOTAL *REVENUE*		(\$85,011,776)	(\$21,251,867)	(\$111,263,344)	(\$105,923,340)	\$5,340,004

Tuesday, August 10, 2021 Page 218 of 225

FUND NUMBER: MEMORIAL MEDICAL CENTER OPERATING 6010 FUND NAME: **DEPARTMENT NUMBER: 999 DEPARTMENT NAME: NO DEPARTMENT ACCOUNT** 2020 2021 ACTUAL 2021 2022 2022 INCREASE **ACCOUNT NAME** (DECREASE) NUMBER **ACTUAL** TO DATE **BUDGET BUDGET** 51795 SALARIES \$11,466,094 \$2.838.723 \$12,019,284 \$12,738,127 \$718,843 51963 BENEFITS \$1,077,324 \$4,280,784 \$4,793,133 \$4,754,635 (\$38,498)53974 SUPPLIES \$956.295 \$3.250.509 \$4.000.848 \$3,374,970 (\$625,878)61760 DEPRECIATION \$257,098 \$1,219,294 (\$25,556)\$1,099,087 \$1,244,850 62871 INSURANCE \$81.198 \$20.835 \$60,000 \$84.000 \$24,000 64105 NURSING HOME EXPENSES \$53,657,023 \$13,212,059 \$69,972,199 \$67,137,453 (\$2,834,746)64280 OTHER \$1,201,754 \$319.252 \$1,252,491 \$1,152,144 (\$100,347)64285 OTHER OPERATING EXPENSES \$0 \$0 \$0 \$0 \$0 64577 PAYBACK COUNTY LOAN \$0 \$0 \$750,000 \$0 (\$750,000)64940 PROFESSIONAL FEES \$5,329,962 \$1,416,756 \$5,680,204 \$5,568,351 (\$111,853)65740 SERVICES \$4,226,918 \$1,046,022 \$175,472 \$4,327,977 \$4,503,449 66600 UTILITIES \$540,415 \$108,842 \$507,323 \$27,345 \$534,668 70745 CAPITAL LEASE PAYMENTS \$0 \$0 \$403,902 \$353,000 (\$50,902)71650 EQUIPMENT \$0 \$0 \$965,411 \$900,000 (\$65,411)

\$85,133,744

\$21,253,206

\$105,977,622

\$102,320,091

(\$3,657,531)

TOTAL NO DEPARTMENT

Tuesday, August 10, 2021 Page 219 of 225

FUND NUMBER: Sum 6010

FUND NAME:

Memorial Medical Center Operating

\$121,968

\$1,339

(\$5,285,722)

(\$3,603,249)

\$1,682,473

Tuesday, August 10, 2021 Page 220 of 225

FUND NUMBER: 9200 FUND NAME: JUVENILE PROBATION FUND

ACCOUNT NUMBER	ACCOUNT NAME	2020 ACTUAL	2021 ACTUAL TO DATE	2021 BUDGET	2022 BUDGET	2022 INCREASE (DECREASE)
40010	ESTIMATED BEGINNING CASH	\$0	\$0	(\$100,247)	(\$130,000)	(\$29,753)
43099	JUV PROB-TJJD GRANT	(\$297,696)	(\$56,118)	(\$289,537)	(\$289,537)	\$0
43106	TYC PAROLE SUPERVISION PS00001	\$0	\$0	(\$1)	(\$1)	\$0
43145	CJD/OOG GRANT-JUV PROB PRGMS	\$0	\$0	(\$1)	(\$1)	\$0
43147	JUV PROB-TJJD REIMBURSEMENT GRANT	(\$103,570)	(\$13,245)	\$0	\$0	\$0
44390	FEE-JUVENILE PROBATION SUPERVISION	(\$1,048)	(\$260)	(\$1,000)	(\$1,000)	\$0
46010	INT INC-GENERAL GOVERNMENT	(\$457)	(\$1,774)	\$0	\$0	\$0
46050	INT INC-JUVENILE SERVICES	(\$2,500)	(\$482)	(\$150)	(\$150)	\$0
46410	LOCAL MATCH	(\$347,406)	(\$103,812)	\$0	\$0	\$0
49390	COUNTY CONTRIBUTION	(\$306,831)	(\$306,831)	(\$306,831)	(\$306,831)	\$0
REVENUE		(\$1,059,508)	(\$482,523)	(\$697,767)	(\$727,520)	(\$29,753)

Tuesday, August 10, 2021 Page 221 of 225

FUND NUMBER: 9200 FUND NAME: JUVENILE PROBATION FUND

DEPARTMENT NUMBER: 999 DEPARTMENT NAME: NO DEPARTMENT

'AKIMENI NUMBEK	(: 333 DEPARIMENT NAME: NU DEPAR					
ACCOUNT NUMBER	ACCOUNT NAME	2020 ACTUAL	2021 ACTUAL TO DATE	2021 BUDGET	2022 BUDGET	2022 INCREASE (DECREASE)
50195	CHIEF JUVENILE PROBATION OFFICER	\$63,359	\$24,754	\$64,359	\$66,290	\$1,931
50635	JUVENILE PROBATION OFFICER I	\$37,846	\$17,500	\$45,500	\$46,865	\$1,365
50640	JUVENILE PROBATION OFFICER II	\$52,563	\$20,601	\$53,563	\$55,170	\$1,607
50805	OFFICE MANAGER - JUVENILE PROBATION	\$44,500	\$17,500	\$45,500	\$46,865	\$1,365
51540	TEMPORARY	\$0	\$0	\$1	\$1	\$0
51545	PART-TIME EMPLOYEES	\$0	\$0	\$1	\$1	\$0
51630	COMP TIME PAY	\$28	\$0	\$0	\$0	\$0
51740	VACATION PAY ON TERMINATION	\$1,762	\$0	\$1,524	\$1,524	\$0
51750	SALARIES AND FRINGE	\$0	\$0	\$1	\$1	\$0
51755	SALARIES PAID BY GRANT	(\$95,626)	(\$32,086)	(\$1)	(\$1)	\$0
51761	SALARIES&FRINGE-BASIC PROBATION SUPERVIS	\$82,326	\$27,442	\$1	\$1	\$0
51762	SALARIES&FRINGE-COMMUNITY PROGRAMS	\$27,433	\$9,144	\$1	\$1	\$0
51910	SOCIAL SECURITY	\$14,352	\$5,747	\$16,099	\$16,579	\$480
51920	GROUP INSURANCE	\$32,077	\$11,442	\$34,335	\$34,335	\$0
51930	RETIREMENT	\$22,566	\$9,137	\$23,927	\$27,458	\$3,531
51940	WORKMENS COMPENSATION	\$1,260	\$490	\$1,139	\$1,139	\$0
51950	FEDERAL/STATE UNEMPLOYMENT	\$440	\$185	\$485	\$498	\$13
51965	BENEFITS PAID BY GRANT	(\$14,133)	(\$4,500)	(\$1)	(\$1)	\$0
53030	PHOTO COPIES/SUPPLIES	\$2,137	\$539	\$3,600	\$3,600	\$0
53980	SUPPLIES/OPERATING EXPENSES	\$10,976	\$308	\$4,000	\$4,000	\$0
60030	ADMINISTRATION	\$0	\$0	\$1,000	\$1,000	\$0
60300	AUDITING SERVICES	\$0	\$5,600	\$4,000	\$5,600	\$1,600
61370	COUNSELING	\$0	\$0	\$5,178	\$5,178	\$0
62150	DRUG TESTING	\$0	\$0	\$1	\$1	\$0
62380	ELECTRONIC MONITORING	\$2,212	\$770	\$15,000	\$15,000	\$0
62567	FAMILY CONFLICT RESOLUTION&SKILLS TRAINI	\$13,333	\$10,000	\$0	\$10,000	\$10,000
63030	JOBSKILLS TRAINING CLASS	\$0	\$0	\$1,000	\$1,000	\$0
63110	JUVENILE DETENTION SERVICES	\$0	\$0	\$1	\$1	\$0
63452	LIFESKILLS - COMMUNITY PROGRAMS	\$12,000	\$0	\$14,400	\$14,400	\$0
63500	MACHINE MAINTENANCE	\$0	\$0	\$1	\$1	\$0
63728	MATCH FOR TJJD JUV PROB GRANTS	\$347,406	\$103,812	\$0	\$0	\$0
63776	MEDICAL/DENTAL FEES	\$3,252	\$253	\$1,999	\$1,999	\$0
63785	MEDICAL/DENTAL - MENTAL HEALTH SERVICES	\$0	\$0	\$1	\$1	\$0
63815	MENTAL HEALTH SERVICES-MENTAL HEALTH SER	\$0	\$0	\$1	\$1	\$0
63920	MISCELLANEOUS	\$0	\$0	\$1	\$1	\$0
64072	YOUTH ADVOCATE PROGRAM-COMMUNITY PROGRAM	\$0	\$0	\$1	\$1	\$0
	YOUTH ADVOCATE PROGRAM - LOCAL	\$0	\$0	\$1	\$1	\$0
64310	OTHER PROGRAMS	\$0	\$0	\$12,064	\$12,064	\$0

Tuesday, August 10, 2021 Page 222 of 225

FUND NUMBER: 9200 FUND NAME: JUVENILE PROBATION FUND

DEPARTMENT NUMBER: 999 DEPARTMENT NAME: NO DEPARTMENT

ACCOUNT NUMBER	ACCOUNT NAME	2020 ACTUAL	2021 ACTUAL TO DATE	2021 BUDGET	2022 BUDGET	2022 INCREASE (DECREASE)
64672	PLACEMENT DIVERSION&FAMILY REUNIFICATION	\$28,000	\$0	\$84,000	\$0	(\$84,000)
64790	POSTAGE	\$0	\$0	\$400	\$400	\$0
65030	PSYCHIATRIC SERVICES	\$0	\$0	\$1	\$1	\$0
65060	PSYCHOLOGICAL/PSYCHIATRIC	\$875	\$0	\$5,000	\$5,000	\$0
65410	REGIONAL DIVERSION ALTERNATIVE	\$99,240	\$3,163	\$0	\$0	\$0
65430	REGIONALIZATION-PLACEMENT PREVENTION	\$28,000	\$0	\$0	\$0	\$0
65530	RESIDENTIAL SERVICE	\$52,732	\$4,544	\$20,039	\$20,039	\$0
65532	RESIDENTIAL SERVICE (NON-SECURE)	\$12,107	\$572	\$31,000	\$31,000	\$0
65543	RESIDENTIAL SERVICE-PRE&POST ADJUDICATIO	\$65,657	\$14,035	\$21,780	\$21,780	\$0
65544	RESIDENTIAL SERVICE-COMMITMENT DIVERSION	\$22,985	\$0	\$25,046	\$25,046	\$0
65545	RESIDENTIAL SERVICE-MENTAL HEALTH SERVIC	\$11,219	\$11,664	\$25,151	\$25,151	\$0
66025	SUBSTANCE ABUSE	\$0	\$0	\$6,000	\$6,000	\$0
66192	TELEPHONE SERVICES	\$3,115	\$1,435	\$1,560	\$1,560	\$0
66308	TRAINING	\$1,000	\$1,358	\$7,000	\$7,000	\$0
66316	TRAINING TRAVEL OUT OF COUNTY	\$0	\$0	\$1	\$1	\$0
66450	TRAVEL	\$2,454	\$416	\$7,000	\$7,000	\$0
67110	VEHICLE MAINTENANCE	\$3,247	\$411	\$3,000	\$3,000	\$0
67150	YOUTH SERVICES OPERATING EXP-PACT/REGION	\$762	\$0	\$9,401	\$1,362	(\$8,039)
70750	CAPITAL OUTLAY	\$13,917	\$0	\$1	\$1	\$0
NO DEPARTMEN	Т	\$1,007,379	\$266,235	\$595,063	\$524,916	(\$70,147)

Tuesday, August 10, 2021 Page 223 of 225

FUND NUMBER: Sum 9200

FUND NAME:

JUVENILE PROBATION FUND

(\$52,129)

(\$216,287)

(\$102,704)

(\$202,604)

(\$99,900)

Tuesday, August 10, 2021 Page 224 of 225

Grand Total (\$2,479,363) (\$15,456,863) (\$28,561,007) (\$27,852,924) \$708,083

Tuesday, August 10, 2021 Page 225 of 225

CALHOUN COUNTY

TEXAS



SALARY SCHEDULE-GENERAL FUND-BY DEPARTMENT

2022 BUDGET

DEPARTMENT: BUILDING MAINTENANCE

				BENEFI					<u>TOTAL</u>
		ARIES	DOGUTION	SOCIAL		RETIRE	PLOY	ERS	SALARY AND
EMPLOYEE TYPE		LICENSES		SECURITY	CARE	MENT	MENT	COMP	BENEFITS
2-APPOINTED OFFICIAL	\$62,165	\$0	SUPERINTENDENT	\$3,854	\$901	\$7,876	\$143	\$1,554	\$76,494
3-EMPLOYEE-FULL TIME	\$48,919	\$0	FOREMAN	\$3,033	\$709	\$6,198	\$113	\$1,223	\$60,195
3-EMPLOYEE-FULL TIME	\$46,149	\$0	TECHNICIAN	\$2,861	\$669	\$5,847	\$106	\$1,154	\$56,787
3-EMPLOYEE-FULL TIME	\$46,149	\$0	TECHNICIAN	\$2,861	\$669	\$5,847	\$106	\$1,154	\$56,787
3-EMPLOYEE-FULL TIME	\$42,276	\$0	CUSTODIAN	\$2,621	\$613	\$5,356	\$97	\$1,057	\$52,021
3-EMPLOYEE-FULL TIME	\$42,276	\$0	CUSTODIAN	\$2,621	\$613	\$5,356	\$97	\$1,057	\$52,021
3-EMPLOYEE-FULL TIME	\$42,276	\$0	CUSTODIAN	\$2,621	\$613	\$5,356	\$97	\$1,057	\$52,021
3-EMPLOYEE-FULL TIME	\$42,276	\$0	CUSTODIAN	\$2,621	\$613	\$5,356	\$97	\$1,057	\$52,021
5-EMPLOYEE-TEMPORARY	\$2,240	\$0	EMPLOYEE	\$139	\$32	\$0	\$5	\$56	\$2,473
99-OTHER	\$4,223	\$0	COMPENSATORY TIME PAY	\$262	\$61	\$535	\$10	\$106	\$5,196
99-OTHER	\$4,183	\$0	VACATION PAY ON TERMINATION	\$259	\$61	\$530	\$10	\$105	\$5,147
99-OTHER	\$562	\$0	OVERTIME-PREMIUM PAY	\$35	\$8	\$71	\$1	\$0	\$677
99-OTHER	\$29	\$0	OVERTIME-BASE PAY	\$2	\$0	\$4	\$0	\$1	\$36
Sum	\$383,724	\$0		\$23,791	\$5,564	\$48,334	\$883	\$9,579	\$471,875

DEPARTMENT: COMMISSIONERS COURT

						<u>BE</u>	NEFITS		TOTAL	
		SAL	<u>ARIES</u>		SOCIAL	MEDI	RETIRE		WORK ERS	SALARY AND
_	EMPLOYEE TYPE	SALARY	LICENSES	POSITION	SECURITY	CARE	MENT	MENT	COMP	BENEFITS
(6-EMPLOYEE-PART TIME-P	\$26,000	\$0	GRANT ADMINISTRATOR	\$1,612	\$377	\$3,294	\$60	\$57	\$31,400
	Sum	\$26,000	\$0		\$1,612	\$377	\$3,294	\$60	\$57	\$31,400

DEPARTMENT: CONSTABLE-PRECINCT #1

					<u>BE</u>		<u>TOTAL</u>		
	SAL	<u>ARIES</u>		SOCIAL	MEDI	RETIRE	UNEM PLOY	WORK ERS	SALARY AND
EMPLOYEE TYPE	SALARY	LICENSES	POSITION	SECURITY	CARE	MENT	MENT	COMP	BENEFITS
1-ELECTED OFFICIAL	\$17,312	\$0	CONSTABLE	\$1,073	\$251	\$2,193	\$0	\$211	\$21,041
98-OTHER-ELECTED	\$7,700	\$0	AUTOMOBILE ALLOWANCE	\$477	\$112	\$976	\$0	\$94	\$9,359
Sum	\$25,012	\$0		\$1,551	\$363	\$3,169	\$0	\$305	\$30,400

DEPARTMENT: CONSTABLE-PRECINCT #2

				<u>BENEFITS</u>				<u>TOTA</u>		
	SAL	ARIES		SOCIAL	MEDI	RETIRE	UNEM PLOY	WORK ERS	SALARY AND	
EMPLOYEE TYPE	SALARY	LICENSES	POSITION	SECURITY	CARE	MENT	MENT	COMP	BENEFITS	
1-ELECTED OFFICIAL	\$17,312	\$0	CONSTABLE	\$1,073	\$251	\$2,193	\$0	\$211	\$21,041	
98-OTHER-ELECTED	\$7,700	\$0	AUTOMOBILE ALLOWANCE	\$477	\$112	\$976	\$0	\$94	\$9,359	
Sum	\$25,012	\$0		\$1,551	\$363	\$3,169	\$0	\$305	\$30,400	

DEPARTMENT: CONSTABLE-PRECINCT #3

				<u>BENEFITS</u>					<u>TOTAL</u>
	SAL	<u>ARIES</u>		SOCIAL	MEDI	RETIRE	UNEM PLOY	WORK ERS	SALARY AND
EMPLOYEE TYPE	SALARY	LICENSES	POSITION	SECURITY	CARE	MENT	MENT		BENEFITS
1-ELECTED OFFICIAL	\$17,312	\$0	CONSTABLE	\$1,073	\$251	\$2,193	\$0	\$211	\$21,041
98-OTHER-ELECTED	\$7,700	\$0	AUTOMOBILE ALLOWANCE	\$477	\$112	\$976	\$0	\$94	\$9,359
Sum	\$25,012	\$0		\$1,551	\$363	\$3,169	\$0	\$305	\$30,400

DEPARTMENT: CONSTABLE-PRECINCT #4

					<u>BE</u>	TOTAL			
	SAL	<u>ARIES</u>		SOCIAL	MEDI	RETIRE	UNEM PLOY	WORK ERS	SALARY AND
EMPLOYEE TYPE	SALARY	LICENSES	POSITION	SECURITY	CARE	MENT	MENT	COMP	BENEFITS
1-ELECTED OFFICIAL	\$17,312	\$0	CONSTABLE	\$1,073	\$251	\$2,193	\$0	\$211	\$21,041
98-OTHER-ELECTED	\$7,700	\$0	AUTOMOBILE ALLOWANCE	\$477	\$112	\$976	\$0	\$94	\$9,359
Sum	\$25,012	\$0		\$1,551	\$363	\$3,169	\$0	\$305	\$30,400

DEPARTMENT: CONSTABLE-PRECINCT #5

					<u>TOTAL</u>				
	SAL	ARIES		SOCIAL	MEDI	RETIRE		WORK ERS	SALARY AND
EMPLOYEE TYPE	SALARY	LICENSES	POSITION	SECURITY	CARE	MENT	MENT	COMP	BENEFITS
1-ELECTED OFFICIAL	\$17,312	\$0	CONSTABLE	\$1,073	\$251	\$2,193	\$0	\$211	\$21,041
98-OTHER-ELECTED	\$7,700	\$0	AUTOMOBILE ALLOWANCE	\$477	\$112	\$976	\$0	\$94	\$9,359
Sum	\$25,012	\$0		\$1,551	\$363	\$3,169	\$0	\$305	\$30,400

DEPARTMENT: COUNTY AUDITOR

					<u>TOTAL</u>				
	SAL	<u>ARIES</u>		SOCIAL	MEDI	RETIRE	UNEM PLOY	WORK ERS	SALARY AND
EMPLOYEE TYPE	SALARY	LICENSES	POSITION	SECURITY	CARE	MENT	MENT	COMP	BENEFITS
2-APPOINTED OFFICIAL	\$75,593	\$0	AUDITOR	\$4,687	\$1,096	\$9,578	\$174	\$166	\$91,293
3-EMPLOYEE-FULL TIME	\$59,083	\$0	AUDITOR-FIRST ASSISTANT	\$3,663	\$857	\$7,486	\$136	\$130	\$71,354
3-EMPLOYEE-FULL TIME	\$46,903	\$0	AUDITOR ASSISTANT-COMPLIANCE	\$2,908	\$680	\$5,943	\$108	\$103	\$56,645
3-EMPLOYEE-FULL TIME	\$46,903	\$0	AUDITOR ASSISTANT-COMPLIANCE	\$2,908	\$680	\$5,943	\$108	\$103	\$56,645
3-EMPLOYEE-FULL TIME	\$46,903	\$0	AUDITOR ASSISTANT-COMPLIANCE	\$2,908	\$680	\$5,943	\$108	\$103	\$56,645
3-EMPLOYEE-FULL TIME	\$46,903	\$0	AUDITOR ASSISTANT-PAYROLL/PURCHASING	\$2,908	\$680	\$5,943	\$108	\$103	\$56,645
99-OTHER	\$1	\$0	VACATION PAY ON TERMINATION	\$0	\$0	\$0	\$0	\$0	\$1
Sum	\$322,289	\$0		\$19,982	\$4,673	\$40,834	\$741	\$709	\$389,228

DEPARTMENT: COUNTY CLERK

					<u>TOTAL</u>				
	-	ARIES	POGETTAN.	SOCIAL		RETIRE	UNEM PLOY	WORK ERS	SALARY AND
EMPLOYEE TYPE	SALARY	LICENSES	POSITION	SECURITY	CARE	MENT	MENT	COMP	BENEFITS
1-ELECTED OFFICIAL	\$72,827	\$0	COUNTY CLERK	\$4,515	\$1,056	\$9,227	\$0	\$160	\$87,786
3-EMPLOYEE-FULL TIME	\$46,865	\$0	DEPUTY-CHIEF	\$2,906	\$680	\$5,938	\$108	\$103	\$56,599
3-EMPLOYEE-FULL TIME	\$43,042	\$0	DEPUTY 1	\$2,669	\$624	\$5,453	\$99	\$95	\$51,981
3-EMPLOYEE-FULL TIME	\$43,042	\$0	DEPUTY 1	\$2,669	\$624	\$5,453	\$99	\$95	\$51,981
3-EMPLOYEE-FULL TIME	\$43,042	\$0	DEPUTY 1	\$2,669	\$624	\$5,453	\$99	\$95	\$51,981
3-EMPLOYEE-FULL TIME	\$41,189	\$0	DEPUTY 2	\$2,554	\$597	\$5,219	\$95	\$91	\$49,744
5-EMPLOYEE-TEMPORARY	\$1	\$0	EMPLOYEE	\$0	\$0	\$0	\$0	\$0	\$1
99-OTHER	\$920	\$0	VACATION PAY ON TERMINATION	\$57	\$13	\$117	\$2	\$2	\$1,111
99-OTHER	\$132	\$0	COMPENSATORY TIME PAY	\$8	\$2	\$17	\$0	\$0	\$159
99-OTHER	\$104	\$0	OVERTIME-BASE PAY	\$6	\$2	\$13	\$0	\$0	\$126
99-OTHER	\$61	\$0	OVERTIME-PREMIUM PAY	\$4	\$1	\$8	\$0	\$0	\$74
99-OTHER	\$21	\$0	MEAL ALLOWANCE	\$1	\$0	\$3	\$0	\$0	\$25
Sum	\$291,245	\$0		\$18,057	\$4,223	\$36,901	\$502	\$641	\$351,569

DEPARTMENT: COUNTY COURT-AT-LAW

					<u>TOTAL</u>				
	<u>SALARII</u>	<u> ES</u>		SOCIAL	MEDI	RETIRE	UNEM PLOY	WORK ERS	SALARY AND
EMPLOYEE TYPE	SALARY LIC	ENSES	POSITION	SECURITY		MENT	MENT		*

DEPARTMENT: COUNTY COURT-AT-LAW

				<u>BENEFITS</u>			<u>TOTAL</u>		
_		ARIES		SOCIAL		RETIRE	UNEM PLOY	WORK ERS	SALARY AND
EMPLOYEE TYPE	SALARY	LICENSES	POSITION	SECURITY	CARE	MENT	MENT	COMP	BENEFITS
1-ELECTED OFFICIAL	\$186,219	\$0	JUDGE	\$7,049	\$2,700	\$23,594	\$0	\$410	\$219,972
3-EMPLOYEE-FULL TIME	\$63,180	\$0	COURT REPORTER	\$3,917	\$916	\$8,005	\$145	\$139	\$76,303
4-EMPLOYEE-PART TIME	\$7,500	\$0	JURORS-PETIT	\$465	\$109	\$950	\$17	\$14	\$9,055
4-EMPLOYEE-PART TIME	\$2,102	\$0	BALIFF-PART-TIME	\$130	\$30	\$266	\$5	\$26	\$2,560
4-EMPLOYEE-PART TIME	\$1	\$0	EMPLOYEE	\$0	\$0	\$0	\$0	\$0	\$1
Sum	\$259,002	\$0		\$11,562	\$3,756	\$32,816	\$167	\$588	\$307,890

DEPARTMENT: COUNTY JUDGE

				<u>BENEFITS</u>				<u>TOTAL</u>		
		ARIES		SOCIAL		RETIRE	UNEM PLOY	WORK ERS	SALARY AND	
EMPLOYEE TYPE	SALARY	LICENSES	POSITION	SECURITY	CARE	MENT	MENT	COMP	BENEFITS	
1-ELECTED OFFICIAL	\$83,060	\$0	JUDGE	\$5,150	\$1,204	\$10,524	\$0	\$183	\$100,121	
3-EMPLOYEE-FULL TIME	\$46,865	\$0	OFFICE MANAGER	\$2,906	\$680	\$5,938	\$108	\$103	\$56,599	
5-EMPLOYEE-TEMPORARY	\$1	\$0	EMPLOYEE	\$0	\$0	\$0	\$0	\$0	\$1	
98-OTHER-ELECTED	\$7,700	\$0	AUTOMOBILE ALLOWANCE	\$477	\$112	\$976	\$0	\$17	\$9,282	
99-OTHER	\$1	\$0	MEAL ALLOWANCE	\$0	\$0	\$0	\$0	\$0	\$1	
Sum	\$137,627	\$0		\$8,533	\$1,996	\$17,437	\$108	\$303	\$166,004	

DEPARTMENT: COUNTY TAX COLLECTOR

				<u>BENEFITS</u>				<u>TOTAL</u>		
EMPLOYEE TYPE		<u>ARIES</u> LICENSES	POSITION	SOCIAL SECURITY		RETIRE MENT	UNEM PLOY MENT	ERS	SALARY AND BENEFITS	
1-ELECTED OFFICIAL	\$73,810	\$0	TAX COLLECTOR	\$4,576	\$1,070	\$9,352	\$0	\$162	\$88,970	
3-EMPLOYEE-FULL TIME	\$46,892	\$0	DEPUTY-CHIEF	\$2,907	\$680	\$5,941	\$108	\$103	\$56,631	
3-EMPLOYEE-FULL TIME	\$43,042	\$0	ADMINISTRATIVE DEPUTY	\$2,669	\$624	\$5,453	\$99	\$95	\$51,981	
3-EMPLOYEE-FULL TIME	\$43,042	\$0	ADMINISTRATIVE DEPUTY	\$2,669	\$624	\$5,453	\$99	\$95	\$51,981	
4-EMPLOYEE-PART TIME	\$7,146	\$0	EMPLOYEE	\$443	\$104	\$905	\$16	\$16	\$8,630	
5-EMPLOYEE-TEMPORARY	\$553	\$0	EMPLOYEE	\$34	\$8	\$0	\$1	\$1	\$598	
99-OTHER	\$1	\$0	MEAL ALLOWANCE	\$0	\$0	\$0	\$0	\$0	\$1	
Sum	\$214,485	\$0		\$13,298	\$3,110	\$27,105	\$324	\$472	\$258,794	

DEPARTMENT: COUNTY TREASURER

				<u>BENEFITS</u>				<u>TOTAL</u>		
	SAL	<u>ARIES</u>		SOCIAL	MEDI	RETIRE	UNEM PLOY	WORK ERS	SALARY AND	
EMPLOYEE TYPE	SALARY	LICENSES	POSITION	SECURITY	CARE	MENT	MENT	COMP	BENEFITS	
1-ELECTED OFFICIAL	\$72,827	\$0	TREASURER	\$4,515	\$1,056	\$9,227	\$0	\$160	\$87,786	
3-EMPLOYEE-FULL TIME	\$46,129	\$0	DEPUTY-CHIEF	\$2,860	\$669	\$5,844	\$106	\$101	\$55,709	
3-EMPLOYEE-FULL TIME	\$43,042	\$0	DEPUTY	\$2,669	\$624	\$5,453	\$99	\$95	\$51,981	
3-EMPLOYEE-FULL TIME	\$41,241	\$0	DEPUTY	\$2,557	\$598	\$5,225	\$95	\$91	\$49,807	
Sum	\$203,239	\$0		\$12,601	\$2,947	\$25,750	\$300	\$447	\$245,284	

DEPARTMENT: CRIMINAL DISTRICT ATTORNEY

				<u>BENEFITS</u>			<u>TOTAL</u>		
EMPLOYEE TYPE		<u>ARIES</u> LICENSES	POSITION	SOCIAL SECURITY		RETIRE MENT	UNEM PLOY MENT	WORK ERS COMP	AND
1-ELECTED OFFICIAL	\$10,815	\$0	DISTRICT ATTORNEY	\$671	\$157	\$1,370	\$0	\$24	\$13,036
3-EMPLOYEE-FULL TIME	\$103,162	\$0	ATTORNEY-FIRST ASSISTANT	\$6,396	\$1,496	\$13,071	\$237	\$227	\$124,588
3-EMPLOYEE-FULL TIME	\$88,844	\$0	ATTORNEY	\$5,508	\$1,288	\$11,256	\$204	\$195	\$107,297
3-EMPLOYEE-FULL TIME	\$82,664	\$0	ATTORNEY	\$5,125	\$1,199	\$10,473	\$190	\$182	\$99,833
3-EMPLOYEE-FULL TIME	\$63,036	\$0	INVESTIGATOR	\$3,908	\$914	\$7,987	\$145	\$769	\$76,759
3-EMPLOYEE-FULL TIME	\$53,079	\$0	VICTIMS ASSISTANCE COORDINATOR	\$3,291	\$770	\$6,725	\$122	\$117	\$64,103
3-EMPLOYEE-FULL TIME	\$46,126	\$0	SECRETARY LEGAL	\$2,860	\$669	\$5,844	\$106	\$101	\$55,707
3-EMPLOYEE-FULL TIME	\$44,923	\$0	SECRETARY LEGAL	\$2,785	\$651	\$5,692	\$103	\$99	\$54,254
3-EMPLOYEE-FULL TIME	\$44,923	\$0	SECRETARY LEGAL	\$2,785	\$651	\$5,692	\$103	\$99	\$54,254
3-EMPLOYEE-FULL TIME	\$44,923	\$0	SECRETARY LEGAL	\$2,785	\$651	\$5,692	\$103	\$99	\$54,254
3-EMPLOYEE-FULL TIME	\$44,923	\$0	SECRETARY LEGAL	\$2,785	\$651	\$5,692	\$103	\$99	\$54,254
99-OTHER	\$9,120	\$0	LONGEVITY PAY (PAID BY STATE)	\$565	\$132	\$1,156	\$21	\$20	\$11,014
99-OTHER	\$1,763	\$0	VACATION PAY ON TERMINATION	\$109	\$26	\$223	\$4	\$4	\$2,129
99-OTHER	\$607	\$0	OVERTIME-BASE PAY	\$38	\$9	\$77	\$1	\$1	\$733
99-OTHER	\$400	\$0	MEAL ALLOWANCE	\$25	\$6	\$51	\$1	\$1	\$483
99-OTHER	\$28	\$0	COMPENSATORY TIME PAY	\$2	\$0	\$4	\$0	\$0	\$34
99-OTHER	\$1	\$0	ADDITIONAL PAY-REGULAR RATE	\$0	\$0	\$0	\$0	\$0	\$1
99-OTHER	\$1	\$0	OVERTIME-PREMIUM PAY	\$0	\$0	\$0	\$0	\$0	\$1
Sum	\$639,339	\$0		\$39,639	\$9,270	\$81,004	\$1,446	\$2,037	\$772,736

DEPARTMENT: DISTRICT CLERK

				<u>BENEFITS</u>					<u>TOTAL</u>
EMPLOYEE TYPE		A <i>RIES</i> LICENSES	POSITION	SOCIAL SECURITY		RETIRE MENT	PLOY	WORK ERS	AND
EMILOTEETTE				SECURITI	CARE	MILINI	MENT	COMP	
1-ELECTED OFFICIAL	\$72,827	\$0	DISTRICT CLERK	\$4,515	\$1,056	\$9,227	\$0	\$160	\$87,786
3-EMPLOYEE-FULL TIME	\$46,865	\$0	DEPUTY-CHIEF	\$2,906	\$680	\$5,938	\$108	\$103	\$56,599
3-EMPLOYEE-FULL TIME	\$43,084	\$0	DEPUTY - CHILD SUPPORT	\$2,671	\$625	\$5,459	\$99	\$95	\$52,032
3-EMPLOYEE-FULL TIME	\$38,061	\$0	DEPUTY - CHILD SUPPORT	\$2,360	\$552	\$4,822	\$88	\$84	\$45,966
3-EMPLOYEE-FULL TIME	\$36,542	\$0	DEPUTY	\$2,266	\$530	\$4,630	\$84	\$80	\$44,132
3-EMPLOYEE-FULL TIME	\$36,542	\$0	DEPUTY	\$2,266	\$530	\$4,630	\$84	\$80	\$44,132
5-EMPLOYEE-TEMPORARY	\$5,204	\$0	EMPLOYEE	\$323	\$75	\$0	\$12	\$11	\$5,626
99-OTHER	\$1,784	\$0	VACATION PAY ON TERMINATION	\$111	\$26	\$226	\$4	\$4	\$2,155
Sum	\$280,909	\$0		\$17,416	\$4,073	\$34,932	\$479	\$618	\$338,427

DEPARTMENT: DISTRICT COURT

				<u>BENEFITS</u>				<u>TOTAL</u>		
	SAL	ARIES		SOCIAL	MEDI	RETIRE	UNEM PLOY	WORK ERS	SALARY AND	
EMPLOYEE TYPE	SALARY	LICENSES	POSITION	SECURITY	CARE	MENT	MENT	COMP	BENEFITS	
4-EMPLOYEE-PART TIME	\$12,524	\$0	BALIFF-PART-TIME	\$776	\$182	\$1,587	\$29	\$153	\$15,250	
4-EMPLOYEE-PART TIME	\$12,500	\$0	JURORS-PETIT	\$775	\$181	\$1,584	\$29	\$23	\$15,091	
4-EMPLOYEE-PART TIME	\$3,750	\$0	JURORS-GRAND	\$233	\$54	\$475	\$9	\$7	\$4,527	
4-EMPLOYEE-PART TIME	\$180	\$0	JURY COMMISSIONERS	\$11	\$3	\$23	\$0	\$0	\$217	
5-EMPLOYEE-TEMPORARY	\$1	\$0	BALIFF	\$0	\$0	\$0	\$0	\$0	\$1	
99-OTHER	\$500	\$0	MEAL ALLOWANCE	\$31	\$7	\$63	\$1	\$1	\$604	
Sum	\$29,455	\$0		\$1,826	\$427	\$3,732	\$68	\$183	\$35,691	

DEPARTMENT: *ELECTIONS*

				<u>BENEFITS</u>				<u>TOTAL</u>		
EMPLOYEE TYPE	SALARY	A <i>RIES</i> LICENSES	POSITION	SOCIAL SECURITY		RETIRE MENT	PLOY	WORK ERS	AND	
EMPLOTEE TIPE	SALAKI	LICENSES	POSITION	SECURITI	CARE	IVIEINI	MENT	COMP	BENEFITS	
2-APPOINTED OFFICIAL	\$55,962	\$0	ADMINSTRATOR	\$3,470	\$811	\$7,090	\$129	\$123	\$67,585	
3-EMPLOYEE-FULL TIME	\$40,247	\$0	ELECTIONS-ASSISTANT	\$2,495	\$584	\$5,099	\$93	\$89	\$48,607	
4-EMPLOYEE-PART TIME	\$54,250	\$0	EMPLOYEE	\$3,364	\$787	\$6,873	\$125	\$98	\$65,496	
4-EMPLOYEE-PART TIME	\$11,614	\$0	JUDGES/CLERKS-ELECTION	\$720	\$168	\$1,471	\$27	\$21	\$14,022	
5-EMPLOYEE-TEMPORARY	\$7,153	\$0	EMPLOYEE	\$443	\$104	\$0	\$16	\$13	\$7,730	

DEPARTMENT: ELECTIONS

						<u>TOTAL</u>			
	SAL	<u>ARIES</u>		SOCIAL		RETIRE	UNEM PLOY	WORK ERS	SALARY AND
EMPLOYEE TYPE	SALARY	LICENSES	POSITION	SECURITY	CARE	MENT	MENT	COMP	BENEFITS
99-OTHER	\$775	\$0	OVERTIME-BASE PAY	\$48	\$11	\$98	\$2	\$1	\$936
99-OTHER	\$414	\$0	OVERTIME-PREMIUM PAY	\$26	\$6	\$52	\$1	\$0	\$499
99-OTHER	\$12	\$0	MEAL ALLOWANCE	\$1	\$0	\$2	\$0	\$0	\$14
Sum	\$170,427	\$0		\$10,566	\$2,471	\$20,687	\$392	\$345	\$204,888

DEPARTMENT: EMERGENCY MANAGEMENT

					<u>TOTAL</u>				
	SAL	ARIES		SOCIAL	MEDI	RETIRE	UNEM PLOY	WORK ERS	SALARY AND
EMPLOYEE TYPE	SALARY	LICENSES	POSITION	SECURITY	CARE	MENT	MENT	COMP	BENEFITS
2-APPOINTED OFFICIAL	\$54,554	\$0	ADMINISTRATOR	\$3,382	\$791	\$6,912	\$125	\$333	\$66,098
3-EMPLOYEE-FULL TIME	\$43,314	\$0	OFFICE MANAGER	\$2,685	\$628	\$5,488	\$100	\$95	\$52,310
Sum	\$97,868	\$0		\$6,068	\$1,419	\$12,400	\$225	\$428	\$118,407

DEPARTMENT: EMERGENCY MEDICAL SERVICES

					<u>BENEFITS</u>				<u>TOTAL</u>
		<u>ARIES</u>		SOCIAL		RETIRE	UNEM PLOY	WORK ERS	SALARY AND
EMPLOYEE TYPE	SALARY	LICENSES	POSITION	SECURITY	CARE	MENT	MENT	COMP	BENEFITS
2-APPOINTED OFFICIAL	\$83,605	\$0	DIRECTOR	\$5,184	\$1,212	\$10,593	\$192	\$886	\$101,672
3-EMPLOYEE-FULL TIME	\$79,094	\$0	DIRECTOR-ASSISTANT	\$4,904	\$1,147	\$10,021	\$182	\$838	\$96,186
3-EMPLOYEE-FULL TIME	\$47,541	\$1,500	SUPERVISOR	\$3,041	\$711	\$6,213	\$113	\$520	\$59,638
3-EMPLOYEE-FULL TIME	\$47,541	\$1,500	SUPERVISOR	\$3,041	\$711	\$6,213	\$113	\$520	\$59,638
3-EMPLOYEE-FULL TIME	\$47,541	\$1,500	SUPERVISOR	\$3,041	\$711	\$6,213	\$113	\$520	\$59,638
3-EMPLOYEE-FULL TIME	\$44,585	\$0	ADMINISTRATIVE ASSISTANT	\$2,764	\$646	\$5,649	\$103	\$98	\$53,845
3-EMPLOYEE-FULL TIME	\$42,872	\$1,500	CREW LEADER	\$2,751	\$643	\$5,622	\$102	\$470	\$53,960
3-EMPLOYEE-FULL TIME	\$42,872	\$1,500	CREW LEADER	\$2,751	\$643	\$5,622	\$102	\$470	\$53,960
3-EMPLOYEE-FULL TIME	\$42,872	\$1,500	CREW LEADER	\$2,751	\$643	\$5,622	\$102	\$470	\$53,960
3-EMPLOYEE-FULL TIME	\$41,580	\$1,500	PARAMEDIC	\$2,671	\$625	\$5,458	\$99	\$457	\$52,390
3-EMPLOYEE-FULL TIME	\$41,580	\$300	PARAMEDIC	\$2,597	\$607	\$5,306	\$96	\$444	\$50,930
3-EMPLOYEE-FULL TIME	\$41,580	\$1,500	PARAMEDIC	\$2,671	\$625	\$5,458	\$99	\$457	\$52,390
3-EMPLOYEE-FULL TIME	\$41,580	\$1,500	PARAMEDIC	\$2,671	\$625	\$5,458	\$99	\$457	\$52,390
3-EMPLOYEE-FULL TIME	\$41,580	\$1,500	PARAMEDIC	\$2,671	\$625	\$5,458	\$99	\$457	\$52,390

DEPARTMENT: EMERGENCY MEDICAL SERVICES

				BENEFITS					<u>TOTAL</u>
	SAL	<u>ARIES</u>		SOCIAL	MFDI	RETIRE		WORK	SALARY
EMPLOYEE TYPE	SALARY	LICENSES	POSITION	SECURITY		MENT	PLOY MENT	ERS COMP	AND BENEFITS
3-EMPLOYEE-FULL TIME	\$41,580	\$1,500	PARAMEDIC	\$2,671	\$625	\$5,458	\$99	\$457	\$52,390
3-EMPLOYEE-FULL TIME	\$41,580	\$1,500	PARAMEDIC	\$2,671	\$625	\$5,458	\$99	\$457	\$52,390
3-EMPLOYEE-FULL TIME	\$41,580	\$1,500	PARAMEDIC	\$2,671	\$625	\$5,458	\$99	\$457	\$52,390
3-EMPLOYEE-FULL TIME	\$41,580	\$1,500	PARAMEDIC	\$2,671	\$625	\$5,458	\$99	\$457	\$52,390
3-EMPLOYEE-FULL TIME	\$41,580	\$300	PARAMEDIC	\$2,597	\$607	\$5,306	\$96	\$444	\$50,930
3-EMPLOYEE-FULL TIME	\$41,580	\$1,500	PARAMEDIC	\$2,671	\$625	\$5,458	\$99	\$457	\$52,390
3-EMPLOYEE-FULL TIME	\$41,580	\$1,500	PARAMEDIC	\$2,671	\$625	\$5,458	\$99	\$457	\$52,390
3-EMPLOYEE-FULL TIME	\$41,580	\$1,500	PARAMEDIC	\$2,671	\$625	\$5,458	\$99	\$457	\$52,390
3-EMPLOYEE-FULL TIME	\$41,580	\$1,500	PARAMEDIC	\$2,671	\$625	\$5,458	\$99	\$457	\$52,390
3-EMPLOYEE-FULL TIME	\$41,580	\$1,500	PARAMEDIC	\$2,671	\$625	\$5,458	\$99	\$457	\$52,390
3-EMPLOYEE-FULL TIME	\$41,580	\$1,500	PARAMEDIC	\$2,671	\$625	\$5,458	\$99	\$457	\$52,390
3-EMPLOYEE-FULL TIME	\$41,580	\$1,500	PARAMEDIC	\$2,671	\$625	\$5,458	\$99	\$457	\$52,390
3-EMPLOYEE-FULL TIME	\$41,580	\$300	PARAMEDIC	\$2,597	\$607	\$5,306	\$96	\$444	\$50,930
3-EMPLOYEE-FULL TIME	\$41,580	\$300	PARAMEDIC	\$2,597	\$607	\$5,306	\$96	\$444	\$50,930
3-EMPLOYEE-FULL TIME	\$41,580	\$1,500	PARAMEDIC	\$2,671	\$625	\$5,458	\$99	\$457	\$52,390
3-EMPLOYEE-FULL TIME	\$41,580	\$300	PARAMEDIC	\$2,597	\$607	\$5,306	\$96	\$444	\$50,930
3-EMPLOYEE-FULL TIME	\$1	\$0	EMERGENCY MEDICAL TECHNICIAN	\$0	\$0	\$0	\$0	\$0	\$1
4-EMPLOYEE-PART TIME	\$1	\$0	EMPLOYEE	\$0	\$0	\$0	\$0	\$0	\$1
5-EMPLOYEE-TEMPORARY	\$137,943	\$0	EMPLOYEE	\$7,049	\$2,000	\$0	\$317	\$1,462	\$148,772
99-OTHER	\$656,380	\$0	OVERTIME-BASE PAY	\$40,696	\$9,518	\$83,163	\$1,510	\$6,958	\$798,224
99-OTHER	\$328,188	\$0	OVERTIME-PREMIUM PAY	\$20,348	\$4,759	\$41,581	\$755	\$0	\$395,631
99-OTHER	\$75,000	\$0	EMS LONG-DISTANCE TRANSFER STIPEND	\$4,650	\$1,088	\$9,503	\$173	\$795	\$91,208
99-OTHER	\$63,510	\$0	SALARY ON CALL	\$3,938	\$921	\$8,047	\$146	\$673	\$77,235
99-OTHER	\$43,084	\$0	ADDITIONAL PAY-REGULAR RATE	\$2,671	\$625	\$5,459	\$99	\$457	\$52,394
99-OTHER	\$8,760	\$0	SALARY ON CALL-ADMINISTRATION	\$543	\$127	\$1,110	\$20	\$93	\$10,653
99-OTHER	\$1	\$0	MEAL ALLOWANCE	\$0	\$0	\$0	\$0	\$0	\$1
99-OTHER	\$1	\$0	VACATION PAY ON TERMINATION	\$0	\$0	\$0	\$0	\$0	\$1
Sum	\$2,664,571	\$34,500		\$165,839	\$39,137	\$324,495	\$6,208	\$24,757	\$3,259,506

DEPARTMENT: EXTENSION SERVICE

					BE	ENEFITS	_		<u>TOTAL</u>
EMPLOYEE TYPE		<u>ARIES</u> LICENSES	POSITION	SOCIAL SECURITY		RETIRE MENT	UNEM PLOY MENT	WORK ERS COMP	SALARY AND BENEFITS
2-APPOINTED OFFICIAL	\$25,153	\$0	4-H/YOUTH AGENT	\$1,559	\$365	\$3,187	\$58	\$0	\$30,321
2-APPOINTED OFFICIAL	\$25,153	\$0	CEAFCS AGENT	\$1,559	\$365	\$3,187	\$58	\$0	\$30,321
2-APPOINTED OFFICIAL	\$25,153	\$0	COUNTY AGENT	\$1,559	\$365	\$3,187	\$58	\$0	\$30,321
2-APPOINTED OFFICIAL	\$25,153	\$0	MARINE AGENT	\$1,559	\$365	\$3,187	\$58	\$0	\$30,321
3-EMPLOYEE-FULL TIME	\$46,865	\$0	OFFICE MANAGER	\$2,906	\$680	\$5,938	\$108	\$103	\$56,599
5-EMPLOYEE-TEMPORARY	\$1	\$0	EMPLOYEE	\$0	\$0	\$0	\$0	\$0	\$1
99-OTHER	\$184	\$0	MEAL ALLOWANCE	\$11	\$3	\$23	\$0	\$0	\$222
Sum	\$147,660	\$0		\$9,155	\$2,141	\$18,708	\$340	\$104	\$178,108
DEPARTMENT: HU	MAN RESO	OURCES							
					<u>BENEFITS</u>				<u>TOTAL</u>
EMDLOVEE TYPE		ARIES	DOCUTION	SOCIAL SECURITY		RETIRE	PLOY	WORK ERS	SALARY AND
2-APPOINTED OFFICIAL	\$53,640	\$0	POSITION HUMAN RELATIONS OFFICER	\$3,326	\$778	MENT \$6,796	MENT \$123	COMP \$118	BENEFITS \$64,781
	, ,		HUMAN RELATIONS OFFICER	. ,					
Sum	\$53,640	\$0		\$3,326	\$778	\$6,796	\$123	\$118	\$64,781
DEPARTMENT: INF	ORMATIO	N TECHNOI	LOGY	T				ı	
					<u>BE</u>	<u>ENEFITS</u>		WODE	TOTAL
	SAL	<u>ARIES</u>		SOCIAL	MEDI	RETIRE	PLOY	WORK ERS	SALARY AND
EMPLOYEE TYPE	SALARY	LICENSES	POSITION	SECURITY	CARE	MENT	MENT		BENEFITS
2-APPOINTED OFFICIAL	\$70,657	\$0	IT COORDINATOR	\$4,381	\$1,025	\$8,952	\$163	\$155	\$85,332
3-EMPLOYEE-FULL TIME	\$43,739	\$0	NETWORK TECHNICIAN	\$2,712	\$634	\$5,542	\$101	\$96	\$52,824
3-EMPLOYEE-FULL TIME	\$39,655	\$0	TECHNICIAN	\$2,459	\$575	\$5,024	\$91	\$87	\$47,891
4-EMPLOYEE-PART TIME	\$19,483	\$0	EMPLOYEE	\$1,208	\$283	\$2,468	\$45	\$43	\$23,530
									\$2,898
99-OTHER	\$2,400	\$0	AUTOMOBILE ALLOWANCE	\$149	\$35	\$304	\$6	\$5	Ψ2,676
	\$2,400 \$175,934	\$0 \$0	AUTOMOBILE ALLOWANCE	\$149 \$10,908	\$35 \$2,551	\$304 \$22,291	\$6 \$405	\$5 \$387	\$212,475
99-OTHER	\$175,934		AUTOMOBILE ALLOWANCE			<u> </u>			
99-OTHER Sum	\$175,934		AUTOMOBILE ALLOWANCE		\$2,551	<u> </u>	\$405	\$387	\$212,475 TOTAL
99-OTHER Sum	\$175,934 L SAL	\$0 ARIES	AUTOMOBILE ALLOWANCE POSITION		\$2,551 BE MEDI	\$22,291 ENEFITS RETIRE	\$405 UNEM PLOY	\$387 WORK ERS	\$212,475

DEPARTMENT: JAIL

					<u>BENEFITS</u>				<u>TOTAL</u>
		ARIES		SOCIAL		RETIRE	PLOY	WORK ERS	SALARY AND
EMPLOYEE TYPE	-	LICENSES	POSITION	SECURITY	CARE	MENT	MENT	COMP	BENEFITS
3-EMPLOYEE-FULL TIME	\$57,931	\$0	ADMINISTRATOR	\$3,592	\$840	\$7,340	\$133	\$707	\$70,543
3-EMPLOYEE-FULL TIME	\$51,544	\$0	DEPUTY JAILER	\$3,196	\$747	\$6,531	\$119	\$629	\$62,765
3-EMPLOYEE-FULL TIME	\$51,544	\$0	DEPUTY JAILER	\$3,196	\$747	\$6,531	\$119	\$629	\$62,765
3-EMPLOYEE-FULL TIME	\$51,544	\$0	DEPUTY JAILER	\$3,196	\$747	\$6,531	\$119	\$629	\$62,765
3-EMPLOYEE-FULL TIME	\$51,544	\$0	DEPUTY JAILER	\$3,196	\$747	\$6,531	\$119	\$629	\$62,765
3-EMPLOYEE-FULL TIME	\$51,544	\$0	DEPUTY JAILER	\$3,196	\$747	\$6,531	\$119	\$629	\$62,765
3-EMPLOYEE-FULL TIME	\$51,498	\$0	ASSISTANT JAIL ADMINISTRATOR	\$3,193	\$747	\$6,525	\$118	\$628	\$62,709
3-EMPLOYEE-FULL TIME	\$50,438	\$0	SERGEANT	\$3,127	\$731	\$6,391	\$116	\$615	\$61,418
3-EMPLOYEE-FULL TIME	\$50,438	\$0	SERGEANT	\$3,127	\$731	\$6,391	\$116	\$615	\$61,418
3-EMPLOYEE-FULL TIME	\$50,438	\$0	SERGEANT	\$3,127	\$731	\$6,391	\$116	\$615	\$61,418
3-EMPLOYEE-FULL TIME	\$50,438	\$0	SERGEANT	\$3,127	\$731	\$6,391	\$116	\$615	\$61,418
3-EMPLOYEE-FULL TIME	\$48,952	\$0	COOK-JAILER LICENSE	\$3,035	\$710	\$6,202	\$113	\$597	\$59,609
3-EMPLOYEE-FULL TIME	\$48,952	\$0	COOK-JAILER LICENSE	\$3,035	\$710	\$6,202	\$113	\$597	\$59,609
3-EMPLOYEE-FULL TIME	\$48,952	\$0	JAILER	\$3,035	\$710	\$6,202	\$113	\$597	\$59,609
3-EMPLOYEE-FULL TIME	\$48,952	\$0	JAILER	\$3,035	\$710	\$6,202	\$113	\$597	\$59,609
3-EMPLOYEE-FULL TIME	\$48,952	\$0	JAILER	\$3,035	\$710	\$6,202	\$113	\$597	\$59,609
3-EMPLOYEE-FULL TIME	\$48,952	\$0	JAILER	\$3,035	\$710	\$6,202	\$113	\$597	\$59,609
3-EMPLOYEE-FULL TIME	\$48,952	\$0	JAILER	\$3,035	\$710	\$6,202	\$113	\$597	\$59,609
3-EMPLOYEE-FULL TIME	\$48,952	\$0	JAILER	\$3,035	\$710	\$6,202	\$113	\$597	\$59,609
3-EMPLOYEE-FULL TIME	\$48,952	\$0	JAILER	\$3,035	\$710	\$6,202	\$113	\$597	\$59,609
3-EMPLOYEE-FULL TIME	\$48,952	\$0	JAILER	\$3,035	\$710	\$6,202	\$113	\$597	\$59,609
3-EMPLOYEE-FULL TIME	\$48,952	\$0	JAILER	\$3,035	\$710	\$6,202	\$113	\$597	\$59,609
3-EMPLOYEE-FULL TIME	\$48,952	\$0	JAILER	\$3,035	\$710	\$6,202	\$113	\$597	\$59,609
3-EMPLOYEE-FULL TIME	\$48,952	\$0	JAILER	\$3,035	\$710	\$6,202	\$113	\$597	\$59,609
3-EMPLOYEE-FULL TIME	\$48,952	\$0	JAILER	\$3,035	\$710	\$6,202	\$113	\$597	\$59,609
3-EMPLOYEE-FULL TIME	\$48,952	\$0	JAILER	\$3,035	\$710	\$6,202	\$113	\$597	\$59,609
3-EMPLOYEE-FULL TIME	\$48,952	\$0	JAILER	\$3,035	\$710	\$6,202	\$113	\$597	\$59,609
3-EMPLOYEE-FULL TIME	\$48,952	\$0	JAILER	\$3,035	\$710	\$6,202	\$113	\$597	\$59,609
3-EMPLOYEE-FULL TIME	\$48,952	\$0	JAILER	\$3,035	\$710	\$6,202	\$113	\$597	\$59,609
3-EMPLOYEE-FULL TIME	\$48,952	\$0	JAILER	\$3,035	\$710	\$6,202	\$113	\$597	\$59,609
	1							l	

DEPARTMENT: JAIL

					<u>BENEFITS</u>			<u>TOTAL</u>	
		<u>ARIES</u>		SOCIAL		RETIRE	UNEM PLOY	WORK ERS	SALARY AND
EMPLOYEE TYPE	SALARY	LICENSES	POSITION	SECURITY	CARE	MENT	MENT	COMP	BENEFITS
3-EMPLOYEE-FULL TIME	\$48,952	\$0	JAILER	\$3,035	\$710	\$6,202	\$113	\$597	\$59,609
3-EMPLOYEE-FULL TIME	\$48,952	\$0	JAILER	\$3,035	\$710	\$6,202	\$113	\$597	\$59,609
3-EMPLOYEE-FULL TIME	\$48,952	\$0	JAILER	\$3,035	\$710	\$6,202	\$113	\$597	\$59,609
3-EMPLOYEE-FULL TIME	\$48,952	\$0	JAILER	\$3,035	\$710	\$6,202	\$113	\$597	\$59,609
3-EMPLOYEE-FULL TIME	\$48,952	\$0	JAILER	\$3,035	\$710	\$6,202	\$113	\$597	\$59,609
3-EMPLOYEE-FULL TIME	\$1	\$0	JAILER	\$0	\$0	\$0	\$0	\$0	\$1
4-EMPLOYEE-PART TIME	\$1	\$0	EMPLOYEE	\$0	\$0	\$0	\$0	\$0	\$1
5-EMPLOYEE-TEMPORARY	\$1	\$0	EMPLOYEE	\$0	\$0	\$0	\$0	\$0	\$1
99-OTHER	\$44,460	\$0	ADDITIONAL PAY-REGULAR RATE	\$2,757	\$645	\$5,633	\$102	\$542	\$54,139
99-OTHER	\$8,794	\$0	OVERTIME-BASE PAY	\$545	\$128	\$1,114	\$20	\$107	\$10,708
99-OTHER	\$3,885	\$0	OVERTIME-PREMIUM PAY	\$241	\$56	\$492	\$9	\$0	\$4,683
99-OTHER	\$900	\$0	VACATION PAY ON TERMINATION	\$56	\$13	\$114	\$2	\$11	\$1,096
99-OTHER	\$559	\$0	COMPENSATORY TIME PAY	\$35	\$8	\$71	\$1	\$7	\$681
99-OTHER	\$81	\$0	MEAL ALLOWANCE	\$5	\$1	\$10	\$0	\$1	\$99
Sum	\$1,802,428	\$0		\$111,751	\$26,135	\$228,367	\$4,146	\$21,942	\$2,194,769

DEPARTMENT: JUSTICE OF PEACE-GENERAL

					<u>BE</u>		<u>TOTAL</u>		
	SAL	ARIES		SOCIAL	MEDI	RETIRE	UNEM PLOY	WORK ERS	SALARY AND
EMPLOYEE TYPE	SALARY	LICENSES	POSITION	SECURITY	CARE	MENT	MENT	COMP	BENEFITS
4-EMPLOYEE-PART TIME	\$1,000	\$0	JURORS-PETIT	\$62	\$15	\$127	\$2	\$2	\$1,207
Sum	\$1,000	\$0		\$62	\$15	\$127	\$2	\$2	\$1,207

DEPARTMENT: JUSTICE OF PEACE-PRECINCT #1

				<u>BENEFITS</u>							
	SAL	<u>ARIES</u>		SOCIAL		RETIRE	UNEM PLOY	WORK ERS	SALARY AND		
EMPLOYEE TYPE	SALARY	LICENSES	POSITION	SECURITY	CARE	MENT	MENT	COMP	BENEFITS		
1-ELECTED OFFICIAL	\$44,287	\$0	JUSTICE OF PEACE	\$2,746	\$642	\$5,611	\$0	\$97	\$53,383		
3-EMPLOYEE-FULL TIME	\$39,655	\$0	CLERK-JP COURT	\$2,459	\$575	\$5,024	\$91	\$87	\$47,891		
5-EMPLOYEE-TEMPORARY	\$1	\$0	EMPLOYEE	\$0	\$0	\$0	\$0	\$0	\$1		
6-EMPLOYEE-PART TIME-P	\$12,785	\$0	CLERK-JP COURT-PART-TIME	\$793	\$185	\$1,620	\$29	\$28	\$15,440		

DEPARTMENT: JUSTICE OF PEACE-PRECINCT #1

<u>BENEFITS</u>								<u>TOTAL</u>	
EMDLOVEE TYPE	-	ARIES	DOCUTION	SOCIAL		RETIRE	UNEM PLOY	WORK ERS	AND
EMPLOYEE TYPE	SALARY	LICENSES	POSITION	SECURITY	CARE	MENT	MENT	COMP	BENEFITS
98-OTHER-ELECTED	\$6,200	\$0	AUTOMOBILE ALLOWANCE	\$384	\$90	\$786	\$0	\$14	\$7,473
99-OTHER	\$36	\$0	MEAL ALLOWANCE	\$2	\$1	\$5	\$0	\$0	\$43
99-OTHER	\$5	\$0	OVERTIME-BASE PAY	\$0	\$0	\$1	\$0	\$0	\$6
99-OTHER	\$3	\$0	OVERTIME-PREMIUM PAY	\$0	\$0	\$0	\$0	\$0	\$4
Sum	\$102,972	\$0		\$6,384	\$1,493	\$13,046	\$121	\$227	\$124,243

DEPARTMENT: JUSTICE OF PEACE-PRECINCT #2

					<u>BENEFITS</u>					
EMPLOYEE TYPE	<u>SALA</u> SALARY	<u>ARIES</u> LICENSES	POSITION	SOCIAL SECURITY		RETIRE MENT	UNEM PLOY MENT	WORK ERS COMP	AND	
1-ELECTED OFFICIAL	\$44,287	\$0	JUSTICE OF PEACE	\$2,746	\$642	\$5,611	\$0	\$97	\$53,383	
3-EMPLOYEE-FULL TIME	\$39,655	\$0	CLERK-JP COURT	\$2,459	\$575	\$5,024	\$91	\$87	\$47,891	
5-EMPLOYEE-TEMPORARY	\$1	\$0	EMPLOYEE	\$0	\$0	\$0	\$0	\$0	\$1	
6-EMPLOYEE-PART TIME-P	\$12,785	\$0	CLERK-JP COURT-PART-TIME	\$793	\$185	\$1,620	\$29	\$28	\$15,440	
98-OTHER-ELECTED	\$6,200	\$0	AUTOMOBILE ALLOWANCE	\$384	\$90	\$786	\$0	\$14	\$7,473	
Sum	\$102,928	\$0		\$6,382	\$1,492	\$13,041	\$121	\$226	\$124,190	

DEPARTMENT: JUSTICE OF PEACE-PRECINCT #3

				<u>BENEFITS</u>					<u>TOTAL</u>
	SAL	<u>ARIES</u>		SOCIAL	MEDI	RETIRE	UNEM PLOY	WORK ERS	SALARY AND
EMPLOYEE TYPE	SALARY	LICENSES	POSITION	SECURITY	CARE	MENT	MENT	COMP	BENEFITS
1-ELECTED OFFICIAL	\$44,287	\$0	JUSTICE OF PEACE	\$2,746	\$642	\$5,611	\$0	\$97	\$53,383
3-EMPLOYEE-FULL TIME	\$39,655	\$0	CLERK-JP COURT	\$2,459	\$575	\$5,024	\$91	\$87	\$47,891
98-OTHER-ELECTED	\$6,200	\$0	AUTOMOBILE ALLOWANCE	\$384	\$90	\$786	\$0	\$14	\$7,473
Sum	\$90,142	\$0		\$5,589	\$1,307	\$11,421	\$91	\$198	\$108,748

DEPARTMENT: JUSTICE OF PEACE-PRECINCT #4

					<u>BE</u>	EFITS TO			
	SAL	<u>ARIES</u>		SOCIAL	MEDI	RETIRE	UNEM PLOY	WORK ERS	SALARY AND
EMPLOYEE TYPE	SALARY	LICENSES	POSITION	SECURITY		MENT	MENT		BENEFITS
1-ELECTED OFFICIAL	\$44,287	\$0	JUSTICE OF PEACE	\$2,746	\$642	\$5,611	\$0	\$97	\$53,383

DEPARTMENT: JUSTICE OF PEACE-PRECINCT #4

				<u>BENEFITS</u>				<u>TOTA</u>		
EMPLOYEE TYPE		A <i>RIES</i> LICENSES	POSITION	SOCIAL SECURITY		RETIRE MENT	UNEM PLOY MENT	WORK ERS COMP	SALARY AND BENEFITS	
			EMPLOYEE							
5-EMPLOYEE-TEMPORARY	\$4,608	\$0	EMPLOYEE	\$286	\$67	\$0	\$11	\$10	\$4,981	
6-EMPLOYEE-PART TIME-P	\$20,956	\$0	CLERK-JP COURT-PART-TIME	\$1,299	\$304	\$2,655	\$48	\$46	\$25,309	
98-OTHER-ELECTED	\$6,200	\$0	AUTOMOBILE ALLOWANCE	\$384	\$90	\$786	\$0	\$14	\$7,473	
Sum	\$76,051	\$0		\$4,715	\$1,103	\$9,052	\$59	\$167	\$91,147	

DEPARTMENT: JUSTICE OF PEACE-PRECINCT #5

				<u>BENEFITS</u>				<u>TOTAL</u>		
	SAL	ARIES		SOCIAL	MEDI	RETIRE	UNEM PLOY	WORK ERS	SALARY AND	
EMPLOYEE TYPE	SALARY	LICENSES	POSITION	SECURITY	CARE	MENT	MENT	COMP	BENEFITS	
1-ELECTED OFFICIAL	\$44,287	\$0	JUSTICE OF PEACE	\$2,746	\$642	\$5,611	\$0	\$97	\$53,383	
6-EMPLOYEE-PART TIME-F	\$16,063	\$0	CLERK-JP COURT-PART-TIME	\$996	\$233	\$2,035	\$37	\$35	\$19,399	
98-OTHER-ELECTED	\$6,200	\$0	AUTOMOBILE ALLOWANCE	\$384	\$90	\$786	\$0	\$14	\$7,473	
Sum	\$66,550	\$0		\$4,126	\$965	\$8,432	\$37	\$146	\$80,256	

DEPARTMENT: JUVENILE CASE MANAGER FUND

			<u>BENEFITS</u>					<u>TOTAL</u>	
	SAL	ARIES		SOCIAL	MEDI	RETIRE		WORK ERS	SALARY AND
EMPLOYEE TYPE	SALARY	LICENSES	POSITION	SECURITY	CARE	MENT	MENT	COMP	BENEFITS
2-APPOINTED OFFICIAL	\$4,001	\$0	JUVENILE CASE MANAGER	\$248	\$58	\$507	\$9	\$9	\$4,831
Sum	\$4,001	\$0		\$248	\$58	\$507	\$9	\$9	\$4,831

DEPARTMENT: JUVENILE COURT

				<u>BENEFITS</u>				<u>TOTAL</u>	
	SAL	ARIES		SOCIAL	MEDI	RETIRE	UNEM PLOY	WORK ERS	SALARY AND
EMPLOYEE TYPE	SALARY	LICENSES	POSITION	SECURITY	CARE	MENT	MENT	COMP	BENEFITS
1-ELECTED OFFICIAL	\$5,205	\$0	COUNTY COURT-AT-LAW JUDGE	\$323	\$75	\$659	\$0	\$11	\$6,274
1-ELECTED OFFICIAL	\$5,205	\$0	COUNTY JUDGE	\$323	\$75	\$659	\$0	\$11	\$6,274
1-ELECTED OFFICIAL	\$2,298	\$0	COUNTY CLERK	\$142	\$33	\$291	\$0	\$5	\$2,770
Sum	\$12,707	\$0		\$788	\$184	\$1,610	\$0	\$28	\$15,317

DEPARTMENT: JUVENILE PROBATION

				<u>BENEFITS</u>					<u>TOTAL</u>
EMPLOYEE TYPE			POSITION	SOCIAL SECURITY		RETIRE MENT	UNEM PLOY MENT	WORK ERS COMP	AND
3-EMPLOYEE-FULL TIME	\$66,290	\$0	PROBATION OFFICER-CHIEF	\$4,110	\$961	\$8,399	\$152	\$404	\$80,317
3-EMPLOYEE-FULL TIME	\$55,170	\$0	PROBATION OFFICER	\$3,421	\$800	\$6,990	\$127	\$337	\$66,844
3-EMPLOYEE-FULL TIME	\$46,865	\$0	OFFICE MANAGER	\$2,906	\$680	\$5,938	\$108	\$103	\$56,599
3-EMPLOYEE-FULL TIME	\$46,865	\$0	PROBATION OFFICER 1	\$2,906	\$680	\$5,938	\$108	\$286	\$56,782
4-EMPLOYEE-PART TIME	\$1	\$0	EMPLOYEE	\$0	\$0	\$0	\$0	\$0	\$1
5-EMPLOYEE-TEMPORARY	Y \$1	\$0	EMPLOYEE	\$0	\$0	\$0	\$0	\$0	\$1
99-OTHER	\$1,524	\$0	VACATION PAY ON TERMINATION	\$94	\$22	\$193	\$4	\$9	\$1,846
Sum	\$216,716	\$0		\$13,436	\$3,142	\$27,458	\$498	\$1,139	\$262,390

DEPARTMENT: LIBRARY

					<u>BE</u>	<u>BENEFITS</u>			<u>TOTAL</u>
	SAL	<u>ARIES</u>		SOCIAL	MEDI	RETIRE	UNEM PLOY	WORK ERS	SALARY AND
EMPLOYEE TYPE	SALARY	LICENSES	POSITION	SECURITY	CARE	MENT	MENT	COMP	
2-APPOINTED OFFICIAL	\$53,280	\$0	DIRECTOR	\$3,303	\$773	\$6,751	\$123	\$96	\$64,325
3-EMPLOYEE-FULL TIME	\$46,865	\$0	DIRECTOR-ASSISTANT	\$2,906	\$680	\$5,938	\$108	\$84	\$56,580
3-EMPLOYEE-FULL TIME	\$46,126	\$0	LIBRARIAN-YOUTH REFERENCE	\$2,860	\$669	\$5,844	\$106	\$83	\$55,689
3-EMPLOYEE-FULL TIME	\$41,327	\$0	LIBRARIAN - CIRCULATION	\$2,562	\$599	\$5,236	\$95	\$74	\$49,894
4-EMPLOYEE-PART TIME	\$44,593	\$0	EMPLOYEE	\$2,765	\$647	\$5,650	\$103	\$80	\$53,837
5-EMPLOYEE-TEMPORARY	\$30,454	\$0	EMPLOYEE	\$1,888	\$442	\$0	\$70	\$55	\$32,909
6-EMPLOYEE-PART TIME-P	\$22,024	\$0	LIBRARIAN-BRANCH	\$1,365	\$319	\$2,790	\$51	\$40	\$26,590
6-EMPLOYEE-PART TIME-P	\$22,024	\$0	LIBRARIAN-BRANCH	\$1,365	\$319	\$2,790	\$51	\$40	\$26,590
6-EMPLOYEE-PART TIME-P	\$22,024	\$0	LIBRARIAN-BRANCH	\$1,365	\$319	\$2,790	\$51	\$40	\$26,590
6-EMPLOYEE-PART TIME-P	\$1,040	\$0	LIBRARIAN/CUSTODIAN-TEMPORARY	\$64	\$15	\$132	\$2	\$2	\$1,256
6-EMPLOYEE-PART TIME-P	\$1,040	\$0	LIBRARIAN/CUSTODIAN-TEMPORARY	\$64	\$15	\$132	\$2	\$2	\$1,256
6-EMPLOYEE-PART TIME-P	\$1,040	\$0	LIBRARIAN/CUSTODIAN-TEMPORARY	\$64	\$15	\$132	\$2	\$2	\$1,256
99-OTHER	\$6,200	\$0	AUTOMOBILE ALLOWANCE	\$384	\$90	\$786	\$14	\$11	\$7,485
99-OTHER	\$787	\$0	VACATION PAY ON TERMINATION	\$49	\$11	\$100	\$2	\$1	\$950
99-OTHER	\$100	\$0	MEAL ALLOWANCE	\$6	\$1	\$13	\$0	\$0	\$121
99-OTHER	\$1	\$0	OVERTIME-BASE PAY	\$0	\$0	\$0	\$0	\$0	\$1
99-OTHER	\$1	\$0	OVERTIME-PREMIUM PAY	\$0	\$0	\$0	\$0	\$0	\$1

DEPARTMENT: LIBRARY

					<u>BE</u>	ENEFITS			<u>TOTAL</u>
EMPLOYEE TYPE		<u>ARIES</u> LICENSES	POSITION	SOCIAL SECURITY			PLOY	ERS	SALARY AND BENEFITS
Sum	\$338,926	\$0		\$21,013	\$4,914	\$39,083	\$780	\$610	\$405,327

DEPARTMENT: MUSEUM

				<u>BENEFITS</u>					<u>TOTAL</u>
EMBLOVEE TYDE		ARIES	DOGUTION	SOCIAL		RETIRE	PLOY	WORK ERS	AND
EMPLOYEE TYPE	SALARY	LICENSES	POSITION	SECURITY	CARE	MENT	MENT	COMP	BENEFITS
2-APPOINTED OFFICIAL	\$43,053	\$0	DIRECTOR	\$2,669	\$624	\$5,455	\$99	\$77	\$51,978
4-EMPLOYEE-PART TIME	\$11,877	\$0	EMPLOYEE	\$736	\$172	\$1,505	\$27	\$21	\$14,339
5-EMPLOYEE-TEMPORARY	\$1,108	\$0	EMPLOYEE	\$69	\$16	\$0	\$3	\$2	\$1,197
99-OTHER	\$4	\$0	OVERTIME-BASE PAY	\$0	\$0	\$1	\$0	\$0	\$5
99-OTHER	\$2	\$0	OVERTIME-PREMIUM PAY	\$0	\$0	\$0	\$0	\$0	\$2
Sum	\$56,044	\$0		\$3,475	\$813	\$6,960	\$129	\$101	\$67,522

DEPARTMENT: NUISANCE ENFORCEMENT

				<u>BENEFITS</u>					<u>TOTAL</u>
	SAL	ARIES		SOCIAL	MEDI	RETIRE	UNEM PLOY	WORK ERS	SALARY AND
EMPLOYEE TYPE	SALARY	LICENSES	POSITION	SECURITY	CARE	MENT	MENT	COMP	BENEFITS
2-APPOINTED OFFICIAL	\$58,896	\$0	NUISANCE ENFORCEMENT OFFICER	\$3,652	\$854	\$7,462	\$135	\$719	\$71,718
99-OTHER	\$7,700	\$0	AUTOMOBILE ALLOWANCE	\$477	\$112	\$976	\$18	\$94	\$9,376
99-OTHER	\$100	\$0	MEAL ALLOWANCE	\$6	\$1	\$13	\$0	\$1	\$122
Sum	\$66,696	\$0		\$4,135	\$967	\$8,450	\$153	\$814	\$81,216

DEPARTMENT: PORT O'CONNOR COMMUNITY CENTER FUND

					<u>TOTAL</u>				
EMPLOYEE TYPE		A <i>RIES</i> LICENSES	POSITION	SOCIAL SECURITY		RETIRE MENT	UNEM PLOY MENT	WORK ERS COMP	AND
3-EMPLOYEE-FULL TIME	\$1,650	\$0	ADMINISTRATIVE ASSISTANT	\$102	\$24	\$209	\$4	\$4	\$1,993
4-EMPLOYEE-PART TIME	\$1	\$0	EMPLOYEE	\$0	\$0	\$0	\$0	\$0	\$1
5-EMPLOYEE-TEMPORARY	\$1	\$0	EMPLOYEE	\$0	\$0	\$0	\$0	\$0	\$1
Sum	\$1,652	\$0		\$102	\$24	\$209	\$4	\$4	\$1,995

DEPARTMENT: RECORDS MANAGEMENT FUND COUNTY CLERK

					<u>BE</u>	<u>TOTAL</u>			
	SAL	ARIES		SOCIAL	MEDI	RETIRE	UNEM PLOY	WORK ERS	SALARY AND
EMPLOYEE TYPE	SALARY	LICENSES	POSITION	SECURITY	CARE	MENT	MENT	COMP	BENEFITS
4-EMPLOYEE-PART TIME	\$1,935	\$0	EMPLOYEE	\$120	\$28	\$245	\$4	\$4	\$2,337
5-EMPLOYEE-TEMPORARY	\$2,126	\$0	EMPLOYEE	\$132	\$31	\$0	\$5	\$5	\$2,298
Sum	\$4,061	\$0		\$252	\$59	\$245	\$9	\$9	\$4,635

DEPARTMENT: ROAD AND BRIDGE-PRECINCT #1

								<u>TOTAL</u>	
EMPLOYEE TYPE	SALARY	ARIES LICENSES	POSITION	SOCIAL SECURITY	MEDI CARE	RETIRE MENT	UNEM PLOY MENT	ERS	SALARY AND DENIE LITS
1-ELECTED OFFICIAL	\$70,887	\$0	COMMISSIONER	\$4,395	\$1,028	\$8,981	\$0	*177	BENEFITS \$85,468
3-EMPLOYEE-FULL TIME	\$54,183	\$360	FOREMAN	\$3,382	\$791	\$6,911	\$125	\$1,145	\$66,897
3-EMPLOYEE-FULL TIME	\$51,322	\$0	FOREMAN-ASSISTANT	\$3,182	\$744	\$6,502	\$118	\$1,078	\$62,946
3-EMPLOYEE-FULL TIME	\$49,699	\$1,740	EQUIPMENT OPERATOR-HEAVY	\$3,189	\$746	\$6,517	\$118	\$1,080	\$63,089
3-EMPLOYEE-FULL TIME	\$48,466	\$0	EQUIPMENT OPERATOR-HEAVY	\$3,005	\$703	\$6,141	\$111	\$1,018	\$59,443
3-EMPLOYEE-FULL TIME	\$48,466	\$0	EQUIPMENT OPERATOR-HEAVY	\$3,005	\$703	\$6,141	\$111	\$1,018	\$59,443
3-EMPLOYEE-FULL TIME	\$48,272	\$0	EQUIPMENT OPERATOR-LIGHT	\$2,993	\$700	\$6,116	\$111	\$1,014	\$59,206
3-EMPLOYEE-FULL TIME	\$46,865	\$0	OFFICE MANAGER	\$2,906	\$680	\$5,938	\$108	\$103	\$56,599
4-EMPLOYEE-PART TIME	\$6,639	\$0	EMPLOYEE	\$412	\$96	\$841	\$15	\$139	\$8,143
5-EMPLOYEE-TEMPORARY	\$37,057	\$0	EMPLOYEE	\$2,298	\$537	\$0	\$85	\$778	\$40,755
98-OTHER-ELECTED	\$1,800	\$0	CELL PHONE ALLOWANCE	\$112	\$26	\$228	\$0	\$5	\$2,170
99-OTHER	\$1	\$0	COMPENSATORY TIME PAY	\$0	\$0	\$0	\$0	\$0	\$1
99-OTHER	\$1	\$0	MEAL ALLOWANCE	\$0	\$0	\$0	\$0	\$0	\$1
99-OTHER	\$1	\$0	OVERTIME-BASE PAY	\$0	\$0	\$0	\$0	\$0	\$1
99-OTHER	\$1	\$0	OVERTIME-PREMIUM PAY	\$0	\$0	\$0	\$0	\$0	\$1
Sum	\$463,658	\$2,100		\$28,877	\$6,753	\$54,316	\$904	\$7,555	\$564,165

DEPARTMENT: ROAD AND BRIDGE-PRECINCT #2

					<u>BE</u>	ı	<u>TO</u>		
	SAL	ARIES		SOCIAL	MEDI	RETIRE	UNEM PLOY	WORK ERS	SALARY AND
EMPLOYEE TYPE	SALARY	LICENSES	POSITION	SECURITY	CARE	MENT	MENT	COMP	BENEFITS
1-ELECTED OFFICIAL	\$70,887	\$0	COMMISSIONER	\$4,395	\$1,028	\$8,981	\$0	\$177	\$85,468
3-EMPLOYEE-FULL TIME	\$54,653	\$240	FOREMAN	\$3,403	\$796	\$6,955	\$126	\$1,153	\$67,326

DEPARTMENT: ROAD AND BRIDGE-PRECINCT #2

				<u>BENEFITS</u>					<u>TOTAL</u>
		ARIES		SOCIAL		RETIRE	UNEM PLOY	WORK ERS	SALARY AND
EMPLOYEE TYPE	SALARY	LICENSES	POSITION	SECURITY	CARE	MENT	MENT	COMP	BENEFITS
3-EMPLOYEE-FULL TIME	\$51,322	\$360	EQUIPMENT OPERATOR-HEAVY	\$3,204	\$749	\$6,548	\$119	\$1,085	\$63,388
3-EMPLOYEE-FULL TIME	\$51,322	\$360	EQUIPMENT OPERATOR-HEAVY/ASSISTANT FOREMAN	\$3,204	\$749	\$6,548	\$119	\$1,085	\$63,388
3-EMPLOYEE-FULL TIME	\$48,848	\$240	EQUIPMENT OPERATOR-HEAVY	\$3,043	\$712	\$6,219	\$113	\$1,031	\$60,206
3-EMPLOYEE-FULL TIME	\$48,272	\$1,500	EQUIPMENT OPERATOR-HEAVY	\$3,086	\$722	\$6,306	\$114	\$1,045	\$61,045
3-EMPLOYEE-FULL TIME	\$46,865	\$0	OFFICE MANAGER	\$2,906	\$680	\$5,938	\$108	\$103	\$56,599
4-EMPLOYEE-PART TIME	\$13,275	\$0	EMPLOYEE	\$823	\$192	\$1,682	\$31	\$279	\$16,282
5-EMPLOYEE-TEMPORARY	\$17,072	\$0	EMPLOYEE	\$1,058	\$248	\$0	\$39	\$359	\$18,776
98-OTHER-ELECTED	\$1,800	\$0	CELL PHONE ALLOWANCE	\$112	\$26	\$228	\$0	\$5	\$2,170
99-OTHER	\$979	\$0	COMPENSATORY TIME PAY	\$61	\$14	\$124	\$2	\$21	\$1,201
99-OTHER	\$423	\$0	VACATION PAY ON TERMINATION	\$26	\$6	\$54	\$1	\$9	\$519
99-OTHER	\$261	\$0	OVERTIME-BASE PAY	\$16	\$4	\$33	\$1	\$5	\$320
99-OTHER	\$131	\$0	OVERTIME-PREMIUM PAY	\$8	\$2	\$17	\$0	\$3	\$161
Sum	\$406,109	\$2,700		\$25,346	\$5,928	\$49,633	\$773	\$6,359	\$496,848

DEPARTMENT: ROAD AND BRIDGE-PRECINCT #3

				<u>BENEFITS</u>					<u>TOTAL</u>
		<u>ARIES</u>		SOCIAL		RETIRE	UNEM PLOY	WORK ERS	SALARY AND
EMPLOYEE TYPE	SALARY	LICENSES	POSITION	SECURITY	CARE	MENT	MENT	COMP	BENEFITS
1-ELECTED OFFICIAL	\$70,887	\$0	COMMISSIONER	\$4,395	\$1,028	\$8,981	\$0	\$177	\$85,468
3-EMPLOYEE-FULL TIME	\$54,997	\$1,440	FOREMAN	\$3,499	\$818	\$7,151	\$130	\$1,185	\$69,220
3-EMPLOYEE-FULL TIME	\$51,322	\$1,740	EQUIPMENT OPERATOR-HEAVY/ASSISTANT FOREMAN	\$3,290	\$769	\$6,723	\$122	\$1,114	\$65,080
3-EMPLOYEE-FULL TIME	\$48,272	\$540	EQUIPMENT OPERATOR-HEAVY	\$3,026	\$708	\$6,184	\$112	\$1,025	\$59,868
3-EMPLOYEE-FULL TIME	\$48,272	\$540	EQUIPMENT OPERATOR-HEAVY	\$3,026	\$708	\$6,184	\$112	\$1,025	\$59,868
3-EMPLOYEE-FULL TIME	\$48,272	\$540	EQUIPMENT OPERATOR-HEAVY	\$3,026	\$708	\$6,184	\$112	\$1,025	\$59,868
3-EMPLOYEE-FULL TIME	\$46,865	\$0	OFFICE MANAGER	\$2,906	\$680	\$5,938	\$108	\$103	\$56,599
4-EMPLOYEE-PART TIME	\$11,064	\$0	EMPLOYEE	\$686	\$160	\$1,402	\$25	\$232	\$13,570
5-EMPLOYEE-TEMPORARY	\$20,354	\$0	EMPLOYEE	\$1,262	\$295	\$0	\$47	\$427	\$22,385
98-OTHER-ELECTED	\$1,800	\$0	CELL PHONE ALLOWANCE	\$112	\$26	\$228	\$0	\$5	\$2,170
99-OTHER	\$466	\$0	OVERTIME-BASE PAY	\$29	\$7	\$59	\$1	\$10	\$572
99-OTHER	\$243	\$0	COMPENSATORY TIME PAY	\$15	\$4	\$31	\$1	\$5	\$298

DEPARTMENT: ROAD AND BRIDGE-PRECINCT #3

						<u>TOTAL</u>			
	SAL	<u>ARIES</u>		SOCIAL	MEDI	RETIRE		WORK ERS	SALARY AND
EMPLOYEE TYPE	SALARY	LICENSES	POSITION	SECURITY	CARE	MENT	MENT		BENEFITS
99-OTHER	\$233	\$0	OVERTIME-PREMIUM PAY	\$14	\$3	\$30	\$1	\$0	\$281
99-OTHER	\$50	\$0	MEAL ALLOWANCE	\$3	\$1	\$6	\$0	\$1	\$61
Sum	\$403,096	\$4,800		\$25,290	\$5,914	\$49,102	\$771	\$6,335	\$495,308

DEPARTMENT: ROAD AND BRIDGE-PRECINCT #4

					<u>BE</u>	NEFITS	ı		<u>TOTAL</u>
EMPLOYEE TYPE	-	<u>ARIES</u> LICENSES	POSITION	SOCIAL SECURITY	MEDI CARE	RETIRE MENT	UNEM PLOY MENT	WORK ERS COMP	SALARY AND BENEFITS
1-ELECTED OFFICIAL	\$70,887	\$0	COMMISSIONER	\$4,395	\$1,028	\$8,981	\$0	\$177	\$85,468
3-EMPLOYEE-FULL TIME	\$54,653	\$360	FOREMAN	\$3,411	\$798	\$6,970	\$127	\$1,155	\$67,473
3-EMPLOYEE-FULL TIME	\$50,127	\$360	EQUIPMENT OPERATOR-HEAVY	\$3,130	\$732	\$6,397	\$116	\$1,060	\$61,922
3-EMPLOYEE-FULL TIME	\$50,127	\$360	EQUIPMENT OPERATOR-HEAVY/ASSISTANT FOREMAN	\$3,130	\$732	\$6,397	\$116	\$1,060	\$61,922
3-EMPLOYEE-FULL TIME	\$48,272	\$360	EQUIPMENT OPERATOR-HEAVY	\$3,015	\$705	\$6,162	\$112	\$1,021	\$59,647
3-EMPLOYEE-FULL TIME	\$48,272	\$360	EQUIPMENT OPERATOR-HEAVY	\$3,015	\$705	\$6,162	\$112	\$1,021	\$59,647
3-EMPLOYEE-FULL TIME	\$48,272	\$360	EQUIPMENT OPERATOR-HEAVY	\$3,015	\$705	\$6,162	\$112	\$1,021	\$59,647
3-EMPLOYEE-FULL TIME	\$47,030	\$360	EQUIPMENT OPERATOR-LIGHT	\$2,938	\$687	\$6,004	\$109	\$995	\$58,124
3-EMPLOYEE-FULL TIME	\$47,030	\$360	EQUIPMENT OPERATOR-LIGHT	\$2,938	\$687	\$6,004	\$109	\$995	\$58,124
3-EMPLOYEE-FULL TIME	\$47,030	\$360	EQUIPMENT OPERATOR-LIGHT	\$2,938	\$687	\$6,004	\$109	\$995	\$58,124
3-EMPLOYEE-FULL TIME	\$47,030	\$1,800	EQUIPMENT OPERATOR-LIGHT	\$3,027	\$708	\$6,187	\$112	\$1,025	\$59,890
3-EMPLOYEE-FULL TIME	\$47,030	\$360	EQUIPMENT OPERATOR-LIGHT	\$2,938	\$687	\$6,004	\$109	\$995	\$58,124
3-EMPLOYEE-FULL TIME	\$47,030	\$360	MECHANIC	\$2,938	\$687	\$6,004	\$109	\$697	\$57,825
3-EMPLOYEE-FULL TIME	\$46,865	\$0	OFFICE MANAGER	\$2,906	\$680	\$5,938	\$108	\$103	\$56,599
4-EMPLOYEE-PART TIME	\$19,532	\$0	EMPLOYEE	\$1,211	\$283	\$2,475	\$45	\$410	\$23,956
5-EMPLOYEE-TEMPORARY	\$33,185	\$0	EMPLOYEE	\$2,057	\$481	\$0	\$76	\$697	\$36,497
98-OTHER-ELECTED	\$1,800	\$0	CELL PHONE ALLOWANCE	\$112	\$26	\$228	\$0	\$5	\$2,170
99-OTHER	\$1,053	\$0	VACATION PAY ON TERMINATION	\$65	\$15	\$133	\$2	\$22	\$1,292
99-OTHER	\$376	\$0	COMPENSATORY TIME PAY	\$23	\$5	\$48	\$1	\$8	\$461
99-OTHER	\$40	\$0	OVERTIME-BASE PAY	\$2	\$1	\$5	\$0	\$1	\$49
99-OTHER	\$20	\$0	OVERTIME-PREMIUM PAY	\$1	\$0	\$3	\$0	\$0	\$24
Sum	\$755,659	\$5,760		\$47,208	\$11,041	\$92,267	\$1,584	\$13,465	\$926,984

DEPARTMENT: SHERIFF

					<u>BE</u>	ENEFITS			<u>TOTAL</u>
	SAL	<u>ARIES</u>		SOCIAL	MEDI	RETIRE	UNEM PLOY	WORK ERS	SALARY AND
EMPLOYEE TYPE	SALARY	LICENSES	POSITION	SECURITY	CARE	MENT	MENT		BENEFITS
1-ELECTED OFFICIAL	\$72,827	\$0	SHERIFF	\$4,515	\$1,056	\$9,227	\$0	\$888	\$88,514
3-EMPLOYEE-FULL TIME	\$69,297	\$0	DEPUTY-CHIEF	\$4,296	\$1,005	\$8,780	\$159	\$845	\$84,383
3-EMPLOYEE-FULL TIME	\$60,701	\$0	LIEUTENANT	\$3,763	\$880	\$7,691	\$140	\$741	\$73,916
3-EMPLOYEE-FULL TIME	\$55,612	\$0	INVESTIGATOR	\$3,448	\$806	\$7,046	\$128	\$678	\$67,718
3-EMPLOYEE-FULL TIME	\$55,612	\$0	INVESTIGATOR	\$3,448	\$806	\$7,046	\$128	\$678	\$67,718
3-EMPLOYEE-FULL TIME	\$55,612	\$0	INVESTIGATOR	\$3,448	\$806	\$7,046	\$128	\$678	\$67,718
3-EMPLOYEE-FULL TIME	\$55,612	\$0	INVESTIGATOR	\$3,448	\$806	\$7,046	\$128	\$678	\$67,718
3-EMPLOYEE-FULL TIME	\$55,612	\$0	INVESTIGATOR	\$3,448	\$806	\$7,046	\$128	\$678	\$67,718
3-EMPLOYEE-FULL TIME	\$55,612	\$0	SERGEANT	\$3,448	\$806	\$7,046	\$128	\$678	\$67,718
3-EMPLOYEE-FULL TIME	\$55,612	\$0	SERGEANT	\$3,448	\$806	\$7,046	\$128	\$678	\$67,718
3-EMPLOYEE-FULL TIME	\$55,612	\$1,200	SERGEANT	\$3,522	\$824	\$7,198	\$131	\$693	\$69,180
3-EMPLOYEE-FULL TIME	\$55,612	\$0	SERGEANT	\$3,448	\$806	\$7,046	\$128	\$678	\$67,718
3-EMPLOYEE-FULL TIME	\$54,377	\$0	DEPUTY	\$3,371	\$788	\$6,890	\$125	\$663	\$66,215
3-EMPLOYEE-FULL TIME	\$54,377	\$0	DEPUTY	\$3,371	\$788	\$6,890	\$125	\$663	\$66,215
3-EMPLOYEE-FULL TIME	\$54,377	\$0	DEPUTY	\$3,371	\$788	\$6,890	\$125	\$663	\$66,215
3-EMPLOYEE-FULL TIME	\$54,377	\$0	DEPUTY	\$3,371	\$788	\$6,890	\$125	\$663	\$66,215
3-EMPLOYEE-FULL TIME	\$54,377	\$0	DEPUTY	\$3,371	\$788	\$6,890	\$125	\$663	\$66,215
3-EMPLOYEE-FULL TIME	\$54,377	\$0	DEPUTY	\$3,371	\$788	\$6,890	\$125	\$663	\$66,215
3-EMPLOYEE-FULL TIME	\$54,377	\$0	DEPUTY	\$3,371	\$788	\$6,890	\$125	\$663	\$66,215
3-EMPLOYEE-FULL TIME	\$54,377	\$0	DEPUTY	\$3,371	\$788	\$6,890	\$125	\$663	\$66,215
3-EMPLOYEE-FULL TIME	\$54,377	\$0	DEPUTY	\$3,371	\$788	\$6,890	\$125	\$663	\$66,215
3-EMPLOYEE-FULL TIME	\$54,377	\$0	DEPUTY	\$3,371	\$788	\$6,890	\$125	\$663	\$66,215
3-EMPLOYEE-FULL TIME	\$54,377	\$0	DEPUTY	\$3,371	\$788	\$6,890	\$125	\$663	\$66,215
3-EMPLOYEE-FULL TIME	\$54,377	\$0	DEPUTY	\$3,371	\$788	\$6,890	\$125	\$663	\$66,215
3-EMPLOYEE-FULL TIME	\$54,377	\$0	DEPUTY	\$3,371	\$788	\$6,890	\$125	\$663	\$66,215
3-EMPLOYEE-FULL TIME	\$54,377	\$0	DEPUTY	\$3,371	\$788	\$6,890	\$125	\$663	\$66,215
3-EMPLOYEE-FULL TIME	\$54,377	\$1,200	DEPUTY	\$3,446	\$806	\$7,042	\$128	\$678	\$67,676
3-EMPLOYEE-FULL TIME	\$44,585	\$0	ADMINISTRATIVE ASSISTANT	\$2,764	\$646	\$5,649	\$103	\$98	\$53,845
3-EMPLOYEE-FULL TIME	\$44,585	\$0	ADMINISTRATIVE ASSISTANT	\$2,764	\$646	\$5,649	\$103	\$98	\$53,845
3-EMPLOYEE-FULL TIME	\$43,042	\$0	DISPATCHER	\$2,669	\$624	\$5,453	\$99	\$95	\$51,981

DEPARTMENT: SHERIFF

					BE	<u>ENEFITS</u>			<u>TOTAL</u>
	SAL	ARIES		SOCIAL	MEDI	RETIRE	UNEM PLOY	WORK ERS	SALARY AND
EMPLOYEE TYPE	SALARY	LICENSES	POSITION	SECURITY		MENT	MENT		BENEFITS
3-EMPLOYEE-FULL TIME	\$43,042	\$0	DISPATCHER	\$2,669	\$624	\$5,453	\$99	\$95	\$51,981
3-EMPLOYEE-FULL TIME	\$43,042	\$0	DISPATCHER	\$2,669	\$624	\$5,453	\$99	\$95	\$51,981
3-EMPLOYEE-FULL TIME	\$43,042	\$0	DISPATCHER	\$2,669	\$624	\$5,453	\$99	\$95	\$51,981
3-EMPLOYEE-FULL TIME	\$43,042	\$0	DISPATCHER	\$2,669	\$624	\$5,453	\$99	\$95	\$51,981
3-EMPLOYEE-FULL TIME	\$43,042	\$0	DISPATCHER	\$2,669	\$624	\$5,453	\$99	\$95	\$51,981
3-EMPLOYEE-FULL TIME	\$43,042	\$0	DISPATCHER	\$2,669	\$624	\$5,453	\$99	\$95	\$51,981
3-EMPLOYEE-FULL TIME	\$43,042	\$0	DISPATCHER	\$2,669	\$624	\$5,453	\$99	\$95	\$51,981
3-EMPLOYEE-FULL TIME	\$36,887	\$0	ADMINISTRATIVE CLERK	\$2,287	\$535	\$4,674	\$85	\$81	\$44,549
4-EMPLOYEE-PART TIME	\$9,796	\$0	EMPLOYEE	\$607	\$142	\$1,241	\$23	\$120	\$11,929
5-EMPLOYEE-TEMPORARY	\$8,748	\$0	EMPLOYEE	\$542	\$127	\$0	\$20	\$107	\$9,544
99-OTHER	\$64,028	\$0	ADDITIONAL PAY-REGULAR RATE	\$3,970	\$928	\$8,112	\$147	\$781	\$77,967
99-OTHER	\$29,777	\$0	OVERTIME-BASE PAY	\$1,846	\$432	\$3,773	\$68	\$363	\$36,259
99-OTHER	\$13,849	\$0	OVERTIME-PREMIUM PAY	\$859	\$201	\$1,755	\$32	\$0	\$16,695
99-OTHER	\$4,538	\$0	VACATION PAY ON TERMINATION	\$281	\$66	\$575	\$10	\$55	\$5,526
99-OTHER	\$4,487	\$0	COMPENSATORY TIME PAY	\$278	\$65	\$569	\$10	\$55	\$5,464
99-OTHER	\$78	\$0	MEAL ALLOWANCE	\$5	\$1	\$10	\$0	\$1	\$95
99-OTHER	\$1	\$0	WORKERS COMP ADJUSTMENTS	\$0	\$0	\$0	\$0	\$0	\$1
Sum	\$2,124,675	\$2,400		\$131,879	\$30,843	\$268,392	\$4,725	\$21,077	\$2,583,990

DEPARTMENT: VETERANS SERVICE

					<u>BE</u>		<u>TOTAL</u>		
	SAL	ARIES		SOCIAL	MEDI	RETIRE		WORK ERS	SALARY AND
EMPLOYEE TYPE	SALARY	LICENSES	POSITION	SECURITY	CARE	MENT	MENT	COMP	BENEFITS
7-APPOINTED OFFICIAL-PA	\$15,000	\$0	VETERANS SERVICE OFFICER/PART-TIME	\$930	\$218	\$1,901	\$35	\$33	\$18,116
Sum	\$15,000	\$0		\$930	\$218	\$1,901	\$35	\$33	\$18,116

DEPARTMENT: WASTE MANAGEMENT


						<u>BE</u>	ENEFITS			<u>TOTAL</u>
	SAL	<u>ARIES</u>			SOCIAL	MEDI	RETIRE		WORK ERS	SALARY AND
EMPLOYEE TYPE	SALARY	LICENSES		POSITION	SECURITY			MENT		
4-EMPLOYEE-PART TIME	\$19,718	\$0	EMPLOYEE		\$1,223	\$286	\$2,498	\$45	\$406	\$24,176

DEPARTMENT: WASTE MANAGEMENT

					<u>BE</u>	ENEFITS			<u>TOTAL</u>
	SAL	<u>ARIES</u>		SOCIAL	MEDI	RETIRE	UNEM PLOY	WORK ERS	SALARY AND
EMPLOYEE TYPE	SALARY	LICENSES	POSITION	SECURITY	CARE	MENT	MENT	COMP	BENEFITS
5-EMPLOYEE-TEMPORARY	\$2,649	\$0	EMPLOYEE	\$164	\$38	\$0	\$6	\$55	\$2,912
Sum	\$22,367	\$0		\$1,387	\$324	\$2,498	\$51	\$461	\$27,089
Grand Total	113 355 914	\$52,260		\$825 308	\$194 419	11 659 480	\$27.771	\$124.206	\$16 239 356

CALHOUN COUNTY

TEXAS



TAX RATE CALCULATION WORKSHEET

2022 BUDGET

TNT-856 7-21/8

2021 Tax Rate Calculation Worksheet

CALHOUN COUNTY - County General Fund 211 S. ANN ST., STE 301, PORT LAVACA, TX 77979 (361) 553-4600 www.calhouncotx.org

No-New-Revenue Tax Rate

The NNR tax rate enables the public to evaluate the relationship between taxes for the prior year and for the current year based on a tax rate that would produce the same amount of taxes (no new taxes) if applied to the same properties that are taxed in both years. When appraisal values increase, the NNR tax rate should decrease.

The NNR tax rate for a county is the sum of the NNR tax rates calculated for each type of tax the county levies.

While uncommon, it is possible for a taxing unit to provide an exemption for only maintenance and operations taxes. In this case, the taxing unit will need to calculate the NNR tax rate separately for the maintenance and operations tax and the debt tax, then add the two components together.

1.	2020 total taxable value. Enter the amount of 2020 taxable value on the 2020 tax roll today. Include any adjustments since last year's certification; exclude Tax Code Section 25.25(d) one-fourth and one-third over-appraisal corrections from these adjustments. Exclude any property value subject to an appeal under Chapter 42 as of July 25 (will add undisputed value in Line 6). This total includes the taxable value of homesteads with tax ceilings (will deduct in Line 2) and the captured value for tax increment financing (adjustment is made by deducting TIF taxes, as reflected in Line 17).	\$3,668,660,923
2.	2020 tax ceilings. Counties, Cities and Junior College Districts. Enter 2020 total taxable value of homesteads with tax ceilings. These include the homesteads of homeowners age 65 or older or disabled. Other units enter "0" If your taxing units adopted the tax ceiling provision in 2020 or prior year for homeowners age 65 or older or disabled, use this step. ²	\$105,940,718
3.	Preliminary 2020 adjusted taxable value. Subtract line 2 from line 1.	\$3,562,720,205
4.	2020 total adopted tax rate.	\$0.587200/\$100
5.	2020 taxable value lost because court appeals of ARB decisions reduced 2020 appraised value. A. Original 2020 ARB values: \$0 B. 2020 values resulting from final court decisions: -\$0 C. 2020 value loss. Subtract B from A.3	\$0
6.	2020 taxable value subject to an appeal under Chapter 42, as of July 25. A. 2020 ARB certified value: \$22,287,350 B. 2020 dispuated value: -\$7,566,206 C. 2020 undisputed value. Subtract B from A.4	\$14,721,144
7.	2020 Chapter 42 related adjusted values. Add Line 5C and Line 6C.	\$14,721,144
8.	2020 taxable value, adjusted for actual and potential court-ordered adjustments.	\$3,577,441,349
	Add line 3 and line 7.	φ3,577,441,349

1 Tex. Tax Code § 26.012(14)

2 Tex. Tax Code § 26.012(14)

3 Tex. Tax Code § 26.012(13)

4 Tex. Tax Code § 26.012(13)

No-New-Revenue Tax Rate (continued)

11. 2020 taxable value lost because property first qualified for agricultural appraisal (1-d or 1-d-1), timber appraisal, recreational/scenic appraisal or public access airport special appraisal in 2021. Use only those properties that first qualified in 2021; do not use properties that qualified in 2020. A. 2020 market value: B. 2021 productivity or special appraised value: C. Value loss. Subtract B from A. 7 12. Total adjustments for lost value. Add lines 9, 10C and 11C. \$10,165 13. 2020 captured value of property in a TIF. Enter the total value of 2020 captured appraised value of property taxable by a taxing unit in a tax increment financing zone for which 2020 taxes were deposited into the tax increment fund. 8 If the taxing unit has no captured appraised value in line 18D, enter 0. 14. Adjusted 2020 taxable value. Subtract line 12 and Line 13 from line 8. \$3,567,275 15. Adjusted 2020 total levy. Multiply line 4 by line 14 and divide by \$100. \$20,947 16. Taxes refunded for years preceding tax year 2020. Enter the amount of taxes refunded by the taxing unit for tax years preceding tax year 2020. Types of refunds include court decisions, Tax Code § 25.25(b) and (c) corrections and Tax Code § 31.11 payment errors. Do not include refunds for tax year 2020. This line applies only to tax years preceding tax year 2020. 9 \$16 17. Adjusted 2020 levy with refunds and TIF adjustment. Add Lines 15 and 16.			
In 2021. If the taxing unit increased an original exemption, use the difference between the original exempted amount and the increased exempted amount. Do not include value lost due to freeport, goods-in-transit, temporary disaster exemptions. Note that lowering the amount or percentage of an existing exemption in 2021 does not create a new exemption or reduce taxable value. A. Absolute exemptions. Use 2020 market value: \$301,090 B. Partial exemptions. 2021 exemption amount or 2021 percentage exemption times 2020 value: \$3,01,090 B. Partial exemptions. 2021 exemption amount or 2021 percentage exemption times 2020 value: \$3,01,090 B. Partial exemptions. 2021 exemption amount or 2021 percentage exemption times 2020 value: \$3,01,090 B. Partial exemptions. 2021 exemption amount or 2021 percentage exemption times 2020 value: \$3,01,165 11. 2020 taxable value lost because property first qualified for agricultural appraisal (1-d or 1-d-1), timber appraisal, recreational/scenic appraisal or public access airport special appraisal in 2021. Use only those properties that first qualified in 2021; do not use properties that qualified in 2020. A. 2020 market value: \$0 B. 2021 productivity or special appraised value: \$0 C. Value loss. Subtract B from A.\(^7\) 12. Total adjustments for lost value. Add lines 9, 10C and 11C. \$10,165 13. 2020 captured value of property in a TiF. Enter the total value of 2020 captured appraised value of property taxable by a taxing unit in a tax increment financing zone for which 2020 taxes were deposited into the tax increment fund.\(^9\) If the taxing unit has no captured appraised value in line 18D, enter 0. 14. Adjusted 2020 taxable value. Subtract line 12 and Line 13 from line 8. \$3,567,276 15. Adjusted 2020 total levy. Multiply line 4 by line 14 and divide by \$100. \$20,947 16. Taxes refunded for years preceding tax year 2020. Enter the amount of taxes refunded by the taxing unit for tax years preceding tax year 2020. Types of refunds include court decisions, Tax Code § 25.25(b)	9.		\$0
appraisal (1-d or 1-d-1), timber appraisal, recreational/scenic appraisal or public access airport special appraisal in 2021. Use only those properties that first qualified in 2021; do not use properties that qualified in 2020. A. 2020 market value: B. 2021 productivity or special appraised value: C. Value loss. Subtract B from A. ⁷ 12. Total adjustments for lost value. Add lines 9, 10C and 11C. \$10,165 13. 2020 captured value of property in a TIF. Enter the total value of 2020 captured appraised value of property taxable by a taxing unit in a tax increment financing zone for which 2020 taxes were deposited into the tax increment fund. ⁸ If the taxing unit has no captured appraised value in line 18D, enter 0. 14. Adjusted 2020 taxable value. Subtract line 12 and Line 13 from line 8. \$3,567,275 15. Adjusted 2020 total levy. Multiply line 4 by line 14 and divide by \$100. \$20,947 16. Taxes refunded for years preceding tax year 2020. Enter the amount of taxes refunded by the taxing unit for tax years preceding tax year 2020. Types of refunds include court decisions, Tax Code § 25.25(b) and (c) corrections and Tax Code § 31.11 payment errors. Do not include refunds for tax year 2020. This line applies only to tax years preceding tax year 2020. ⁹ \$16 17. Adjusted 2020 levy with refunds and TIF adjustment. Add Lines 15 and 16.	10.	in 2021. If the taxing unit increased an original exemption, use the difference between the original exempted amount and the increased exempted amount. Do not include value lost due to freeport, goods-in-transit, temporary disaster exemptions. Note that lowering the amount or percentage of an existing exemption in 2021 does not create a new exemption or reduce taxable value. A. Absolute exemptions. Use 2020 market value: \$301,090 B. Partial exemptions. 2021 exemption amount or 2021 percentage exemption times 2020 value: +\$9,864,612	\$10,165,702
 12. Total adjustments for lost value. Add lines 9, 10C and 11C. \$10,165 13. 2020 captured value of property in a TIF. Enter the total value of 2020 captured appraised value of property taxable by a taxing unit in a tax increment financing zone for which 2020 taxes were deposited into the tax increment fund. If the taxing unit has no captured appraised value in line 18D, enter 0. 14. Adjusted 2020 taxable value. Subtract line 12 and Line 13 from line 8. \$3,567,275 15. Adjusted 2020 total levy. Multiply line 4 by line 14 and divide by \$100. \$20,947 16. Taxes refunded for years preceding tax year 2020. Enter the amount of taxes refunded by the taxing unit for tax years preceding tax year 2020. Types of refunds include court decisions, Tax Code § 25.25(b) and (c) corrections and Tax Code § 31.11 payment errors. Do not include refunds for tax year 2020. This line applies only to tax years preceding tax year 2020. \$16 17. Adjusted 2020 levy with refunds and TIF adjustment. Add Lines 15 and 16. 	11.	appraisal (1-d or 1-d-1), timber appraisal, recreational/scenic appraisal or public access airport special appraisal in 2021. Use only those properties that first qualified in 2021; do not use properties that qualified in 2020. A. 2020 market value: \$0 B. 2021 productivity or special appraised value: - \$0	\$0
 13. 2020 captured value of property in a TIF. Enter the total value of 2020 captured appraised value of property taxable by a taxing unit in a tax increment financing zone for which 2020 taxes were deposited into the tax increment fund. If the taxing unit has no captured appraised value in line 18D, enter 0. 14. Adjusted 2020 taxable value. Subtract line 12 and Line 13 from line 8. \$3,567,275 15. Adjusted 2020 total levy. Multiply line 4 by line 14 and divide by \$100. \$20,947 16. Taxes refunded for years preceding tax year 2020. Enter the amount of taxes refunded by the taxing unit for tax years preceding tax year 2020. Types of refunds include court decisions, Tax Code § 25.25(b) and (c) corrections and Tax Code § 31.11 payment errors. Do not include refunds for tax year 2020. This line applies only to tax years preceding tax year 2020. \$16 17. Adjusted 2020 levy with refunds and TIF adjustment. Add Lines 15 and 16. 	42		\$10,165,702
captured appraised value of property taxable by a taxing unit in a tax increment financing zone for which 2020 taxes were deposited into the tax increment fund. If the taxing unit has no captured appraised value in line 18D, enter 0. 14. Adjusted 2020 taxable value. Subtract line 12 and Line 13 from line 8. 15. Adjusted 2020 total levy. Multiply line 4 by line 14 and divide by \$100. 16. Taxes refunded for years preceding tax year 2020. Enter the amount of taxes refunded by the taxing unit for tax years preceding tax year 2020. Types of refunds include court decisions, Tax Code § 25.25(b) and (c) corrections and Tax Code § 31.11 payment errors. Do not include refunds for tax year 2020. This line applies only to tax years preceding tax year 2020. 17. Adjusted 2020 levy with refunds and TIF adjustment. Add Lines 15 and 16.			\$10,105,702
 15. Adjusted 2020 total levy. Multiply line 4 by line 14 and divide by \$100. \$20,947 16. Taxes refunded for years preceding tax year 2020. Enter the amount of taxes refunded by the taxing unit for tax years preceding tax year 2020. Types of refunds include court decisions, Tax Code § 25.25(b) and (c) corrections and Tax Code § 31.11 payment errors. Do not include refunds for tax year 2020. This line applies only to tax years preceding tax year 2020.⁹ \$16 17. Adjusted 2020 levy with refunds and TIF adjustment. Add Lines 15 and 16. 	13.	captured appraised value of property taxable by a taxing unit in a tax increment financing zone for which 2020 taxes were deposited into the tax increment	\$0
 16. Taxes refunded for years preceding tax year 2020. Enter the amount of taxes refunded by the taxing unit for tax years preceding tax year 2020. Types of refunds include court decisions, Tax Code § 25.25(b) and (c) corrections and Tax Code § 31.11 payment errors. Do not include refunds for tax year 2020. This line applies only to tax years preceding tax year 2020.⁹ \$16 17. Adjusted 2020 levy with refunds and TIF adjustment. Add Lines 15 and 16. 	14.	Adjusted 2020 taxable value. Subtract line 12 and Line 13 from line 8.	\$3,567,275,647
taxes refunded by the taxing unit for tax years preceding tax year 2020. Types of refunds include court decisions, Tax Code § 25.25(b) and (c) corrections and Tax Code § 31.11 payment errors. Do not include refunds for tax year 2020. This line applies only to tax years preceding tax year 2020. 17. Adjusted 2020 levy with refunds and TIF adjustment. Add Lines 15 and 16.	15.	Adjusted 2020 total levy. Multiply line 4 by line 14 and divide by \$100.	\$20,947,042
	16.	taxes refunded by the taxing unit for tax years preceding tax year 2020. Types of refunds include court decisions, Tax Code § 25.25(b) and (c) corrections and Tax Code § 31.11 payment errors. Do not include refunds for tax year 2020.	\$16,058
10 \$20,963	17.		\$20,963,100

⁵ Tex. Tax Code § 26.012(15)

⁶ Tex. Tax Code § 26.012(15)

⁷ Tex. Tax Code § 26.012(15)

⁸ Tex. Tax Code § 26.03(c)

⁹ Tex. Tax Code § 26.012(13)

¹⁰ Tex. Tax Code § 26.012(13)

No-New-Revenue Tax Rate (continued)

 18. Total 2021 taxable value on the 2021 certified appraisal roll today. This value includes only certified values or certified estimate of values and includes the total taxable value of homesteads with tax ceilings (will deduct in line 20). These homesteads includes homeowners age 65 or older or disabled. 11 A. Certified values: \$3,625,994,001 B. Counties: Include railroad rolling stock values certified by the Comptroller's office: +\$0 C. Pollution control and energy storage system exemption: Deduct the value of property exempted for the current tax year for the first time as pollution control or energy storage system property: -\$0 D. Tax increment financing: Deduct the 2021 captured appraised value of property taxable by a taxing unit in a tax increment financing zone for which the 2021 taxes will be deposited into the tax increment fund. Do not include any new property value that will be included in line 23 below. 12 -\$0 E. Total 2021 value. Add A and B, then subtract C and D. 19. Total value of properties under protest or not included on certified appraisal roll. 13 	
B. Counties: Include railroad rolling stock values certified by the Comptroller's office: C. Pollution control and energy storage system exemption: Deduct the value of property exempted for the current tax year for the first time as pollution control or energy storage system property: D. Tax increment financing: Deduct the 2021 captured appraised value of property taxable by a taxing unit in a tax increment financing zone for which the 2021 taxes will be deposited into the tax increment fund. Do not include any new property value that will be included in line 23 below. 12 E. Total 2021 value. Add A and B, then subtract C and D. 19. Total value of properties under protest or not included on certified	
B. Counties: Include railroad rolling stock values certified by the Comptroller's office: C. Pollution control and energy storage system exemption: Deduct the value of property exempted for the current tax year for the first time as pollution control or energy storage system property: D. Tax increment financing: Deduct the 2021 captured appraised value of property taxable by a taxing unit in a tax increment financing zone for which the 2021 taxes will be deposited into the tax increment fund. Do not include any new property value that will be included in line 23 below. 12 E. Total 2021 value. Add A and B, then subtract C and D. 19. Total value of properties under protest or not included on certified	
exemption: Deduct the value of property exempted for the current tax year for the first time as pollution control or energy storage system property: -\$0 D. Tax increment financing: Deduct the 2021 captured appraised value of property taxable by a taxing unit in a tax increment financing zone for which the 2021 taxes will be deposited into the tax increment fund. Do not include any new property value that will be included in line 23 below. E. Total 2021 value. Add A and B, then subtract C and D. 19. Total value of properties under protest or not included on certified	
D. Tax increment financing: Deduct the 2021 captured appraised value of property taxable by a taxing unit in a tax increment financing zone for which the 2021 taxes will be deposited into the tax increment fund. Do not include any new property value that will be included in line 23 below. 12 E. Total 2021 value. Add A and B, then subtract C and D. 19. Total value of properties under protest or not included on certified	
value that will be included in line 23 below. 12 - \$0 E. Total 2021 value. Add A and B, then subtract C and D. 19. Total value of properties under protest or not included on certified	
E. Total 2021 value. Add A and B, then subtract C and D. 19. Total value of properties under protest or not included on certified	
and D. 19. Total value of properties under protest or not included on certified	
	\$3,625,994,001
A. 2021 taxable value of properties under protest. The chief appraiser certifies a list of properties still under ARB protest. The list shows the appraisal district's value and the taxpayer's claimed value, if any or an estimate of the value if the taxpayer wins. For each of the properties under protest, use the lowest of these values. Enter the total value under protest. B. 2021 value of properties not under protest or included on certified appraisal roll. The chief appraiser gives taxing units a list of those taxable properties that the chief appraiser knows about but are not included at appraisal roll certification. These properties also are not on the list of properties that are still under protest. On this list of properties, the chief appraiser includes the market value, appraised value and exemptions for the preceding year and a reasonable estimate of the market value, appraised value and exemptions for the current year. Use the lower market, appraised or taxable value (as appropriate). Enter the total	
value of property not on the certified roll. 15 + \$0	

11 Tex. Tax Code § 26.12, 26.04(c-2)

12 Tex. Tax Code § 26.03(c)

13 Tex. Tax Code § 26.01(c) and (d)

14 Tex. Tax Code § 26.01(c)

15 Tex. Tax Code § 26.01(d)

No-New-Revenue Tax Rate (concluded)

19. (cont.)	C. Total value under protest or not certified. Add A and B.	\$150,422,442
20.	2021 tax ceilings. Counties, cities and junior colleges enter 2021 total taxable value of homesteads with tax ceilings. These include the homesteads of homeowners age 65 or older or disabled. Other taxing units enter "0". If your taxing units adopted the tax ceiling provision in 2020 or a prior year for homeowners age 65 or older or disabled, use this step. 16	\$121,295,123
21.	2021 total taxable value. Add lines 18E and 19C. Subtract line 20. ¹⁷	\$3,655,121,320
22.	Total 2021 taxable value of properties in territory annexed after January 1, 2020. Include both real and personal property. Enter the 2021 value of property in territory annexed. ¹⁸	\$0
23.	Total 2021 taxable value of new improvements and new personal property located in new improvements. New means the item was not on the appraisal roll in 2020. An improvement is a building, structure, fixture or fence erected on or affixed to land. New additions to existing improvements may be included if the appraised value can be determined. New personal property in a new improvement must have been brought into the taxing unit after January 1, 2020 and be located in a new improvement. New improvements do include property on which a tax abatement agreement has expired for 2021. 19	\$72,908,550
24.	Total adjustments to the 2021 taxable value. Add lines 22 and 23.	\$72,908,550
25.	Adjusted 2021 taxable value. Subtract line 24 from line 21.	\$3,582,212,770
26.	2021 NNR tax rate. Divide line 17 by line 25 and multiply by \$100. ²⁰	\$0.5851/\$100
27.	COUNTIES ONLY. Add together the NNR tax rates for each type of tax the county levies. The total is the 2021 county NNR tax rate. ²¹	\$0.5851/\$100

16 Tex. Tax Code § 26.012(6)(B)

17 Tex. Tax Code § 26.012(6)

18 Tex. Tax Code § 26.012(17)

19 Tex. Tax Code § 26.012(17)

20 Tex. Tax Code § 26.04(c)

21 Tex. Tax Code § 26.04(d)

Voter-Approval Tax Rate

The voter-approval tax rate is the highest tax rate that a taxing unit may adopt without holding an election to seek voter approval of the rate. The voter-approval tax rate is split into two separate rates:

- 1. Maintenance and Operations (M&O) Tax Rate: The M&O portion is the tax rate that is needed to raise the same amount of taxes that the taxing unit levied in the prior year plus the applicable percentage allowed by law. This rate accounts for such things as salaries, utilities and day-to-day operations.
- 2. **Debt Rate:** The debt rate includes the debt service necessary to pay the taxing unit's debt payments in the coming year. This rate accounts for principal and interest on bonds and other debt secured by property tax revenue.

The voter-approval tax rate for a county is the sum of the voter-approval tax rates calculated for each type of tax the county levies. In most cases the voter-approval tax rate exceeds the no-new-revenue tax rate, but occasionally decreases in a taxing unit's debt service will cause the NNR tax rate to be higher than the voter-approval tax rate.

28.	2020 M&O tax rate. Enter the 2020 M&O tax rate.	\$0.5535/\$100
29.	2020 taxable value, adjusted for actual and potential court-ordered adjustments. Enter the amount in line 8 of the No-New-Revenue Tax Rate Worksheet.	\$3,577,441,349
30.	Total 2020 M&O levy. Multiply line 28 by line 29 and divide by \$100.	\$19,801,137
31.	Adjusted 2020 levy for calculating NNR M&O taxes. A. M&O taxes refunded for years preceding tax year 2020: Enter the amount of M&O taxes refunded in the preceding year for taxes before that year. Types of refunds include court decisions, Tax Code Section 25.25(b) and (c) corrections and Tax Code Section 31.11 payment errors. Do not include refunds for tax year 2020. This line applies only to tax years preceding tax year 2020. This line applies only to tax years preceding tax year 2020. B. 2020 taxes in TIF.: Enter the amount of taxes paid into the tax increment fund for a reinvestment zone as agreed by the taxing unit. If the taxing unit has no 2021 captured appraised value in Line 18D, enter 0. -\$0	

Voter-Approval Tax Rate (continued)

	· · · · · · · · · · · · · · · · · · ·	
31. (cont.)	C. 2020 transferred function.: If discontinuing all of a department, function or activity and transferring it to another taxing unit by written contract, enter the amount spent by the taxing unit discontinuing the function in the 12 months preceding the month of this calculation. If the taxing unit did not operate this function for this 12-month period, use the amount spent in the last full fiscal year in which the taxing unit operated the function. The taxing unit discontinuing the function will subtract this amount in E below. The taxing unit receiving the function will add this amount in E below. Other taxing units enter 0. +/- \$0 D. 2020 M&O levy adjustments.: Subtract B from A. For taxing unit with C, subtract if discontinuing function and add if receiving function. \$14,848	
32.	Adjusted 2021 taxable value. Enter the amount in line 25 of the No-New-Revenue Tax Rate Worksheet.	\$3,582,212,770
33.	2021 NNR M&O rate. (unadjusted) Divide line 31E by line 32 and multiply by \$100.	\$0.5531/\$100
34.	Rate adjustment for state criminal justice mandate. 23 A. 2021 state criminal justice mandate. Enter the amount spent by a county in the previous 12 months providing for the maintenance and operation cost of keeping inmates in county-paid facilities after they have been sentenced. Do not include any state reimbursement received by the county for the same purpose. B. 2020 criminal justice mandate. Enter the amount spent by a county in the 12 months prior to the previous 12 months providing for the maintenance and operation cost of keeping inmates in county-paid facilities after they have been sentenced. Do not include any state reimbursement received by the county for the same purpose. Enter zero if this is the first time the mandate applies. C. Subtract B from A and divide by line 32 and multiply by \$100. D. Enter the rate calculated in C. If not applicable,	
	enter 0.	\$0.0026/\$100

^{22 [}Reserved for expansion]

²³ Tex. Tax Code § 26.044

Voter-Approval Tax Rate (continued)

35. Rate :	adjustment for indigent health care expenditures. ²⁴		
the ma ind July any pur B. 202 the ma ind	21 indigent health care expenditures. Enter amount paid by a taxing unit providing for the sintenance and operation cost of providing ligent health care for the period beginning on y 1, 2020 and ending on June 30, 2021, less y state assistance received for the same rose. 20 indigent health care expenditures. Enter amount paid by a taxing unit providing for the sintenance and operation cost of providing ligent health care for the period beginning on y 1, 2019 and ending on June 30, 2020, less	\$0	
	y state assistance received for the same	\$0	
1 1 '	rpose. btract B from A and divide by line 32 and	ΦU	
	Iltiply by \$100.	\$0/\$100	
1 1	ter the rate calculated in C. If not applicable,		00/0400
ent	ter 0.		\$0/\$100
36. Rate	adjustment for county indigent defense compensation	on. ²⁵	
A. 202 exp to p ind 202 gra pur B. 202	21 Indigent defense compensation penditures. Enter the amount paid by a county provide appointed counsel for indigent lividuals for the period beginning on July 1, 20 and ending on June 30, 2021, less any state ants received by the county for the same rpose. 20 indigent defense compensation penditures. Enter the amount paid by a county	\$203,560	
to pind 20° gra	penditures. Enter the amount paid by a county provide appointed counsel for indigent lividuals for the period beginning on July 1, 19 and ending on June 30, 2020, less any state ants received by the county for the same rpose.	\$155,127	
	btract B from A and divide by line 32 and altiply by \$100.	\$0.0013/\$100	
	ultiply B by 0.05 and divide by line 32 and ultiply by \$100.	\$0.0002/\$100	
	ter the lessor of C and D. If not applicable, ter 0.		\$0.0002/\$100

24 Tex. Tax Code § 26.0442 25 Tex. Tax Code § 26.0442

Voter-Approval Tax Rate (continued)

37.	Rate adjustment for county hospital expenditures. 26		
	A. 2021 eligible county hospital expenditures. Enter the amount paid by the county or municipality to maintain and operate an eligible county hospital for the period beginning on July 1, 2020 and ending on June 30, 2021	\$0 ·	
	B. 2020 eligible county hospital expenditures. Enter the amount paid by the county or municipality to maintain and operate an eligible county hospital for the period beginning on July 1, 2019 and ending on June 30, 2020.	\$0	
	C. Subtract B from A and divide by line 32 and multiply by \$100.	\$0/\$100	
	D. Multiply B by 0.08 and divide by line 32 and multiply by \$100.	\$0/\$100	
	E. Enter the lessor of C and D, if applicable. If not applicable, enter 0.		\$0/\$100
38.	Rate adjustment for defunding municipality. This adapplies to a municipality that is considered to be a defundancipality for the current tax year under Chapter 109 Government Code. Chapter 109, Local Government Comunicipalities with a population of more than 250,000 a written determination by the Office of the Governor. Se 26.0444 for more information.	nding , Local ode only applies to and includes a	
i:	A. Amount appropriated for public safety in 2020. Enter the amount of money appropriated for public safety in the budget adopted by the municipality for the preceding fiscal year. B. Expenditures for public safety in 2020. Enter	\$0	
	the amount of money spent by the municipality for public safety during the preceding fiscal year.	\$0	
	C. Subtract B from A and divide by line 32 and multiply by \$100.	\$0/\$100	
	D. Enter the rate calculated in C. If not applicable, enter 0.		\$0/\$100
39.	Adjusted 2021 NNR M&O rate. Add lines 33, 34D, 35D, 36E, and 37E. Subtract line 38D.		\$0.5559/\$100

26 Tex. Tax Code § 26.0443

Voter-Approval Tax Rate (continued)

40.	Adjustment for 2020 sales tax specifically to reduce property values. Cities, counties and hospital districts that collected and spent additional sales tax on M&O expenses in 2020 should complete this line. These entities will deduct the sales tax gain rate for 2021 in Section 3. Other taxing units, enter zero. A. Enter the amount of additional sales tax collected and spent on M&O expenses in 2020, if any. Counties must exclude any amount that was spent for economic development grants from the amount of sales tax spent. \$4,181,028 B. Divide line 40A by line 32 and multiply by \$100. \$0.1167/\$100 C. Add Line 40B to Line 39.	\$0.6726/\$100
41.	2021 voter-approval M&O rate. Enter the rate as calculated by the appropriate scenario below. Special Taxing Unit. If the taxing unit qualifies as a special taxing unit, multiply line 40C by 1.08. Other Taxing Unit. If the taxing unit does not qualify as a special taxing unit, multiply Line 40C by 1.035	\$0.6961/\$100
D41.	Disaster Line 41 (D41): 2021 voter-approval M&O rate for taxing unit affected by disaster declaration. If the taxing unit is located in an area declared a disaster area and at least one person is granted an exemption under Tax Code Section 11.35 for property located in the taxing unit, the governing body may direct the person calculating the voter-approval tax rate to calculate in the manner provided for a special taxing unit. The taxing unit shall continue to calculate the voter-approval tax rate in this manner until the earlier of 1) the first year in which total taxable value on the certified appraisal roll exceeds the total taxable value of the tax year in which the disaster occurred, or 2) the third tax year after the tax year in which the disaster occurred	
	If the taxing unit qualifies under this scenario, multiply Line 40C by 1.08. ²⁷ If the taxing unit does not qualify, do not complete Disaster Line 41 (Line D41).	\$0/\$100

27 Tex. Tax Code § 26.042(a)

Voter-Approval Tax Rate (continued)

42.	Total 2021 debt to be paid with property taxes and adrevenue. Debt means the interest and principal that will be that: (1) are paid by property taxes, (2) are secured by property taxes, (3) are scheduled for payment over a period longer than of the control of the payment over a period longer than of the control of the payment over a period longer than of the payment are not classified in the taxing unit's budget as M&O et also includes contractual payments to other taxing units that have incurred debts on behalf of this taxing unit, if those debts meet the four conditions above. Include only amounts that will be paid from property tax revenue. Do not include appraisal district budget payments. If the governing body of a taxing unit authorized or agreed to authorize a bond, warrant, certificate of obligation, or other evidence of indebtedness on or after Sept. 1, 2021, verify if it meets the amended definition of debt before including it here. 28 Enter debt amount. B: Subtract unencumbered fund amount used to reduce total debt. C: Subtract certified amount spent from sales tax to reduce debt (enter zero if none). D: Subtract amount paid from other resources. E: Adjusted debt. Subtract B, C and D from A.	e paid on debts one year, and	\$1,139,850
43.	Certified 2020 excess debt collections. Enter the amou collector. ²⁹	nt certified by the	\$0
44.	Adjusted 2021 debt. Subtract line 43 from line 42E.		\$1,139,850
45.	 2021 anticipated collection rate. A. Enter the 2021 anticipated collection rate certified by the collector.³⁰ B. Enter the 2020 actual collection rate. C. Enter the 2019 actual collection rate. D. Enter the 2018 actual collection rate. E. If the anticipated collection rate in A is lower than actual collection rates in B, C and D, enter the lowest collection rate from B, C and D. If the anticipated rate in A is higher than at least one of the rates in the prior three years, enter the rate from A. Note that the rate can be greater than 	96.8600% 97.1100% 97.0500% 96.4300%	
1	100%. ³¹		96.8600%

28 Tex. Tax Code § 26.012(7)

29 Tex. Tax Code § 26.012(10) and 16.04(b)

30 Tex. Tax Code § 26.04(b)

31 Tex. Tax Code § 26.04(h),(h-1) and (h-2)

Voter-Approval Tax Rate (concluded)

46.	2021 debt adjusted for collections. Divide line 44 by line 45E.	\$1,176,801
47.	2021 total taxable value. Enter the amount on line 21 of the <i>No-New-Revenue Tax Rate Worksheet</i> .	\$3,655,121,320
48.	2021 debt rate. Divide line 46 by line 47 and multiply by \$100.	\$0.0321/\$100
49.	2021 voter-approval tax rate. Add lines 41 and 48.	\$0.7282/\$100
D49.	Disaster Line 49 (D49): 2021 voter-approval tax rate for taxing unit affected by disaster declaration. Complete this line if the taxing unit calculated the voter-approval tax rate in the manner provided for a special taxing unit on Line D41. Add Line D41 and 48.	\$0/\$100
50.	COUNTIES ONLY. Add together the voter-approval tax rates for each type of tax the county levies. The total is the 2021 county voter-approval tax rate.	\$0.7282/\$100

NNR Tax Rate and Voter-Approval Tax Rate Adjustments for Additional Sales Tax to Reduce Property Taxes

Cities, counties and hospital districts may levy a sales tax specifically to reduce property taxes. Local voters by election must approve imposing or abolishing the additional sales tax. If approved, the taxing unit must reduce its NNR and voter-approval tax rates to offset the expected sales tax revenue. This section should only be completed by a county, city or hospital district that is required to adjust its NNR tax rate and/or voter-approval tax rate because it adopted the additional sales tax.

51.	Taxable Sales. For taxing units that adopted the sales tax in November 2020 or May 2021, enter the Comptroller's estimate of taxable sales for the previous four quarters. ³² Estimates of taxable sales may be obtained through the Comptroller's Allocation Historical Summary webpage. Taxing units that adopted the sales tax before November 2020, skip this line.	\$0
52.	Estimated sales tax revenue. Counties exclude any amount that is or will be spent for economic development grants from the amount of estimated sales tax revenue. ³³	:
:	Taxing units that adopted the sales tax in November 2020 or in May 2021. Multiply the amount on Line 51 by the sales tax rate (.01, .005, or .0025, as applicable) and multiply the result by .95.34	
	-OR-	
	Taxing units that adopted the sales tax before November 2020. Enter the sales tax revenue for the previous four quarters. Do not multiply by .95.	\$4,167,788
53.	2021 total taxable value. Enter the amount from line 21 of the <i>No-New-Revenue Tax Rate Worksheet</i> .	\$3,655,121,320
54.	Sales tax adjustment rate. Divide line 52 by line 53 and multiply by \$100.	\$0.114/\$100
55.	2021 NNR tax rate, unadjusted for sales tax. Senter the rate from line 26 or 27, as applicable, on the <i>No-New-Revenue Tax Rate Worksheet</i> .	\$0.5851/\$100
56.	2021 NNR tax rate, adjusted for sales tax.	
	Taxing units that adopted the sales tax in November 2020 or in May 2021. Subtract line 54 from line 55. Skip to line 57 if you adopted the additional sales tax before November 2020.	\$0.5851/\$100
57.	2021 voter-approval tax rate, unadjusted for sales tax. 36 Enter the rate from line 49, line D49 (disaster) or line 50 (counties), as applicable, of the Voter-Approval Tax Rate Worksheet.	\$0.7282/\$100
58.	2021 voter-approval tax rate, adjusted for sales tax. Subtract line 54 from line 57.	\$0.6142/\$100

```
32 Tex. Tax Code § 26.041(d)
```

³³ Tex. Tax Code § 26.041(i)

³⁴ Tex. Tax Code § 26.041(d)

³⁵ Tex. Tax Code § 26.04(c)

³⁶ Tex. Tax Code § 26.04(c)

Voter-Approval Tax Rate Adjustment for Unused Increment Rate

The unused increment rate is the rate equal to the difference between the adopted tax rate and voter-approval tax rate before the unused increment rate for the prior three years. ³⁹ In a year where a taxing unit adopts a rate by applying any portion of the unused increment rate, the unused increment rate for that year would be zero.

The difference between the adopted tax rate and voter-approval tax rate is considered zero in the following scenarios:

- a tax year before 2020;⁴⁰
- a tax year in which the municipality is a defunding municipality, as defined by Tax Code Section 26.0501(a);⁴¹ or
- after Jan. 1, 2022, a tax year in which the comptroller determines that the county implemented a budget reduction or reallocation described by Local Government Code Section 120.002(a) without the required voter approval.⁴²

This section should only be completed by a taxing unit that does not meet the definition of a special taxing unit.⁴³

63.	2020 unused increment rate. Subtract the 2020 actual tax rate and the 2020 unused increment rate from the 2020 voter-approval tax rate. If the number is less than zero, enter zero.	\$0.022/\$100
	2019 unused increment rate. Subtract the 2019 actual tax rate and the 2019 unused increment rate from the 2019 voter-approval tax rate. If the number is less than zero, enter zero. If the year is prior to 2020, enter zero.	\$0/\$100
65.	2018 unused increment rate. Subtract the 2018 actual tax rate and the 2018 unused increment rate from the 2018 voter-approval tax rate. If the number is less than zero, enter zero. If the year is prior to 2020, enter zero.	\$0/\$100
66.	2021 unused increment rate. Add lines 63, 64, and 65.	\$0.022/\$100
67.	2021 voter-approval tax rate, adjusted for unused increment rate. Add line 66 to one of the following lines (as applicable): line 49, line D49 (disaster), line 50 (counties), line 58 (taxing units with the additional sales tax) or line 62 (taxing units with pollution control).	\$0.6362/\$100

```
39 Tex. Tax Code § 26.013(a)
```

⁴⁰ Tex. Tax Code § 26.013(c)

⁴¹ Tex. Tax Code § 26.0501(a) and (c)

⁴² Tex. Local Gov't Code § 120.007(d), effective Jan. 1, 2022

⁴³ Tex. Tax Code § 26.063(a)(1)

Total Tax Rate

Indicate the applicable total tax rates as calculated above.

No-New-Revenue tax rate. As applicable, enter the 2021 NNR tax rate from: line 26, line 27 (counties), or line 56 (adjusted for sales tax). Indicate the line number used: 56

\$0.5851/\$100

Voter-approval tax rate. As applicable, enter the 2021 voter-approval tax rate from: line 49, line D49 (disaster), line 50 (counties), line 58 (adjusted for sales tax), line 62 (adjusted for pollution control), line 67 (adjusted for unused increment), or line 80 (adjusted for emergency revenue). Indicate the line number used: 67

\$0.6362/\$100

De minimis rate. If applicable, enter the 2021 de minimis rate from line 72.

/\$100

Taxing Unit Representative Name and Signature

Enter the name of the person preparing the tax rate as authorized by the governing body of the taxing unit. By signing below, you certify that you are the designated officer or employee of the taxing unit and have accurately calculated accurately calculated the tax rates using values that are the same as the values shown in the taxing unit&aposs certified appraisal roll or certified estimate of taxable value, in accordance with requirements in Tax Code. ⁵⁰

Print Here

Tammy Blakeman

Printed Name of Taxing Unit Representative

Sign Here

Jammy Blakeman
Taxing Unit Representative

Date

August 6, 2021

50 Tex. Tax Code ?? 26.04(c-2) and (d-2)

2021 Notice of No-New-Revenue Tax Rate Worksheet for Calculation of Tax Increase/Decrease

Entity Name: CALHOUN COUNTY

	County General Fund
1.2020 taxable value, adjusted for actual and potential court-ordered adjustments.	-
Enter line 8 of the No-New-Revenue Tax Rate Worksheet.	\$3,577,441,349
2.2020 total tax rate.	
Enter line 4 of the No-New-Revenue Tax Rate Worksheet.	0.587200
3. Taxes refunded for years preceding tax year 2020.	
Enter line 16 of the No-New-Revenue Tax Rate Worksheet.	\$16,058
4.Last year's levy.	
Multiply Line 1 times Line 2 and divide by 100.	
To the result, add Line 3.	\$21,022,794
5.2021 total taxable value. Enter Line 21 of	
the No-New-Revenue Tax Rate Worksheet.	\$3,655,121,320
6.2021 no-new tax rate.	
Enter line 26 of the No-New-Revenue Tax Rate Worksheet or Line 56	
of the Additional Sales Tax Rate Worksheet.	0.585100
7.2021 taxes if a tax rate equal to the no-new-revenue tax rate is adopted.	
Multiply Line 5 times Line 6 and divide by 100.	\$21,386,115
8.Last year's total levy.	
Sum of line 4 for all funds.	\$21,022,794
9. 2021 total taxes if a tax rate equal to the no-new-revenue tax rate is adopted.	
Sum of line 7 for all funds.	\$21,386,115
10.Tax Increase (Decrease).	
Subtract Line 8 from Line 9.	\$363,321

Date: 08/06/2021

CALHOUN COUNTYTax Rate Recap for 2021 Tax Rates

Description of Rate	Tax Rate Per \$100	Tax Levy This is calculated using the Total Adjusted Taxable Value (line 21) of the No-New-Revenue Tax Rate Worksheet	Additional Tax Levy Compared to last year's tax levy of 20,920,293	Additional Tax Levy Compared to no-new- revenue tax rate levy of 21,386,115
Last Year's Tax Rate	0.587200	\$21,462,872	\$542,579	\$76,758
No-New-Revenue Tax Rate	0.585100	\$21,386,115	\$465,822	\$0
Notice & Hearing Limit	0.585100	\$21,386,115	\$465,822	\$0.
Voter-Approval Tax Rate	0.636200	\$23,253,882	\$2,333,589	\$1,867,767
Proposed Tax Rate	0.000000	\$0	\$-20,920,293	\$-21,386,115

No-New-Revenue Tax Rate Increase to General Fund in Cents per \$100

	x Rate increase to Gen			
0.00	0.585100	21,386,115	465,822	0
0.50	0.590100	21,568,871	648,578	182,756
1.00	0.595100	21,751,627	831,334	365,512
1.50	0.600100	21,934,383	1,014,090	548,268
2.00	0.605100	22,117,139	1,196,846	731,024
2.50	0.610100	22,299,895	1,379,602	913,780
3.00	0.615100	22,482,651	L,562,358	1,096,536
3.50	0.620100	22,665,407	1,745,114	1,279,292
4.00	0.625100	22,848,163	1,927,870	1,462,049
4.50	0.630100	23,030,919	2,110,626	1,644,805
5.00	0.635100	23,213,676	2,293,382	1,827,561
5.50	0.640100	23,396,432	2,476,139	2,010,317
6.00	0.645100	23,579,188	2,658,895	2,193,073
6.50	0.650100	23,761,944	2,841,651	2,375,829
7.00	0.655100	23,944,700	3,024,407	2,558,585
7.50	0.660100	24,127,456	3,207,163	2,741,341
8.00	0.665100	24,310,212	3,389,919	2,924,097
8.50	0.670100	24,492,968	3,572,675	3,106,853
9.00	0.675100	24,675,724	3,755,431	3,289,609
9.50	0.680100	24,858,480	3,938,187	3,472,365
10.00	0.685100	25,041,236	4,120,943	3,655,121
10.50	0.690100	25,223,992	4,303,699	3,837,877
11.00	0.695100	25,406,748	4,486,455	4,020,633
11.50	0.700100	25,589,504	4,669,211	4,203,390
12.00	0.705100	25,772,260	4,851,967	4,386,146
12.50	0.710100	25,955,016	5,034,723	4,568,902
13.00	0.715100	26,137,773	5,217,480	4,751,658
13.50	0.720100	26,320,529	5,400,236	4,934,414
14.00	0.725100	26,503,285	5,582,992	5,117,170
14.50	0.730100	26,686,041	5,765,748	5,299,926

Tax Levy:

This is calculated by taking the adjusted taxable value (line 21 of No-New-Revenue Tax Rate Worksheet), multiplying by the appropriate rate, such as the No-New-Revenue Tax Rate and dividing by 100.

For School Districts: This is calculated by taking the adjusted taxable value (line 34 of the Voter-Approval Tax Rate Worksheet), multiplying by the appropriate rate, dividing by 100 and then adding this year's frozen tax levy on homesteads of the elderly.

Last Year:

Additional Levy This is calculated by taking Last Year's taxable value (line 3 of No-New-Revenue Tax Rate Worksheet), multiplying by Last Year's tax rate (line 4 of No-New-Revenue Tax Rate Worksheet) and dividing by 100.

> For School Districts: This is calculated by taking Last Year's taxable value, subtracting Last Year's taxable value for the elderly, multiplying by Last Year's tax rate, dividing by 100 and adding Last Year's tax ceiling.

Additional Levy This is calculated by taking the current adjusted taxable value, multiplying by the No-New-This Year: Revenue Tax Rate and dividing by 100

> For School Districts: This is calculated by taking the adjusted taxable value (line 34 of the Voter-Approval Tax Rate Worksheet), multiplying by the No-New-Revenue Tax Rate, dividing by 100 and adding This Year's tax ceiling.

COUNTIES ONLY:

All figures in this worksheet include ALL County Funds. Tax Levy amounts are the sum of each Fund's Taxable Value X each Fund's Tax Rate.

Notice About 2021 Tax Rates

Property Tax Rates in CALHOUN COUNTY. This notice concerns the 2021 property tax rates for CALHOUN COUNTY. This notice provides information about two tax rates used in adopting the current tax year's tax rate. The no-new-revenue tax rate would Impose the same amount of taxes as last year if you compare properties taxed in both years. In most cases, the voter-approval tax rate is the highest tax rate a taxing unit can adopt without holding an election. In each case, these rates are calculated by dividing the total amount of taxes by the current taxable value with adjustments as required by state law. The rates are given per \$100 of property value.

This year's no-new-revenue tax rate:

\$0.585100/\$100

This year's voter-approval tax rate:

\$0.6362/\$100

To see the full calculations, please visit https://calhoun.truthintaxation.com for a copy of the Tax Rate Calculation Worksheet.

Unencumbered Fund Balances: County General Fund

The following estimated balances will be left in the taxing unit's accounts at the end of the fiscal year. These balances are not encumbered by corresponding debt obligation.

Type of Fund
GENERAL FUND
Debt Service Fund

Balance \$21,000,000 \$52,000

Current Year Debt Service: County General Fund

The following amounts are for long-term debts that are secured by property taxes. These amounts will be paid from upcoming property tax revenues (or additional sales tax revenues, if applicable).

Description of Debt	Principal or Contract Payment to be Paid from Property Taxes	Interest to be Paid from Property Taxes	Other Amounts to be Paid	Total Payment	
General Obligation Refunding Bonds-Series 2010	\$460,000	\$57,200	\$1,000	\$518,200	
General Obligation Refunding Bonds-Series 2012	\$650,000	\$22,650	\$1,000	\$673,650	
Total required for 2021 debt service				\$1,191,850	
- Amount (if any) paid from funds listed in unencumbered funds					
- Amount (if any) paid from other resources					
- Excess collections last year					
= Total to be paid from taxes in 2021					
+ Amount added in anticipation that the taxing unit will collect only 96.860000% of its taxes in 2021					
= Total Debt Levy				\$1,176,801	

Voter-Approval Tax Rate Adjustments

State Criminal Justice Mandate

The CALHOUN COUNTY County Auditor certifies that CALHOUN COUNTY County has spent \$174,642 (minus any amount received from state revenue for such costs) in the previous 12 months for the maintenance and operations cost of keeping inmates sentenced to the Texas Department of Criminal Justice. CALHOUN COUNTY County Sheriff has provided CALHOUN COUNTY information on these costs, minus the state revenues received for reimbursement of such costs. This increased the voter-approval tax rate by \$0.0026/\$100.

Indigent Defense Compensation Expenditures

The CALHOUN COUNTY spent \$203,560 from July 1, 2020 to June 30, 2021 to provide appointed counsel for indigent individuals, less the amount of state grants received by the county. In the preceding year, the county spent \$155,127 for indigent defense compensation expenditures. The amount of increase above last year's indigent defense expenditures is \$48,433. This increased the voter-approval rate by \$0.0002/\$100 to recoup the increased expenditures.

This notice contains a summary of the no-new-revenue and voter-approval calculations as certified by

Name of person preparing this notice: Tammy Blakeman

Position: Chief Deputy

Date prepared: August 6, 2021